





Table of Contents

1.	Intr	oduction	4
2.	Hig	hway Safety Planning Process and Problem Identification	7
	2.1.	Funding Strategy	7
	2.2.	Grant Process	7
	2.3.	Process Participants	10
	2.4.	Data Analysis	11
3.	Pe	formance Report	15
	3.1.	Performance Measure C-1: Fatalities	16
	3.2.	Performance Measure C-2: Serious Injuries	17
	3.3.	Performance Measure C-3: Fatality Rate/100 million VMT	18
	3.4. All Po	Performance Measure C-4: Unrestrained Passenger Vehicle Occupant Fatalitions	
	3.5. Moto	Performance Measure C-5: Number of Fatalities in Crashes Involving a Driver rcycle Operator with a BAC of 0.08% and Above	
	3.6.	Performance Measure C-6: Speeding-Related Fatalities	20
	3.7.	Performance Measure C-7: Number of Motorcyclist Fatalities	20
	3.8.	Performance Measure C-8: Number of Unhelmeted Motorcyclist Fatalities	21
	3.9. Fatal	Performance Measure C-9: Number of Drivers Age 20 or Younger Involved Crashes	
	3.10.	Performance Measure C-10: Pedestrian Fatalities	22
	3.11.	Performance Measure C-11: Bicyclists Fatalities	22
	3.12.	Performance Measure B-1: Observed Seat Belt Usage	23
	3.13.	Performance Measure A-1: Child Passenger Safety	23
		Performance Measure A-2: Number of Traffic Fatalities Reported as Distract	
		Traffic Records Performance Measure 1: Number and Percent of Citations the Valid Race and/or Ethnicity Information	
		Traffic Records Performance Measure 2: Number of and Percent of Crashes the Valid Yes/No Response for Secondary Collision or Not	
4.	HS	P Problem Identification	26
5.	Pe	formance Plan	28
	5.1.	Performance Measure C-1: Fatalities	33
	5.2.	Performance Measure C-2: Serious Injuries	33
	5.3.	Performance Measure C-3: Fatality Rate Per 100 Million VMT	34
6.	HS	P Program Areas and Countermeasure Strategies	35



	6.1.	Occupant Protection (Adult and Child Passenger Safety [CPS])	35
	6.2.	Impaired Driving Prevention (Drug or Alcohol)	43
	6.3.	Speeding Prevention	50
	6.4.	Motorcycle Safety	54
	6.5.	Young Drivers	60
	6.6.	Non-Motorized/Vulnerable Road Users	66
	6.7.	Distracted Driving	76
	6.8.	Communications and Outreach (Media)	82
	6.9.	Traffic Records	85
	6.10.	Evidence-Based Traffic Safety Enforcement Program	88
	6.11.	Program Management and HSP/PPE Planning (P&A)	90
7.	Leg	gislative Initiatives	91
8.	Pul	olic Participation and Engagement Planning (1300.11(2)(i)	92
	8.1.	Triennial HSP Engagement Outcomes 1300.11(2)(ii)	93
	8.2.	Triennial HSP Ongoing Engagement Planning 1300.11(2)(iii)	97
9.	Acr	onyms	100
1(). R	esources	101
	10.1.	Websites	101
	10.2.	Documents	101

Attachments

- A Letter of Interest Form and Invitation Letter
- B List of Recipients of Invitation Letter
- C Traffic Records Performance Measure Supporting Information
- D Racial Equity in Traffic Fatalities in Nevada Fact Sheet
- E CEDO Coordinator Job Description
- F 2022 Nevada Traffic Safety Summit Agenda and List of Attendees



1. Introduction

With the goal of eliminating traffic-related fatalities and serious injuries from Nevada's roadways, Nevada's 2024-2026 Highway Safety Plan (HSP) involves ongoing collaboration with public and private stakeholders from across the state. Working with state, local, tribal, and federal partners interested in preventing traffic crashes through strategic use of the 6 Es of Safety: Equity, Engineering, Enforcement, Education, Emergency Response and Everyone, Nevada's HSP identifies proven countermeasures to move Nevada toward **Zero Fatalities**, its stated goal for the last decade. Nevada is committed to reaching all communities, all Nevadans, and all roadway users with transportation safety programs, messaging, and outreach. Toward this end, the Office of Traffic Safety (OTS) has added the following equity supporting statement to each grant partnership agreement:

The Nevada Office of Traffic Safety has established a goal of reaching Zero Fatalities on our roads as both an objective for the organization and as a framework for all grant activities. As such, OTS commits to understanding the historic and current barriers to traffic safety as it relates to equity: the idea that, regardless of one's age, race, gender, ability, income, background, or other personal characteristics, all people can be represented in traffic safety initiatives so that achieving Zero Fatalities is possible.

Through this policy position, OTS encourages all partners and stakeholders to promote safe, fair, and equitable practices with all community members, regardless of race, ethnicity, color, religion, sex, sexual orientation, gender identity, national origin, or other personal demographics.

Additionally, Nevada OTS has implemented new approaches to working within communities across Nevada, evaluating existing programs, and to receiving feedback on a regular basis from partners, stakeholders, and community members.

Reflecting the message that zero fatalities are acceptable, the 2024-2026 HSP focuses on strategies that foster the necessary behavior changes to meet this critical goal.

The federally required HSP is based on in-depth crash data trends and analyses that identify priorities for funding and drive strategic behavioral interventions in Nevada. Data findings from these assessments guide performance measure and program development, which help the Nevada Department of Public Safety (DPS), OTS, in concert with stakeholders across the state, prioritize and direct resources to efforts and partners most likely to improve safety on Nevada roadways.

Planning and implementation of OTS's behavioral safety programming is aligned with efforts by Nevada's other principal safety partners, including the Nevada Department of Transportation (NDOT). Through NDOT's Highway Safety Improvement Program (HSIP), engineering improvements enhance Nevada's roadway infrastructure to reduce crashes, fatalities, and injuries. Together, both state agencies actively participate in the new Nevada Advisory Committee on Traffic Safety (NVACTS). The committee comprises traffic safety executives from agencies involved in road safety across the state, including both OTS and NDOT leaders, working to develop a systemic approach to eliminating traffic fatalities and serious injuries.



OTS's HSP planning efforts also reflect key priorities of the 2021-2025 Nevada Strategic Highway Safety Plan (SHSP), the comprehensive statewide plan that provides a coordinated framework for reducing fatalities and serious injuries on Nevada's roadways. With leadership from NDOT and DPS, the SHSP establishes statewide goals and strategies for critical emphasis areas (CEAs) developed in consultation with federal, state, local, and private-sector stakeholders. Visit zerofatalitiesnv.com for more information and history of the Nevada SHSP and HSP implementation. The 2024-2026 HSP supports the nine CEAs identified in the 2021-2025 SHSP that offer the greatest potential for improving safety on Nevada roadways. The nine CEAs are shown in **Figure 1**.

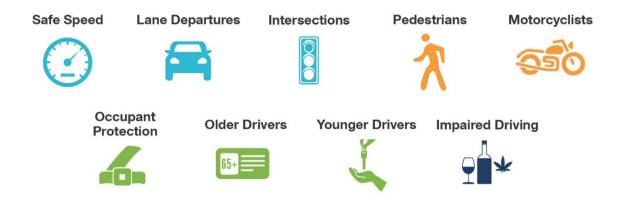


Figure 1: 2021-2025 Nevada SHSP CEAs

The 2024-2026 HSP and NDOT's HSIP share coordinated safety targets for three core safety performance measures: the number of motor vehicle fatalities, the number of motor vehicle serious injuries, and the rate of motor vehicle fatalities per annual vehicle miles traveled (VMT) on Nevada roadways. These shared target measures reinforce the commitment and focus required to reach the goal of Zero Fatalities on Nevada's public roads. **Figure 2** and **Figure 3** show historical crash data from 2008 to 2022.



Figure 2: Nevada Fatality Historical Trends



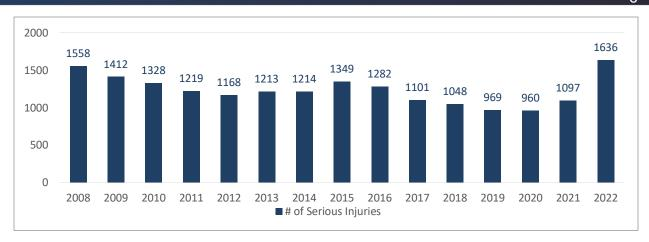


Figure 3: Nevada Serious Injuries Historical Trends



2. Highway Safety Planning Process and Problem Identification

Development of the Nevada HSP is interactive and reflective of data, partner feedback and community activities. OTS begins its traffic safety project proposal period in January each year and provides resources and information to grant applicants about the priorities to be addressed and the countermeasures OTS envisions. Potential grantees are invited to review crash data for an issue and/or geographic area and propose specific strategies and actions to counteract these risky behaviors. The HSP provides partners with key information about each safety focus area, providing current data and examples of past efforts that have received funding to address these issues. Grant projects and programs are supported by both state and federal funds awarded to OTS to address safety issues identified in the unified Nevada SHSP, moving the state closer to the goal of Zero Fatalities. OTS actively monitors traffic safety trends and emerging issues and will respond with changes to the HSP as needed. Requests for new projects or amendments to the HSP are submitted to National Highway Traffic Safety Administration (NHTSA) for approval.



The Goal-Setting Process

The annual highway safety planning process is circular and continuous. At any one point in time, OTS may be working on previous, current, and upcoming fiscal year plans. Due to a variety of often unpredictable factors at both the federal and state level, the planning process may be interrupted by unforeseen events and mandates. **Figure 4** below visually captures the steps involved in the planning process.

Analyze Data Rates, Trends, and Priorities Define and Articulate the Problem

Develop
Performance
Goals and
Select
Countermeasures

Identify,
Prioritize, and
Select
Programs
and Projects

Provide Monitoring and Technical Assistance

Evaluate
Results
and Adjust
Problem
Statements

Figure 4: Goal-Setting Process

2.1. Funding Strategy

OTS annually awards federal funds to state, local, and non-profit organizations to actively partner in addressing priority traffic safety concerns.

Funds awarded are strictly for use in reducing motor vehicle fatalities and serious injuries through the implementation of programs or strategies addressing driver behavior in priority program areas.

2.2. Grant Process

Formal project selection begins with organizations submitting either a Letter of Interest (LOI) or grant proposal to OTS. The OTS also engages in ongoing dialogue with partners and potential partners to discuss safety initiatives and project ideas. The LOI process is



intended to solicit new traffic safety partners and provide potential grant recipients with a simplified mechanism to propose new programs. The invitation to submit an LOI includes requests for projects focused on Nevada's most recent data. The invitation to submit and the LOI form are included in **Attachment A**. The contact list for sending invitations is included as **Attachment B**.

Project selection criteria included the following:

- Is the project and supporting data relevant to the applicant's jurisdiction or area of influence?
- Is the problem adequately identified?
- Is the problem identification supported by accurate and relevant local data?
- Is there evidence that this type of project saves lives and reduces severe crashes?
- Are the goals and objectives realistic and achievable?
- Is this project cost-effective?
- Is the evaluation plan sound (i.e., is the performance/progress measurable)?
- Is there a realistic plan for self-sustainability (if applicable)?
- Does the project use proven countermeasures?

2.2.1. Selection Criteria

Project selection involves constant analysis and evaluation of best practices, program area gaps, assessment of available funds and project/program return on investment. OTS funds projects and programs managed within the agency by staff, such as Zero Teen Fatalities and Drug Recognition Expert/Advanced Roadside Impaired Driving Enforcement (DRE/ARIDE) training, as well as programs managed by subrecipients. OTS engages its partners year-round through task force and stakeholder meetings, trainings and presentations, the Nevada Traffic Safety Summit, surveys, and outreach events. Information regarding funding opportunities is provided via the OTS website, eGrants online grant system, announcements through statewide task forces, newsletters, and email distributions.

Formal project solicitation begins with an invitation to government agencies, non-profit organizations, and community partners to submit a Letter of Interest (LOI). The invitation to submit an LOI cover page includes a high-level description of priority issues and links to project development resources such as "Countermeasures That Work" and NHTSA data. LOIs are reviewed by OTS program managers and leadership to determine congruence with priority program areas and/or support strategies found in Nevada's SHSP.

After review, grant proposal applications are accepted via the online grant administration system eGrants and enter into an evaluation process that includes review, discussion and scoring of proposals. The final project selections are based on the following criteria:

Analysis of Nevada highway safety information system data



- Effectiveness or ability to improve the identified problem
- OTS program assessments and management reviews conducted by NHTSA
- Support of priorities and strategies within Nevada's SHSP
- Past project or program performance
- Partner efforts and/or review may be provided by:
 - Department of Health and Human Services
 - Statewide Community Coalitions
 - Traffic Records Coordinating Committee (TRCC)
 - Impaired Driving Subcommittee
 - Statewide law enforcement agencies
 - University of Nevada, Reno School of Medicine, Center for Traffic Safety Research
 - University of Nevada, Las Vegas Transportation Research Center (TRC), Vulnerable Road Users Project
 - NVACTS and SHSP work groups

OTS also develops statewide projects in cooperation with other state, local, and non-profit agencies that partner on the SHSP. Local strategies and projects are developed by working with agencies that express an interest in implementing an evidence-based traffic safety project in their community or jurisdiction in the annual OTS LOI grant applications.

2.2.2. Monitoring and Technical Assistance

To ensure safety efforts are undertaken in a timely fashion and in accordance with project agreements or grant contracts, all projects awarded to state, local, and non-profit agencies are monitored by OTS. Risk assessments are conducted on each project recommended for award prior to notification of approval and are assigned a risk level. A monitoring plan is developed that takes this risk level into account. Monitoring is accomplished by observing work in progress, examining products and deliverables, reviewing activity reports, facilitating desk correspondence, and conducting on-site visits. OTS performs a desk audit of each claim and monthly progress report prior to acceptance or payment. OTS utilizes a mix of on-site and virtual monitoring of awarded projects.

In addition, OTS program managers are available to provide technical assistance to grantee project directors on an as-needed basis. Assistance may include providing and analyzing data, helping with fiscal management, providing report feedback, or giving tips for effective project management.

2.2.3. Final Reports

At the close of each fiscal year, grant subrecipients must submit a final report detailing the project's successes and challenges during the grant period. This information is compiled in the OTS Annual Report and used to evaluate progress toward OTS goals. It



also aids in the assessment of future projects and documents OTS's efforts to reduce fatalities and serious injuries.

2.3. Process Participants

A broad range of agencies and organization partners participated in both the SHSP and HSP planning and the implementation process through the leadership of NVACTS. NVACTS includes participation from the following agencies:

- Nevada Department of Transportation
- Nevada Department of Public Safety
- Nevada Department of Motor Vehicles
- Nevada Department of Health and Human Services
- Nevada Department of Education
- Nevada Higher Education
- State Assembly, Representative of the Growth and Infrastructure Committee
- State Senate, Representative of the Growth and Infrastructure Committee
- Regional Transportation Commission of Southern Nevada
- Regional Transportation Commission of Washoe County
- Nevada Association of Counties
- Nevada Sheriffs' and Chiefs' Association
- Administrative Office of the Courts
- Nevada League of Cities
- Inter-Tribal Council of Nevada
- Tahoe Regional Planning Agency
- Carson Area Metropolitan Planning Organization (CAMPO)

The 2021-2025 SHSP utilizes four Key Area Task Forces and the TRCC task force that meet quarterly to develop, implement, and evaluate action steps toward eliminating fatal and serious injury crashes, as follows: Safer Roads Key Area (CEAs: Safe Speed, Intersections, Lane Departures), Vulnerable Road Users Key Area (CEAs: Pedestrians, Motorcyclists), Safer Drivers and Passengers (CEAs: Occupant Protection, Older Drivers, Young Drivers) and Impaired Driving Key Area.

OTS actively seeks new partnerships with businesses, government agencies, associations, special interest groups, policy makers, media, and community organizations. Our outreach also extends to bringing new participants into our statewide Task Forces.



2.4. Data Analysis

The priorities and programs of Nevada's 2024-2026 HSP are driven by data. The process of data analysis and problem identification involves a careful review of state crash data to identify Nevada's most pressing traffic safety issues. This review of crash data helps to determine primary focus areas, inform resource allocation, and serves as an effectiveness measure of prior safety efforts. Nevada uses a collaborative process with relevant partners from the 6 Es of traffic safety (Equity, Engineering, Education, Enforcement, Emergency Medical Response, and Everyone) and advocates to implement data-driven identification of issues, strategies, and action steps and relies heavily on the implementation of proven countermeasures and best practices.

2.4.1. Data Sources and Processes

The crash data most often used in this analysis involves fatalities and serious injuries. The crash data is collected by law enforcement officers at the scene of traffic crashes. Nevada law enforcement agencies utilize a centralized citation and crash reporting system, Enforcement Mobile (formerly Brazos), which provides timely and consistent traffic data to OTS and other partners. In recent years, the integration of crash data with trauma center data has been funded to enable further analysis of the impacts of fatalities and serious injuries to society, such as medical costs, reduction of productivity, and other harms associated with these crashes.

Information related to crash incidents, vehicles, drivers, and passengers from the crash report is captured and maintained in Enforcement Mobile. This database contains all related traffic information, including date, time, location, severity, manner of collision, contributing factors, weather, traffic controls, and design features of the road.

Vehicle information typically includes year, make, model, and registration of the vehicles involved. Driver and passenger information typically includes age, gender, license status, and injury data. Injury Surveillance Systems (ISS) typically provide data on emergency medical services (EMS) (pre-hospital), emergency department (ED), hospital admission/discharge, trauma registry, and long-term rehabilitation. Roadway information includes roadway location and classification (e.g., interstates, arterials, collectors, etc.), as well as a description of the physical characteristics and uses of the roadway. Citation data currently can be used to detect recidivism for serious traffic offenses earlier in the process (i.e., prior to conviction) and to track the behavior of law enforcement agencies and the courts with respect to dismissals and plea bargains. This data is available through direct access to query the Enforcement Mobile system. Citation, injury, and roadway information are available and manually correlated to crash data for analysis. Vehicle and passenger data are only available as part of the crash report.

Figure 5 depicts the crash data collected for the driver/passenger/road user, the crash, the vehicles involved, and the roadway on which the crash occurred. Each element is used to guide Nevada safety stakeholders in making key decisions about safety priorities and resource expenditures.



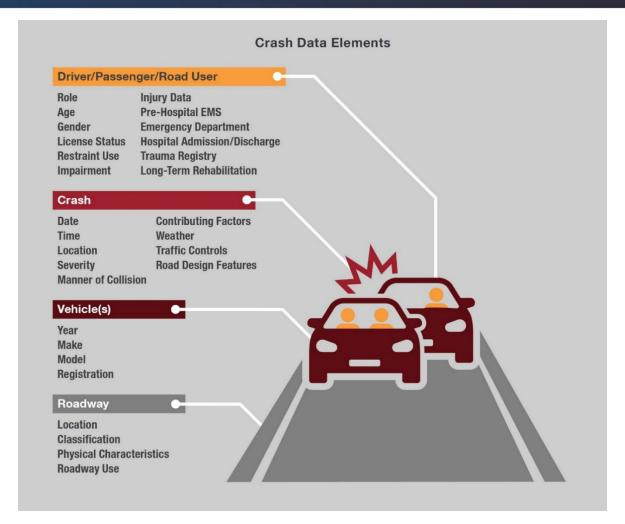


Figure 5: Crash Data Elements

2.4.2. Coordination with SHSP

OTS coordinates closely with NDOT and is an active participant in the integrated SHSP and HSP process. The 2021-2025 SHSP was approved by the Federal Highway Administration (FHWA) in February 2021. The update process for the five-year SHSP included a thorough review of Nevada's crash data, designation of Key Area and CEA Task Forces, and development of strategies and action steps. Nevada Traffic Safety Crash Facts was updated and published by OTS in January 2023 to provide SHSP Task Forces with data specific to their CEA and provide data to inform implementation of traffic safety countermeasures and development of local projects.

2.4.3. Traffic Records Coordinating Committee

In early 2010, the Nevada Executive Committee on Traffic Safety (NECTS), now known as the Nevada Advisory Committee on Traffic Safety (NVACTS), approved the formation of the SHSP Data Team, which was charged with developing a unified SHSP data message. Activities included recommending crash statistic definitions that are acceptable to all major data generators and users; initiation of data integration between the 4 Es (now 6 Es) of traffic safety; and obtaining annual data reports from OTS and NDOT for updating the CEA tracking tools and SHSP fact sheets.



In 2016, the TRCC and its required functions were fully integrated into the SHSP, with direct report to NVACTS (formerly NECTS), who has overall authority to consider and approve projects that improve traffic crash data and data systems in Nevada.

The Nevada OTS HSP is guided by the same state and local crash data as the statewide SHSP to ensure that the recommended improvement strategies and grant- funded projects are directly linked to the factors contributing to the high frequency of fatal and life-changing injury crashes. The ability to access reliable, timely, and accurate data helps increase the overall effectiveness of the plan and increases the probability of directing resources to strategies that will prevent the most crashes and assist in identifying locations with the greatest need.

Nevada collected data from a variety of sources to build this plan, including:

- Administrative Office of the Courts
- Community Attitude Awareness Survey
- Emergency Medical Systems and Public Health Organizations
- Fatality Analysis Reporting System (FARS)
- Enforcement Mobile (formerly Brazos) Citation and Crash Reporting System
- Nevada Department of Motor Vehicles (DMV)
- Nevada Traffic Safety Crash Facts
- NHTSA and National Center for Statistics and Analysis (NCSA) Traffic Safety Fact Sheets
- Seat Belt Observation Survey Reports
- State Demographer Reports
- U.S. Census Bureau
- USDOT Justice40 Initiative Equitable Transportation Community Explorer
- University of Nevada, Las Vegas Transportation Research Center
- University of Nevada, Las Vegas Kirk Kerkorian School of Medicine Traffic Research and Education Newsletter (TREND)

Nevada's traffic safety community is committed to exploring all avenues available to reduce fatalities and serious injuries on our roadways. Additional resources utilized in the data analysis process include the following:

- Data reflecting the increase/reduction for each CEA based on the interim goals of the SHSP
- Current CEA strategies and action steps



- Recommended strategies from the local agencies and organizations such as regional transportation commissions (RTCs), public transit, schools and universities, courts, etc.
- Serious injury data from the state's four trauma centers, including both cost and severity of injury
- Consideration of other strategies and countermeasures



3. Performance Report

For FY 2023, performance measure targets were set using a straight-line reduction from the preliminary 2021 data to a goal of zero by 2050 and determining the target five-year average. Progress towards meeting State performance targets from the previous fiscal year's HSP (FY 2023) is shown in the table below.

			2023 HSI	P	
Performance Measure:	Target Period	Target Year(s)	Target Value FY23 HSP	Data Source/ FY23 Progress Results	On Track to Meet FY23 Target YES/NO/In Progress (Must be Accompanied by Narrative)
C-1) Total Traffic Fatalities	5 years	2019-2023	347.8	2018-2021 FARS, 2022 STATE 353.4	No
C-2) Serious Injuries in Traffic Crashes	5 years	2019-2023	1,021.3	2017-2021 FARS 1,142.0	No
C-3) Fatality Rate/100 Million VMT	5 years	2019-2023	1.279	2017-2021 FARS, 1.310	No
C-4) Unrestrained Passenger Vehicle Occupant Fatalities, All Seat Positions	5 years	2023	68.5	2018-2021 FARS, 2022 STATE 73.2	No
C-5) Alcohol-Impaired Driving Fatalities	5 years	2023	73.2	2018-2021 FARS, 2022 STATE 82.4	No
C-6) Speeding-Related Fatalities	5 years	2023	105.3	2018-2021 FARS, 2022 STATE 98.2	Yes
C-7) Motorcyclist Fatalities	5 years	2023	69.1	2018-2021 FARS, 2022 STATE 69.2	Yes
C-8) Unhelmeted Motorcyclist Fatalities	5 years	2023	3.3	2018-2021 FARS, 2022 STATE 5.0	No
C-9) Drivers Age 20 or Younger Involved in Fatal Crashes	5 years	2019-2023	31.6	2018-2021	Yes



C-10) Pedestrian Fatalities	5 years	2019-2023	78.6	FARS, 2022 STATE 30.2 2018-2021 FARS, 2022 STATE	Yes
C-11) Bicyclist Fatalities	5 years	2019-2023	7.9	78.0 2018-2021 FARS, 2022 STATE 9.4	No
B-1) Observed Seat Belt Use for Passenger Vehicles, Front Seat Outboard Occupants	5 years	2023	93.63	State Survey 2018-2022 93.31	Yes
A-1) Number of traffic fatalities of children Age 0-4	5 Years	2019-2023	0.8	2018-2021 FARS, 2022 STATE 2.0	No
A-2) Number of traffic fatalities reported as distracted driving	5 Years	2019-2023	7.7	2018-2021 FARS, 2022 STATE 7.4	Yes
PM-1) Number and percent of citations that include valid race and/or ethnicity information.	Annual	2023	Race: 79.8% Ethnicity: 9.7%	Enforcement Mobile (3/23) Race: 99.0% Ethnicity: 99.0%	Yes
PM-2) Number of and percent of crashes that have a valid yes/no response for secondary collision or not.	Annual	2023	100%	Enforcement Mobile (3/23) 100%	Yes

Table 1: Progress Towards Performance Measure Targets

3.1. Performance Measure C-1: Fatalities

On Track? - No

Nevada is not on track to reach the 2023 performance target for fatalities from the FY 2023 HSP (target: 347.8) for the years 2018 to 2022. As shown in **Figure 6**, Nevada's preliminary five-year average of 353.4 fatalities for 2018-2022 is on not on track to be below the 2023 target. Nevada's target setting methodology has been based on an aspirational goal of achieving zero fatalities by 2050 and using a projected trendline to meet that goal. This methodology seeks the best outcomes for roadway users but has not produced targets that are attainable, particularly within the current pandemic/post-pandemic surge in risky driving. Future performance targets for all programs have been set using historical crash reduction data to align our efforts with meaningful outcomes.





Figure 6: Nevada Traffic Fatalities and Five-Year Average (2013-2022)

3.2. Performance Measure C-2: Serious Injuries

On Track?: No

Nevada is not on track to meet the FY 2023 performance target for serious injuries (1,021.3). As shown in **Figure 7**, Nevada's most recent preliminary five-year average of serious injuries for 2018-2022 of 1142.0 serious injuries is not on track to meet the FY 2023 target. Nevada's target setting methodology has been based on an aspirational goal of achieving zero fatalities by 2050 and using a projected trendline to meet that goal. This methodology seeks the best outcomes for roadway users but has not produced targets that are attainable, particularly within the current pandemic/post-pandemic surge in risky driving. Future performance targets for all programs have been set using historical crash reduction data to align our efforts with meaningful outcomes.

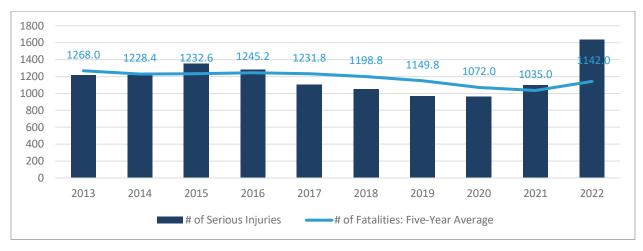


Figure 7: Nevada Serious Injuries and Five-Year Average (2012-2021)



3.3. Performance Measure C-3: Fatality Rate/100 million VMT

On Track?: No

Nevada is not on track to meet our 2023 performance target for fatality rate (1.279). At this time, preliminary 2022 VMT data is unavailable and the 2021 VMT was also used for our 2022 estimated rate. As shown in **Figure 8**, Nevada's most recent preliminary five-year average of fatalities per 100 million VMT of 1.31 is not on track to meet the FY 2023 target. Nevada's target setting methodology has been based on an aspirational goal of achieving zero fatalities by 2050 and using a projected trendline to meet that goal. This methodology seeks the best outcomes for roadway users but has not produced targets that are attainable, particularly within the current pandemic/post-pandemic surge in risky driving. Future performance targets for all programs have been set using historical crash reduction data to align our efforts with meaningful outcomes.

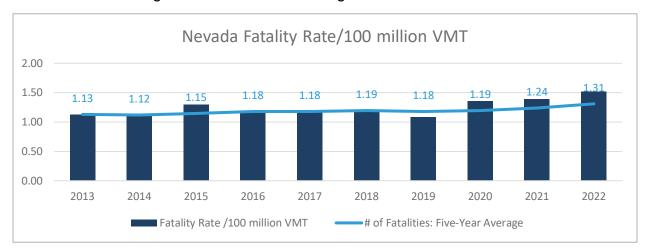


Figure 8: Fatality Rate Per 100 Million VMT and Five-Year Average (2012-2021)

3.4. Performance Measure C-4: Unrestrained Passenger Vehicle Occupant Fatalities, All Positions

On Track?: No

Nevada is not on track to meet our 2023 performance target for unrestrained passenger vehicle occupant fatalities (68.5). As shown in **Figure 9**, Nevada's preliminary five-year average of unrestrained fatalities of 73.2 is above the target. Nevada's target setting methodology has been based on an aspirational goal of achieving zero fatalities by 2050 and using a projected trendline to meet that goal. This methodology seeks the best outcomes for roadway users but has not produced targets that are attainable, particularly within the current pandemic/post-pandemic surge in risky driving. Future performance targets for all programs have been set using historical crash reduction data to align our efforts with meaningful outcomes.





Figure 9: Unrestrained Passenger Fatalities and Five-Year Average (2013-2022)

3.5. Performance Measure C-5: Number of Fatalities in Crashes Involving a Driver or Motorcycle Operator with a BAC of 0.08% and Above

On Track?: No

Nevada is not on track to reach the 2023 performance target for alcohol related crashes from the FY 2023 HSP (target: 73.2). As shown in **Figure 10**, Nevada's preliminary five-year average of alcohol related crashes of 77.2 for 2018-2022 is not on track to be below the 2023 target. Nevada's target setting methodology has been based on an aspirational goal of achieving zero fatalities by 2050 and using a projected trendline to meet that goal. This methodology seeks the best outcomes for roadway users but has not produced targets that are attainable, particularly within the current pandemic/post-pandemic surge in risky driving. Future performance targets for all programs have been set using historical crash reduction data to align our efforts with meaningful outcomes.

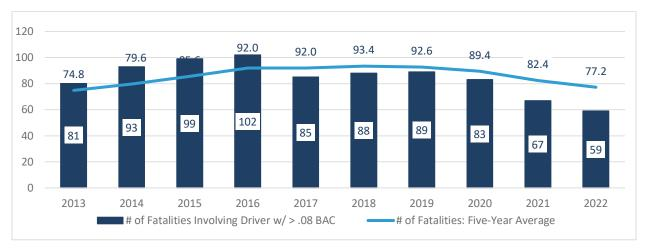


Figure 10: Fatalities Involving Alcohol Impaired Driver and Five-Year Average (2013-2022)



3.6. Performance Measure C-6: Speeding-Related Fatalities

On Track?: Yes

Nevada is on track to meet our 2023 performance target for speeding-related fatalities from the previous fiscal year's HSP (105.3). As shown in **Figure 11**, Nevada's preliminary fatality number for 2022 of 95 and the five-year average of 98.2 speeding-related fatalities are below the FY23 target.

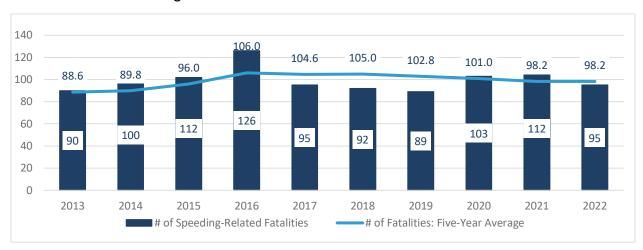


Figure 11: Nevada Speeding-Related Fatalities and Five-Year Average (2013-2022)

3.7. Performance Measure C-7: Number of Motorcyclist Fatalities

On Track?: Yes

Nevada is on track to meet our 2023 performance target for motorcyclist fatalities from the previous fiscal year's HSP (69.1). As shown in the **Figure 12**, Nevada's preliminary five-year average for 2022 of 69.2 is close to the target.

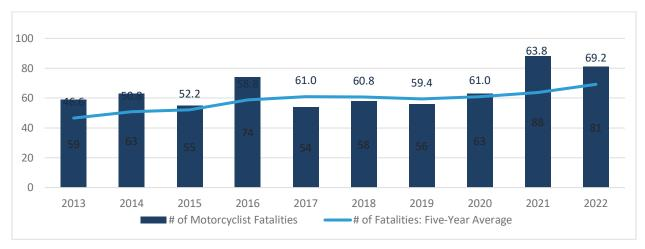


Figure 12: Nevada Motorcyclist Fatalities and Five-Year Average (2013-2022)



3.8. Performance Measure C-8: Number of Unhelmeted Motorcyclist Fatalities

On Track?: No

Nevada is not on track to reach the 2023 performance target for fatalities from the FY 2023 HSP (3.3). As shown in **Figure 13**, Nevada's preliminary five-year average of 4.2 unhelmeted motorcyclist fatalities for 2018-2022 is on not on track to be below the 2023 target. Nevada's target setting methodology has been based on an aspirational goal of achieving zero fatalities by 2050 and using a projected trendline to meet that goal. This methodology seeks the best outcomes for roadway users but has not produced targets that are attainable, particularly within the current pandemic/post-pandemic surge in risky driving. Future performance targets for all programs have been set using historical crash reduction data to align our efforts with meaningful outcomes.

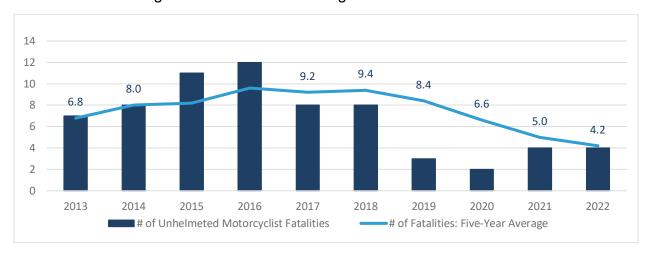


Figure 13: Unhelmeted Motorcyclist Fatalities and Five-Year Average (2013-2022)

3.9. Performance Measure C-9: Number of Drivers Age 20 or Younger Involved in Fatal Crashes

On Track?: Yes

Nevada is on track to reach the 2023 performance target for fatalities from the FY 2023 HSP (31.6). As shown in **Figure 14**, Nevada's preliminary five-year average of 30.2 fatalities of Drivers Age 20 or Younger for 2018-2022 is on track to be below the 2023 target.



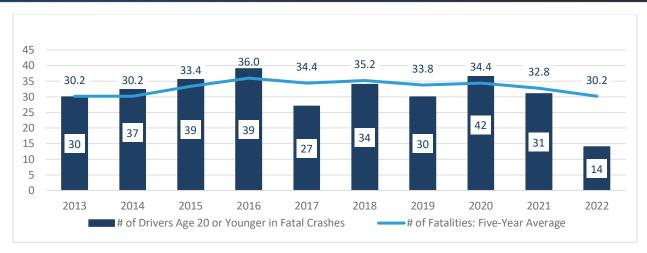


Figure 14: Young Driver Traffic Fatalities and Five-Year Average (2013-2022)

3.10. Performance Measure C-10: Pedestrian Fatalities

On Track?: Yes

Nevada is on track to meet our 2023 performance target for pedestrian fatalities from the FY 2023 HSP (78.4). As shown in **Figure 15**, Nevada's preliminary five-year average of 78.0 pedestrian fatalities is below the target.

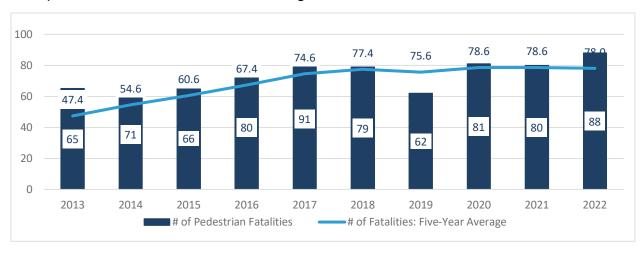


Figure 15: Pedestrian Fatalities and Five-Year Average (2013-2022)

3.11. Performance Measure C-11: Bicyclists Fatalities

On Track?: No

Nevada is not on track to meet our 2023 performance from the previous fiscal year's HSP (7.9). As shown in the **Figure 16**, Nevada's preliminary five-year average of 9.4 bicyclist fatalities is above the target. Nevada's target setting methodology has been based on an aspirational goal of achieving zero fatalities by 2050 and using a projected trendline to meet that goal. This methodology seeks the best outcomes for roadway users but has not produced targets that are attainable, particularly within the current pandemic/post-



pandemic surge in risky driving. Future performance targets for all programs have been set using historical crash reduction data to align our efforts with meaningful outcomes.

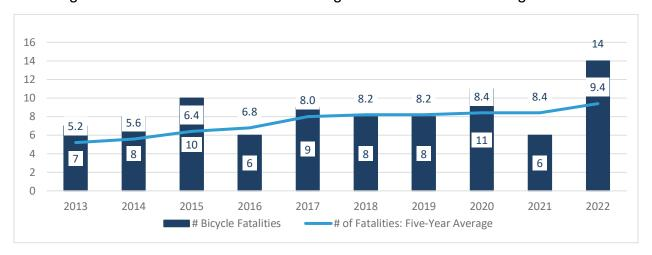


Figure 16: Bicyclists Fatalities and Five-Year Average (2013-2022)

3.12. Performance Measure B-1: Observed Seat Belt Usage

On Track?: Yes

Nevada is on track to reach the 2023 performance target for fatalities from the FY 2023 HSP (target: 93.63). As shown in **Figure 17**, Nevada's preliminary five-year average of 93.31 fatalities for 2018-2022 is below the 2023 target.

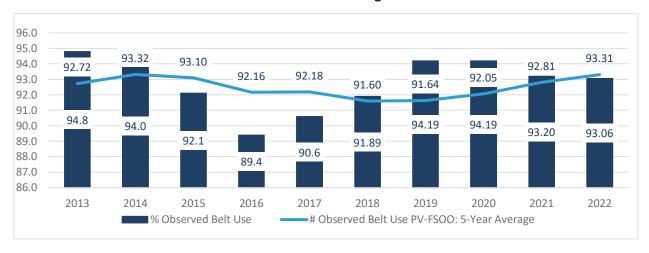


Figure 17: Percent Observed Seat Belt Use and Five-Year Average (2013-2022)

3.13. Performance Measure A-1: Child Passenger Safety

On Track?: No

Nevada is not on track to reach the 2023 performance target for children aged 0-4 fatalities from the FY 2023 HSP (0.8). As shown in **Figure 18**, Nevada's preliminary five-year average of 2.0 children aged 0-4 fatalities for 2018-2022 is on not on track to be below the 2023 target. Nevada's target setting methodology has been based on an aspirational goal of achieving zero fatalities by 2050 and using a projected trendline to



meet that goal. This methodology seeks the best outcomes for roadway users but has not produced targets that are attainable, particularly within the current pandemic/post-pandemic surge in risky driving. Future performance targets for all programs have been set using historical crash reduction data to align our efforts with meaningful outcomes.

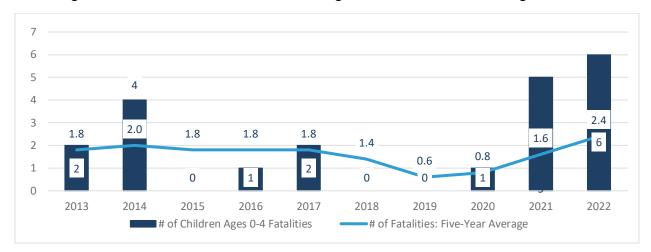


Figure 18: Child Age 0-4 Fatalities and Five-Year Average (2013-2022)

3.14. Performance Measure A-2: Number of Traffic Fatalities Reported as Distracted Driving

On Track?: Yes

Nevada is on track to reach the 2023 performance target for fatalities from the FY 2023 HSP (7.7). As shown in **Figure 19**, Nevada's preliminary five-year average of 7.4 distracted driving fatalities for 2018-2022 is on track to be below the 2023 target.

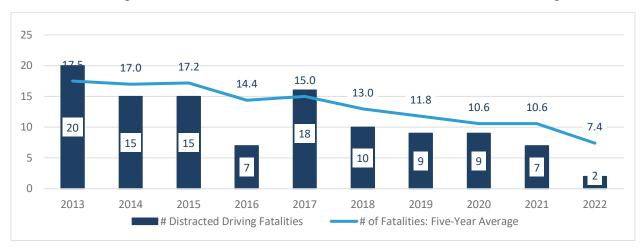


Figure 19: Distracted Driving Fatalities and Five-Year Average (2013-2022)



3.15. Traffic Records Performance Measure 1: Number and Percent of Citations that Include Valid Race and/or Ethnicity Information

Core Database Improvement Citation and Crash Data Completeness

Progress: Met

Nevada increased the completeness of citation data and met the 2023 target of 79.8% race and 9.7% ethnicity by increasing the number and percent of citations that include valid race and ethnicity to 99% for each of race (402,196/406,177) and ethnicity (402,085/406,177).

Information on this performance measure is included in the Traffic Records Performance Measure Supporting Information, included in **Attachment C**.

3.16. Traffic Records Performance Measure 2: Number of and Percent of Crashes that have a Valid Yes/No Response for Secondary Collision or Not

Core Database Improvement Crash Data Completeness

Progress: Met

Nevada increased the completeness of crash data and met the 2023 target of 100% of crashes that have a valid yes/no response for secondary collisions. All 57,725 crashes had a valid response for yes/no of secondary collision or not.

Information on this performance measure is included in the Traffic Records Performance Measure Supporting Information, included in **Attachment C**.



4. HSP Problem Identification

The Nevada 2024-2026 HSP is closely aligned with the Nevada SHSP. Both plans identify issues with the greatest involvement in fatal and serious injury crashes and prioritize the actions that can best mitigate them. Official FARS data from NHTSA is used for fatalities whenever possible, with state data providing additional crash parameters and VMT.

This information, along with strategies for addressing the identified critical issues (found in NHTSA's "Countermeasures That Work" publication), help to determine where to focus HSP and SHSP efforts and resources and to evaluate effectiveness. Visit Countermeasures That Work | NHTSA for a full reference to this resource.

The HSP will continue to support the strategies and goals of the SHSP. The 2024-2026 HSP is supportive of the following nine CEAs as established within the 2021-2025 SHSP:

- Impaired Driving Prevention
- Intersection Safety
- Lane Departure Prevention
- Motorcycle Safety
- Occupant Protection

- Older Drivers
- Safe Speed
- Vulnerable Road User Safety
- Young Driver Safety

Powered by the collective experience of diverse safety stakeholders, traffic safety task forces associated with each CEA meet quarterly to discuss strategies and assess the implementation of defined actions for each CEA. Additional areas of interest such as tribal safety, bicycles, older drivers, and outreach to minority populations are incorporated into the strategies of each task force. OTS staff are actively involved in all task forces, with a lead role in the CEAs that have a behavioral safety focus.

The following table includes a crash data summary for the key elements of Nevada's safety program over the past 10 years. A detailed data analysis to be used in the selection of specific strategies to reduce fatal and serious injury crashes is included in the separate 2023 Nevada Traffic Safety Crash Facts document.



Crash Data Summary	2013	2014	2015	2016	2017	2018	2019	2020	2021	2022
Fatalities (Actual)	266	291	326	329	311	328	304	333	385	417
Serious Injuries	1,213	1,214	1,249	1,282	1,101	1,048	969	960	1,097	1,636
Fatality Rate/100 Million VMT	1.13	1.14	1.30	1.17	1.16	1.19	1.09	1.36	1.39	1.52
Unrestrained Passenger Vehicle Occupant Fatalities	57	65	72	72	69	76	55	71	74	87
Fatalities Involving Driver or Motorcycle Operator w/ ≥ .08 BAC	81	93	99	102	85	88	92	66	67	59
Speeding Related Fatalities	90	100	112	126	95	93	87	90	119	95
Motorcyclist Fatalities	59	63	55	74	54	58	56	55	80	81
Unhelmeted Motorcyclist Fatalities	7	8	11	12	8	8	3	3	4	4
Drivers Age 20 or Younger Involved in Fatal Crashes	30	37	39	39	27	34	31	40	30	14
Pedestrian Fatalities	65	71	66	80	91	79	62	79	87	88
Children Age 0 4 Fatalities	2	4	0	1	2	0	0	1	1	3
Bicycle Fatalities	7	8	10	6	9	8	8	11	7	14
Distracted Driving Fatalities	20	15	15	7	15	10	9	9	7	2
Percent Observed Seat Belt Use for Passenger Vehicles Front Seat Outboard Occupants	94.8%	94.0%	92.1%	89.4%	90.6%	91.89%	94.19%	94.19%	93.20%	93.06%

Table 2: Crash Data Summary



5. Performance Plan

Targets for the 2024-2026 HSP were set based on historical crash trends within Nevada. Unfortunately, performance measures data has been on the rise in Nevada over the last few years since the pandemic started, similar to many states across the country. Past performance measure data was reviewed, to determine a specific multiyear reduction of fatalities that has been sustained in Nevada since the end of the Great Recession in 2010. The sustained reduction calculated was a 7.6% reduction over the three-year period starting with 329 fatalities in 2016 and reducing to 304 fatalities in 2019. The reduction of 7.6% will be applied as the target reduction for all performance measures for the three-year performance period of 2024 – 2026, with the exception of Percent Observed Belt Use (B-1) that was set as an increase of 0.5% for the performance period of 2024 – 2026.

A summary of Nevada's performance measures is shown in the following tables. Additional details on the three performance measures shared by the Nevada SHSP, HSP, and HSIP (fatalities, serious injuries, and fatality rate) are included on the following pages. Details on the remaining HSP performance measures are incorporated into the HSP program area sections in Section 7.



Annual	2018	2019	2020	2021	2022 Prelim	2024 Target	2025 Target	2026 Target
C 1 Fatalities	328	304	333	385	417	406*	396	385
C 2 Serious Injuries	1,048	969	960	1,097	1,636	1,595*	1,553	1,512
C 3 Fatality Rate/100 Million VMT	1.19	1.09	1.36	1.39	1.52	1.48*	1.44	1.41
C 4 Unrestrained Passenger Vehicle Occupant Fatalities	76	55	77	71	87	85	83	80
C 5 Fatalities Involving Driver or Motorcycle Operator w/ ≥ .08 BAC	88	89	83	67	59	58	56	55
C 6 Speeding	92	89	103	112	95	93	90	88
C 7 Motorcyclist	58	56	63	88	81	79	77	75
C 8 Unhelmeted	8	3	2	4	4	4	4	4
C 9 Drivers Age 20 or Younger	34	30	42	31	14	14	13	13
C 10 Pedestrians	79	62	81	80	88	86	84	81
C 11 Bicyclists	8	8	11	6	14	14	13	13
A 2 Distracted Driver	10	9	9	7	2	2	2	2
A 1 Children Age 0 4 (only when restraint use was known)	0	0	1	5	6	6	6	6
B 1 Percent Observed Belt Use for Passenger Vehicles Front Seat Outboard Occupants (%)	91.89	94.19	94.19	93.20	93.06	93.23	93.39	93.56

^{*}Waiver requested to allow final target setting process with Nevada DOT to be established

Table 3: Performance Measure Targets

The Performance Plan Chart below includes the Base Year (Historical Data) for the last five years of available crash data (2018 - 2022). The annual value and the 5-year average are shown. The five-year average is the average of the five year period ending in the year shown. For example, the 2018 five-year average is the average of the annual values from 2014 - 2018.



			Ва	ase Years	(Histori	ical Data	a)
	GHSA/NHTSA PERFORMANCE PLAN CHART FY24 -26 Highway Safety Plan		2018	2019	2020	2021	20221
C-1	Traffic Fatalities	FARS Annual	328	304	333	385	417
	Reduce total fatalities from the current safety level of 417 by 7.6% to 385 prior to December 31, 2026	5-Year Average	317.0	319.6	321.0	332.2	353.4
C-2	Serious Injuries in Traffic Crashes	State Annual	1,048	969	960	1,097	1,636
	Reduce serious traffic injuries from a current safety level of 1,636 by 7.6% to 1,512 prior to December 31, 2026	5-Year Average	1,198.8	1,149.8	1,072.0	1,035.0	1,142.0
C-3	Fatalities/100M VMT	FARS Annual	1.19	1.09	1.36	1.39	1.52
	Reduce fatality rate from a current safety level of 1.52 by 7.6% to 1.41 prior to December 31, 2026	5-Year Average	1.19	1.18	1.19	1.24	1.31
C-4	Unrestrained Passenger Vehicle Occupant Fatalities, All Seat Positions ²	FARS Annual	1.19	1.18	1.19	1.24	1.31
	Reduce unrestrained passenger vehicle occupant fatalities, all seat positions, from a current safety level of 87 by 7.6% to 80 prior to December 31, 2026	5-Year Average	1.19	1.18	1.19	1.24	1.31
C-5	Alcohol-Impaired Driving Fatalities	FARS Annual	88	89	83	67	59

¹ States can opt to provide 2022 state level data as available.

 $^{^2}$ States have the flexibility to establish a target covering the triennial period (i.e., 2024-2026) for each measure or states may opt to set annual targets for each year covering the triennial HSP period (i.e., 2024, 2025 and 2026).



			Ba	ase Years	s (Histori	ical Data	a)
	GHSA/NHTSA PERFORMANCE PLAN CHART FY24 -26 Highway Safety Plan		2018	2019	2020	2021	20221
	Reduce alcohol-impaired driving fatalities from a current safety level of 59 by 7.6% to 55 prior to December 31, 2026	5-Year Average	93.4	92.6	89.4	82.4	77.2
C-6	Speeding-Related Fatalities	FARS Annual	92	89	103	112	95
	Reduce speeding-related fatalities from a current safety level of 95 by 7.6% to 88 prior to December 31, 2026	5-Year Average	105.0	102.8	101.0	98.2	98.2
C-7	Motorcyclist Fatalities	FARS Annual	58	56	63	88	81
	Reduce motorcyclist fatalities from a current safety level of 81 by 7.6% to 75 prior to December 31, 2026	5-Year Average	60.8	59.4	61.0	63.8	69.2
C-8	Unhelmeted Motorcyclist Fatalities	FARS Annual	8	3	2	4	4
	Reduce unhelmeted motorcyclist fatalities from a current safety level of 4 by 7.6% to less than 4 prior to December 31, 2026	5-Year Average	9.4	8.4	6.6	5.0	4.2
C-9	Drivers Age 20 or Younger involved in Fatal Crashes	FARS Annual	34	30	42	31	14
	Reduce drivers age 20 and younger involved in fatal crashes from a current safety level of 14 by 7.6% to 13 prior to December 31, 2026	5-Year Average	35.2	33.8	34.4	32.8	30.2
C-10	Pedestrian Fatalities	FARS Annual	79	62	81	80	88
	Reduce pedestrian fatalities from a current safety level of	5-Year Average	77.4	75.6	78.6	78.6	78.0



			Ва	ase Years	s (Histori	ical Data	a)
	GHSA/NHTSA PERFORMANCE PLAN CHART FY24 -26 Highway Safety Plan		2018	2019	2020	2021	20221
	88 by 7.6% to 81 prior to December 31, 2026						
C-11	Bicyclist Fatalities	FARS Annual	8	8	11	6	14
	Reduce bicyclist fatalities from a current safety level of 14 by 7.6% to 13 prior to December 31, 2026	5-Year Average	8.2	8.2	8.4	8.4	9.4
B-1	Observed Seat Belt Use for Passenger Vehicles, Front Seat Outboard Occupants (State Survey)	State Annual	91.89	94.19	94.19	93.20	93.06
	Increase observed seat belt use for passenger vehicles, front seat outboard occupants from a current safety level of 93.06 by 0.5% to 93.56 by December 31, 2026	5-Year Average	91.60	91.64	92.05	92.81	93.31
A-1	Child Passenger Aged 0-4 Fatalities	FARS Annual	0	0	1	5	6
	Reduce child passenger aged 0-4 fatalities from a current safety level of 6 by 7.6% to less than 6 prior to December 31, 2026	5-Year Average	1.4	0.6	0.8	1.6	2.0
A-2	Distracted Driving Fatalities	FARS Annual	10	9	9	7	2
	Reduce distracted driving fatalities from a current safety level of 2 by 7.6% to less than 2 prior to December 31, 2026	5-Year Average	13.0	11.8	10.6	10.6	7.4



5.1. Performance Measure C-1: Fatalities

The target for fatalities for the 2024-2026 HSP was set based on historical crash trends within Nevada. Past performance measure data was reviewed, and a specific reduction of 7.6% for the 2026 target was calculated based on an actual sustained multiyear reduction during the last 15 years.

The following table includes the 2018-2022 fatalities and the 2024-2026 targets.

Crash Data and Trends	2018	2019	2020	2021	2022 Prelim	2024 Target	2025 Target	2026 Target
Fatalities	328	304	333	385	417	406	396	385

Table 4: Performance Measure C-1: Fatalities

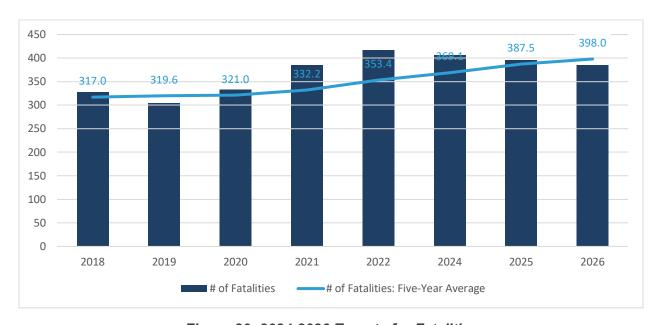


Figure 20: 2024-2026 Targets for Fatalities

5.2. Performance Measure C-2: Serious Injuries

The target for serious injuries for the 2024-2026 HSP were set based on historical crash trends within Nevada. Past performance measure data was reviewed, and a specific reduction of 7.6% for the 2026 target was calculated based on an actual sustained multiyear reduction during the last 15 years.

The following table includes the 2018-2022 fatalities and the 2024-2026 targets.

Crash Data and Trends	2018	2019	2020	2021	2022 Prelim	2024 Target	2025 Target	2026 Target
Serious Injuries	1048	969	960	1098	1,636	1,595	1,553	1,512

Table 5: Performance Measure C-2: Serious Injuries



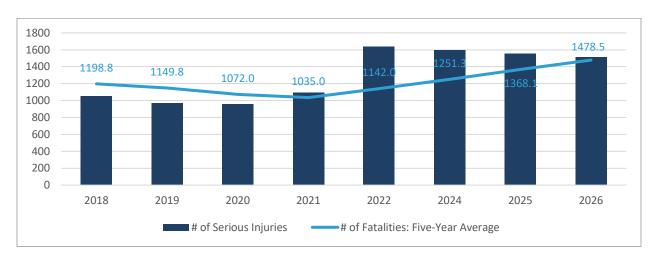


Figure 21: 2024-2026 Targets for Serious Injuries

5.3. Performance Measure C-3: Fatality Rate Per 100 Million VMT

The target for fatality rate for the 2024-2026 HSP were set based on historical crash trends within Nevada. Past performance measure data was reviewed, and a specific reduction of 7.6% for the 2026 target was calculated based on an actual sustained multiyear reduction during the last 15 years.

The following table includes the 2018-2022 fatalities and the 2024-2026 targets.

Crash Data and Trends	2018	2019	2020	2021	2022 Prelim	2024 Target	2025 Target	2026 Target
Fatality Rate/100 VMT	1.19	1.09	1.36	1.39	1.52	1.48	1.44	1.41

Table 6: Total Fatality Rate Per 100 Million VMT

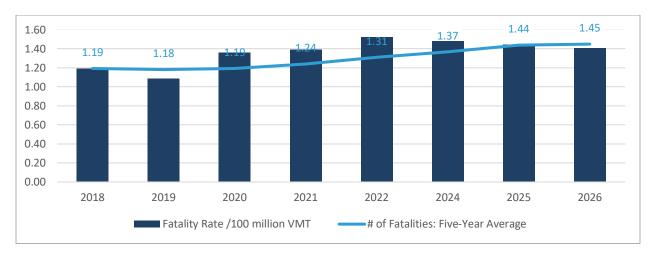


Figure 22: 2024-2026 Targets for Fatality Rate/100 Million VMT



6. HSP Program Areas and Countermeasure Strategies

The following sections include information on the performance measures and problem identification for the following program areas:

- Occupant Protection (Adult and Child Passenger Safety)
- Impaired Driving (Drug and Alcohol)
- Speed Management
- Motorcycle Safety
- Young Drivers
- Non-Motorized/Vulnerable Road Users
- Distracted Driving
- Communications (Media)
- Traffic Records
- Other Safety Programs
- Racial Profiling Data Collection

6.1. Occupant Protection (Adult and Child Passenger Safety [CPS])

Nevada continues to adopt and implement effective occupant protection programs to reduce highway deaths and injuries resulting from individuals riding unrestrained or improperly restrained in motor vehicles. While most Nevadans buckle up (Observed Seat Belt Use Rate, 2022, 93.1%), unbelted passenger fatalities represent close to 40% of Nevada's vehicle occupant fatalities. During the period 2017- 2021, 322 fatal unrestrained occupant crashes resulting in 348 fatalities occurred on Nevada roadways. Of those 322 fatal unrestrained occupant crashes, 170 occurred in Clark County where the majority of the state's population resides. Male passengers between the age of 21-25 and female occupants between the age of 26-30 comprised the largest percentage of occupant fatalities. Additionally, the race and ethnicity breakdown for CPS-related violation citations were: White (37.5%), Black (21.5%), Hispanic (11.0%), Asian (3.4%), and Indian (Native American (1.4%), with 26.1% reported unknown.

Occupant protection includes planning and developing innovative traffic safety programs in the areas of seat belt and CPS seat usage. Nevada's HSP includes a comprehensive occupant protection program that educates and motivates the public to properly use available motor vehicle occupant protection systems. A combination of legislative use requirements, enforcement (Countermeasure 2.2.1 and 2.5.1), communication (Countermeasure 2.3.1,2.3.2, 2.6.1 and 2.6.2), and education strategies (Countermeasure2.7.2) are necessary to achieve significant, lasting increases in seat belt and CPS seat usage. Nevada will add Unattended Passenger communications to it's Occupant Protection program through communications and outreach.

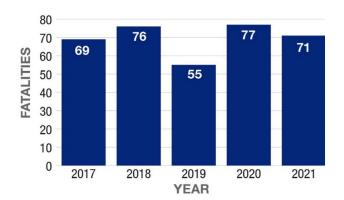


6.1.1. Description of Highway Safety Problem

A fatal unrestrained-occupant crash involves a person traveling in a passenger vehicle that did not use a restraining device, such as a seatbelt, that died in the crash. Passenger vehicles are constituted as passenger cars, light trucks, pickups, and vans. The FARS data uses the attribute "restraint system/helmet use (REST_USE)" in the person data set to determine if a person was using a seatbelt, and the attribute "injury severity (INJ_SEV)" to determine the level of the person's injuries. For this analysis, the two attribute codes used were "none used/not applicable" for restraint use and "fatal injury (K)" for injury severity. If a crash reported both attributes, the crash was deemed a fatal unrestrained-occupant crash.

What?

Between 2017 and 2021, **348 fatalities** and **322 fatal unrestrained-occupant crashes** occurred on Nevada roadways.



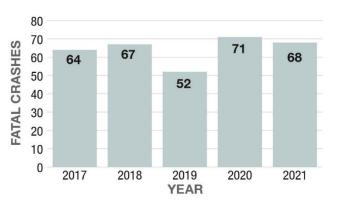


Figure 23: Unrestrained-Occupant Fatalities in Nevada (2017-2021)

Figure 24: Fatal Unrestrained-Occupant Crashes in Nevada (2017-2021)

Where?

Between 2017 and 2021, 170 fatal unrestrained-occupant crashes occurred in Clark County. More than half of fatal unrestrained-occupant crashes occurred on urban roadways.



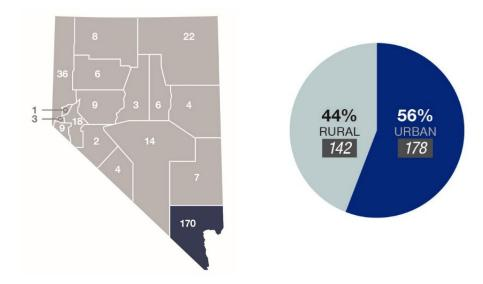


Figure 25: Fatal Unrestrained-Occupant Crashes in Nevada by Location (2017-2021)

Who?

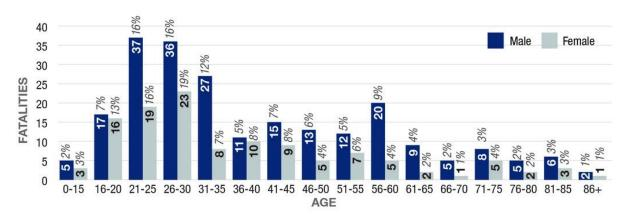


Figure 26: Age/Gender Breakdown of Unrestrained-Occupant Fatalities in Nevada

When?

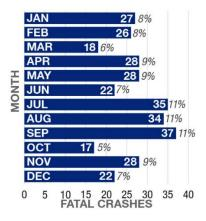


Figure 27: Fatal Unrestrained-Occupant Crashes by Month of Year (2017-2021)

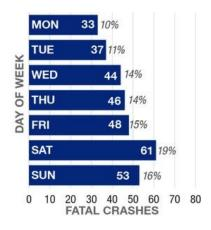


Figure 28: Fatal Unrestrained-Occupant Crashes by Day of Week



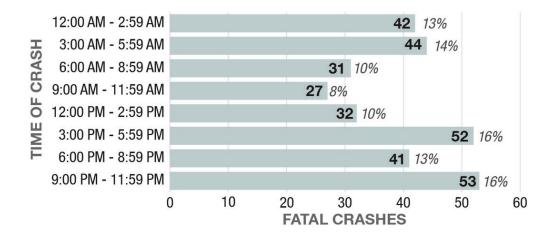


Figure 29: Fatal Unrestrained-Occupant Crashes by Time of Day (2017-2021)

Why?

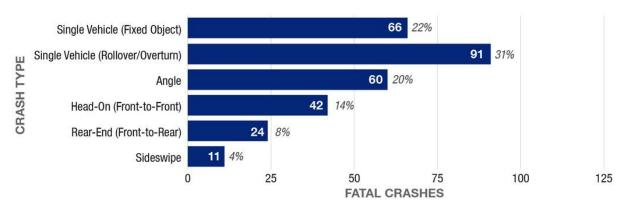


Figure 30: Fatal Unrestrained-Occupant Crashes by Crash Type (2017-2021)

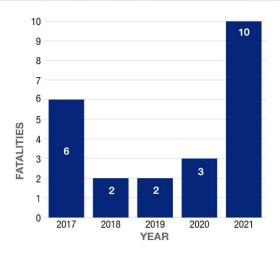
Child Passenger Crashes

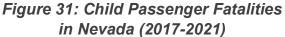
A child passenger crash involves a child between the ages of zero and 13 that dies in a crash. The FARS data uses the person data file attributes "age (AGE)," "person type (PER_TYP)," and "injury severity (INJ_SEV)." The following attribute codes were used: values equal to and between zero and 13 to identify age, "passenger of a motor vehicle in transport," and "fatal injury (K)." If a crash reported all the individual attribute codes, the crash was deemed a fatal child passenger crash. Fatal child passenger crashes make up too small of a percentage of all fatalities and fatal crashes in Nevada to perform a full analysis.

What?

During 2017-2021, **23 fatalities** and **22 child passenger fatal crashes** occurred on Nevada roadways.







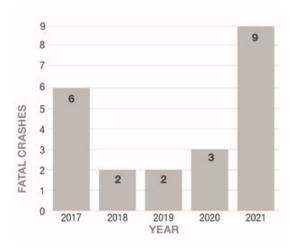


Figure 32: Fatal Child Passenger Crashes in Nevada (2017-2021)

Where?

Most fatal child passenger crashes occurred in Clark County and on urban roadways.

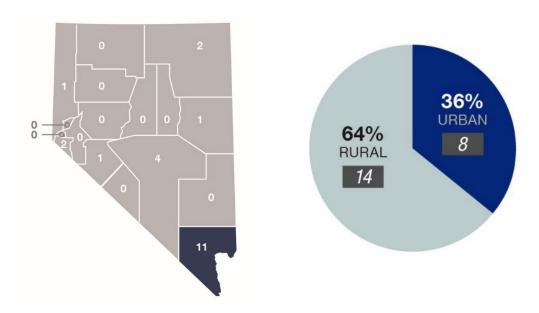


Figure 33: Fatal Child Passenger Crashes in Nevada by Location (2017-2021)

6.1.2. Performance Measure C-4: Unrestrained Passenger Vehicle Occupant Fatalities, All Positions

The targets for unrestrained passenger vehicle occupants for the 2024-2026 HSP were set based on historical crash trends within Nevada. Past performance measure data was reviewed, and a specific reduction of 7.6% for the 2026 target was calculated based on an actual sustained multiyear reduction during the last 15 years.



Crash Data and Trends	2018	2019	2020	2021	2022 Prelim	2024 Target	2025 Target	2026 Target
Fatalities	76	55	77	71	87	85	83	80

Table 7: Performance Measure C-4: Unrestrained Passenger Vehicle Occupant Fatalities, All Positions

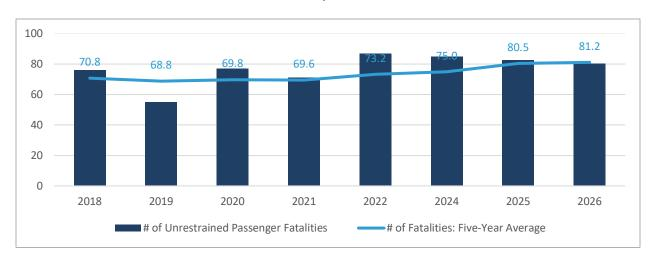


Figure 34: 2026 Target for Unrestrained Passenger Fatalities

6.1.3. Performance Measure B-1: Observed Seat Belt Usage

The targets for observed seat belt usage for the 2024-2026 HSP were set based on historical crash trends within Nevada. Past performance measure data was reviewed, and a specific increase of 0.5% for the 2026 target was calculated was calculated based on an actual sustained multiyear reduction during the last 15 years.

Crash Data and Trends	2018	2019	2020	2021	2022 Prelim	2024 Target	2025 Target	2026 Target
% Observed Belt Use	91.89	94.19	94.19	93.20	93.06	93.23	93.39	93.56

Table 8: Performance Measure B-1: Observed Seat Belt Use



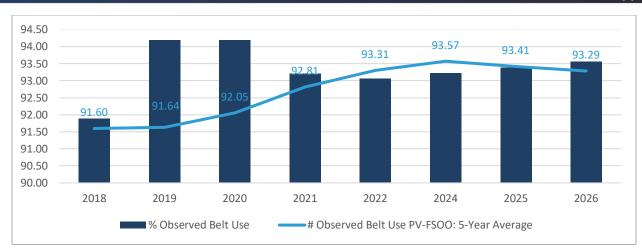


Figure 35: 2024-2026 Targets for Observed Seat Belt Use

6.1.4. Performance Measure A-1: Child Passenger Safety

The target for child passenger safety for the 2024-2026 HSP were set based on historical crash trends within Nevada. Past performance measure data was reviewed, and a specific reduction of 7.6% for the 2026 target was calculated based on an actual sustained multiyear reduction during the last 15 years.

Crash Data and Trends	2018	2019	2020	2021	2022 Prelim	2024 Target	2025 Target	2026 Target
Fatalities	0	0	1	5	6	6	6	6

Table 9: Performance Measure A-1: Child Passenger Safety

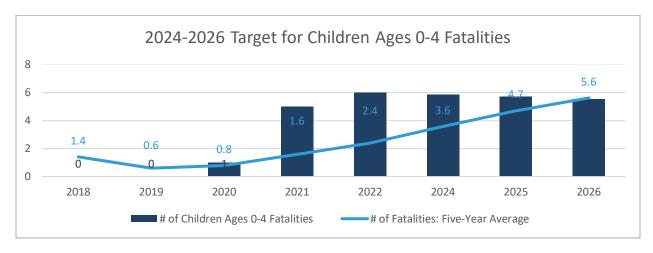


Figure 36: 2024-2026 Targets for Children Ages 0-4 Fatalities



6.1.5. Countermeasure Strategies

Strategy/TSEP	Occupant Protection Laws and Enforcement
Problem	During the period 2016 – 2020, 317 fatal unrestrained occupant crashes resulting in 356 fatalities occurred on Nevada roadways. In 2020, 48% of vehicle occupants killed in Nevada were unrestrained. Nevada does not have a primary seatbelt law.
Countermeasures	Primary Enforcement Seat Belt Use Laws, High Visibility Enforcement Countermeasures That Work, 2020 Uniform Guidelines
Justification	Recommended in Countermeasures That Work and Uniform Guidelines
Target	C.4, A.1, B.1
Funding	402: \$750,000.00 *Note: Seatbelt enforcement is integrated into all traffic safety enforcement.
Considerations	Traffic Crash and Citation Data Partnerships Impacted Locations
Strategy/Comms	Communications and Outreach
Problem	During the period 2016 – 2020, 317 fatal unrestrained occupant crashes resulting in 356 fatalities occurred on Nevada roadways. In 2020, 48% of vehicle occupants killed in Nevada were unrestrained. Nevada does not have a primary seatbelt law.
Countermeasures	Communications and Outreach Countermeasures That Work, 2020 Uniform Guidelines
Justification	Recommended in Countermeasures That Work and Uniform Guidelines
Target (link to strategy)	C.4, A.1, B.1
Funding	402: \$3,000,000.00 *See Communications and Outreach Program. Occupant Protection education is included in our integrated education/communication program.
Considerations	Affected Communities Public Engagement – Occupant Protection Task Force, Diverse Populations Supporting Enforcement Partnerships
Strategy/OP1	CPS Training and Installation/Inspection
Problem	During the period 2016 – 2022, nine child passenger fatal crashes resulting in 12 child passenger fatalities occurred on Nevada roadways. Children who are properly restrained for their age were 47.8% less likely to be seriously injured in a crash compared to children who were not properly restrained.
Countermeasures	Inspection Stations Countermeasures That Work, 2020 Occupant Protection for Children Uniform Guidelines
Justification	Recommended in Countermeasures That Work and Uniform Guidelines



Target (link to strategy)	C.4, A.1
Funding	\$500,000.00 405(b), \$100,000.00 402 *Nevada is a High Belt Use State and flexes it's 405(b) funds to 402 as needed
Considerations	Affected Communities Partnerships Solicitation of Proposals
Strategy/YD1	School Based and Other Youth Programs
Problem	185 vehicle occupant fatalities under the age of 20 occurred in Nevada between 2011 - 2020
Countermeasures	School Based Programs Countermeasures That Work Uniform Guidelines
Justification	Recommended in Uniform Guidelines, Occupant Protection is included in all Youth Based Programs
Target (link to strategy)	C.4, A.1
Funding	402: \$1,000,000.00 *Note: Occupant Protection education is part of our comprehensive youth program. See Young Driver program information.
Strategy to project considerations	Solicitation of Proposals Partnerships

Table 10: Countermeasure Strategies

6.2. Impaired Driving Prevention (Drug or Alcohol)

From 2015 to 2019 Nevada saw a slight but steady decline in Substance Involved Fatal Crashes. Beginning in 2019 through 2021 Nevada has seen a 26% increase in substance involved fatal crashes. Altogether, impaired driving fatalities make up about 43% of the five-year total crash fatalities in Nevada. Even in the years prior to the pandemic, data showed an increase in poly substance DUI fatalities surpassing both alcohol only and cannabis only. Where driver alcohol related fatalities have risen 18% and driver marijuana fatalities have risen 8%, driver poly substance fatalities have risen 75%. The majority of those convicted for DUI were males aged 21-25. Older drivers and female drivers tend to have lower levels of alcohol involvement while drivers of motorcycles, followed by light trucks have the highest levels of alcohol involvement.

Nevada DUI laws, consistent with all states, places increasing penalties on the number of DUIs arrests an individual has had whether first, second or third-plus offenses. However, we can neither arrest nor penalize our way out of the problem. New studies show that even a first time DUI offender is already a recidivist with as many as 100 previous offenses. The Nevada Impaired Driving Program completed a NHTSA Technical Assessment in early 2023 and will evaluate and implement select recommendations throughout the 2024-2026 HSP performance period. Planned activities include the following: High Visibility Enforcement, 1.2.2; Integrated Enforcement 1.2.5; Alcohol and Drug Impaired Driving Laws, 1.7.2; Specialized Law Enforcement Training; and Testing Devices and Toxicology Programs.



6.2.1. Description of Highway Safety Problem

Impaired driving crashes are fatal crashes involving a driver with a BAC of 0.08% or greater and/or tested positive for drugs in their system. The FARS data uses the attribute "person type (PER_TYP)" in the person data set to determine if the person was the driver, the attribute "alcohol test result (ALC_RES)" in the person data set to report the BAC test result, and the attribute "drug test result (DRUGRES)" in the person data set to report the type of drug(s) present in a person's system at the time of the crash. For this analysis, the following attribute codes were used for drug involvement: "narcotic," "depressant," "stimulant," "hallucinogen," "cannabinoid," "phencyclidine," "anabolic steroid," and "inhalant." If the driver in a fatal crash had either a BAC greater than or equal to 0.08% and/or had any of the listed drug attribute codes, the crash was deemed a fatal impaired driving crash.

What?

Between 2017 to 2021, the number of impaired driving fatalities and fatal crashes generally increased. A total of **735 fatalities** and **666 fatal impaired driving crashes** occurred on Nevada roadways during that time.

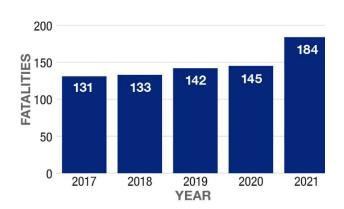


Figure 37: Impaired Driving Fatalities in Nevada (2017-2021)

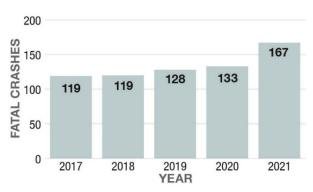


Figure 38: Impaired Driving Fatal Crashes in Nevada (2017-2021)

Where?

From 2017 to 2021, 64% of fatal impaired driving crashes occurred on urban roadways. Clark County reported the highest number of fatal impaired driving crashes in Nevada.



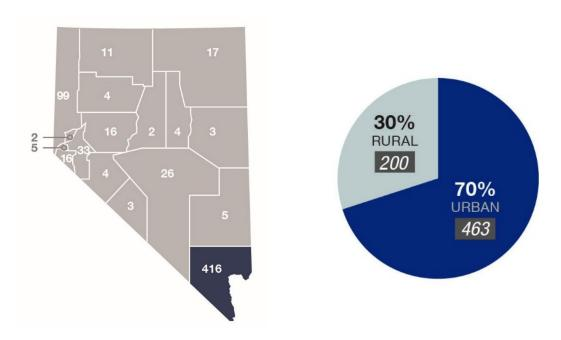


Figure 39: Impaired Driving Crashes in Nevada by Location (2017-2021)

*Who?*From 2017 to 2021, males ages 21 to 25 comprised the greatest number of at-fault drivers in fatal impaired driving crashes in Nevada.

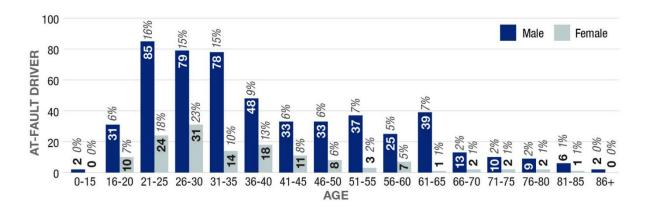


Figure 40: Age/Gender Breakdown of At-Fault Drivers in Impaired Driving Fatal Crashes

When?

From 2017 to 2021, over half of fatal impaired driving crashes took place at night.



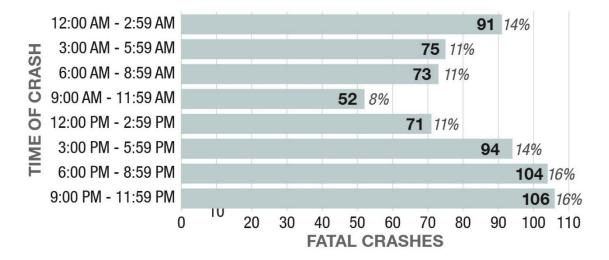


Figure 41: Fatal Impaired Driving Crashes in Nevada by Time of Day (2017-2021)

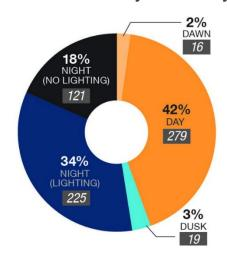


Figure 42: Lighting at Time of Fatal Impaired Driving Crashes in Nevada (2017-2021)

From 2017 to 2021, 38% of fatal impaired driving crashes occurred on Saturdays and Sundays. The most reported month of the year for fatal impaired driving crashes was September.



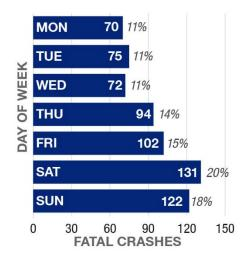


Figure 43: Fatal Impaired Driving Crashes in Nevada by Day of Week (2017-2021)

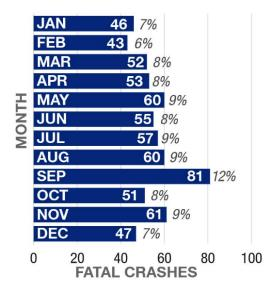


Figure 44: Fatal Impaired Driving Crashes in Nevada by Month of Year (2017-2021)

Why?

From 2017 to 2021, 36% fatal impaired driving crashes most frequently involved a motor vehicle hitting another motor vehicle in an angle crash.

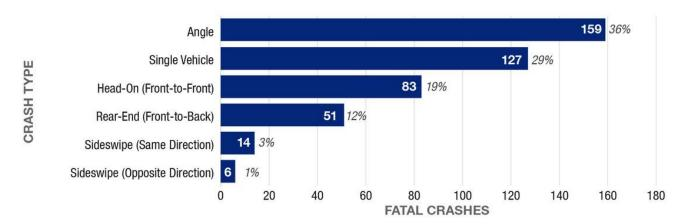


Figure 45: Fatal Impaired Driving Crashes in Nevada by Crash Type (2017-2021)

6.2.2. Performance Measure C-5: Number of Fatalities in Crashes Involving a Driver or Motorcycle Operator with a BAC of 0.08% and Above

The target for the number of fatalities in crashes involving a driver or motorcycle operator with a BAC of 0.08 and above for the 2024-2026 HSP were set based on historical crash trends within Nevada. Past performance measure data was reviewed, and a specific reduction of 7.6% for the 2026 target was calculated based on an actual sustained multiyear reduction during the last 15 years.



The following table includes the 2018-2022 fatalities and the 2024-2026 targets.

Crash Data and Trends	2018	2019	2020	2021	2022 Prelim	2024 Target	2025 Target	2026 Target
Fatalities	88	89	83	67	59	58	56	55

Table 11: Performance Measure C-5: Number of Fatalities in Crashes with BAC >0.08%

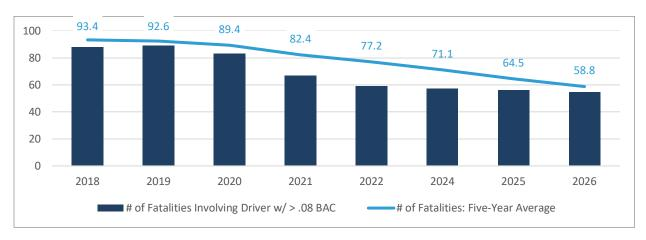


Figure 46: 2024-2026 Targets for Fatalities Involving Driver with BAC>0.08%

6.2.3. Countermeasure Strategies

Strategy/TSEP	DUI Laws and Enforcement
Problem	Fifty to fifty-five percent of fatal crashes in Nevada are substance involved. Polysubstance (combination of alcohol and/or drugs) use is increasing.
Countermeasures	High Visibility Enforcement Integrated Enforcement Alcohol and Drug Impaired Driving Laws Specialized Law Enforcement Training Testing Devices and Toxicology Programs Countermeasures that Work, 2020
Justification	Recommended in Countermeasures That Work and Uniform Guidelines
Targets	C.5
Funding	405(d)/164: \$6,500,000.00 *Note: ID enforcement is also funded in our TSEP program section
Considerations	Traffic Crash and Citation Data Partnerships Impacted Locations
Strategy/ID1	Prosecution, Adjudication, Education and Offender Programs
Problem	Substance Impaired Driving represents a significant percent of fatal and serious injury crashes in Nevada. 11,000 to 12,000 DUI arrests are made every year. Nevada recently legalized recreational cannabis use.
Countermeasures	DUI Courts Judicial Outreach Liaison Court Education Programs Ignition Interlock Program



	Offender Monitoring Programs Testing Devices and Toxicology Programs Countermeasures that Work, 2020
Justification	Recommended in Countermeasures That Work and Uniform Guidelines
Targets	C.5
Funding	405(d)/164: \$2,000,000; 402: \$250,000.00
Considerations	Sociodemographic data Locations Partnerships Behavioral Change Models Solicitation of Proposals
Strategy/ID2	Prevention and Intervention
Problem	Substance Impaired Driving represents a significant percent of fatal and serious injury crashes in Nevada. 11,000 to 12,000 DUI arrests are made every year. Nevada has legalized recreational cannabis use.
Countermeasures	Screening and Intervention Responsible Service Alternative Transportation Countermeasures that Work, 2020 Uniform Guidelines
Justification	Recommended in Countermeasures That Work and Uniform Guidelines
Targets	C.5
Funding	405(d)/164: \$2,000,000.00, 402: \$200,000.00
Considerations	Partnerships Sociodemographic data Locations Partnerships Behavioral Change Models Solicitation of Proposals
Strategy/Comms	Communications and Outreach
Problem	Fifty to fifty-five percent of fatal crashes in Nevada are substance involved. Polysubstance (combination of alcohol and/or drugs) use is increasing. Nevada has a very permissive alcohol and cannabis consumption environment.
Countermeasures	Communications and Outreach Countermeasures That Work, 2020 Uniform Guidelines
Justification	Recommended in Countermeasures That Work
Targets	C.5
Funding	405(d)/164: \$3,000,000.00 "Note: Impaired Driving is part of our comprehensive education/communication program and may also be reflected in 402 funds.
Considerations	Affected Communities Public Engagement, Impaired Driving Task Force/Coalitions Focus Groups Supporting Enforcement Partnerships

 Table 12:
 Impaired Driving Countermeasure Strategies



6.3. Speeding Prevention

Speed continues to be one of the highest contributing factors to crashes in both the country and Nevada. In Nevada, during the most recent 5-year period with available data (2017-2021), 30% of all fatal injuries from crashes were attributable to speed (STSI). Over a separate five-year study period (2015-2019) as detailed in the Nevada Speed Management Action Plan (Nv-SMAP), speeding-related crashes resulted in a \$4.4 billion economic impact for the state of Nevada in comprehensive costs to society. Speed-related crashes also tend to be more severe. Just .55 percent of non-speeding-related crashes result in fatal injury, but a full 1 percent of speeding-related crashes do, meaning a speed-relating crash is nearly twice as likely to result in a fatality. Whereas just six percent of Nevada's population lives in rural counties, 15 percent of all speed-related crashes occurred in those counties. Additionally, Hispanic and African American race/ethnicities have a slightly higher speeding-related fatality rate per 100,000 population when compared to the total population fatality rate in Nevada.

The Nevada Department of Transportation completed and released the Nv-SMAP which guides jurisdictions throughout the state on several speed mitigation measures including high-visibility enforcement (Countermeasure 3.2.2). The Nevada Office of Traffic Safety makes a significant investment here through our Traffic Safety Enforcement Program which includes the Joining Forces program. The Nevada Office of Traffic Safety uses communication and outreach to the driving public with messaging through the Zero Fatalities media/outreach program and collaboration with the Nevada Department of Transportation and their Dynamic Messaging System (Countermeasure 3.4.1). The Nevada Department of Transportation, via strategies and actions detailed in the Nv-SMAP, will establish a task force to engage on target speed and speed limit setting throughout the state (Countermeasure 3.1.1). Between the 2023 and 2025 Nevada legislative sessions, OTS will continue to pursue strategies and best practices for the implementation of automated traffic enforcement (Countermeasure 2.2.1). During the interim this will include working with a law enforcement partners to install speed cameras in school zones for data collection and an increased understanding of the public safety concerns speed constitutes.

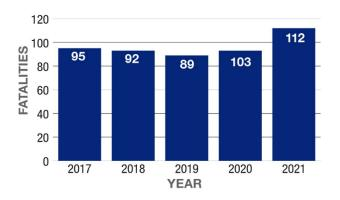
6.3.1. Description of Highway Safety Problem

A speeding-related crash is defined as a crash in which the responding officer deemed the crash to be related to the vehicle speeding. The FARS data uses the attribute "speeding-related (SPEEDREL)" in the vehicle file to indicate if a fatal crash was speeding-related. For this analysis, five attribute codes were used: "yes," "yes, racing," "yes, exceeded speed limit," "yes, too fast for conditions," and "yes, specifics unknown." If a crash reported any of the attribute codes, the crash was deemed a fatal speeding-related crash.

What?

Between 2017 to 2021, there was a slight increase in the number of fatal speeding crashes. A total of **491 fatalities** and **436 fatal speed-related crashes** occurred on Nevada roadways during that time.





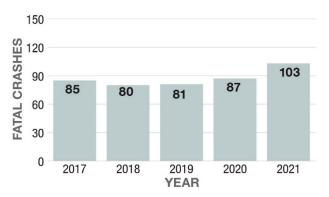


Figure 47: Speed-Related Fatalities in Nevada (2017-2021)

Figure 48: Fatal Speed-Related Crashes in Nevada (2017-2021)

Where?

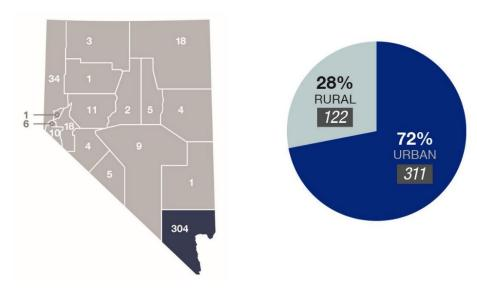


Figure 49: Fatal Speed-Related Crashes in Nevada by Location (2017-2021)



Who?

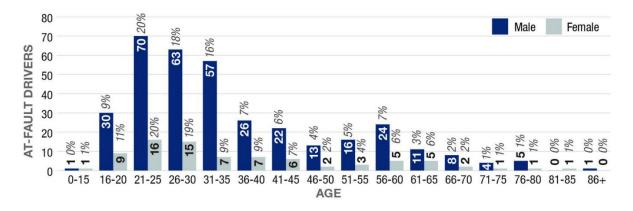


Figure 50: Age/Gender Breakdown of At-Fault Drivers in Fatal Speed-Related Crashes (2017-2021)

When?

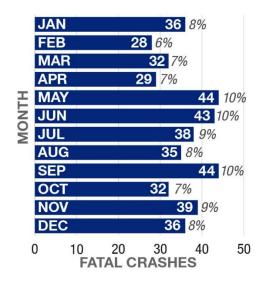


Figure 51: Speed-Related Fatal Crashes in Nevada by Month of Year (2017-2021)

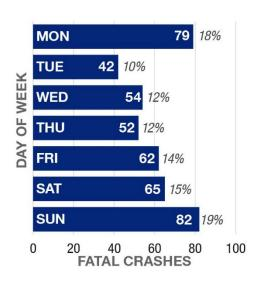


Figure 52: Speed-Related Fatal Crashes in Nevada by Day of Week (2017-2021)

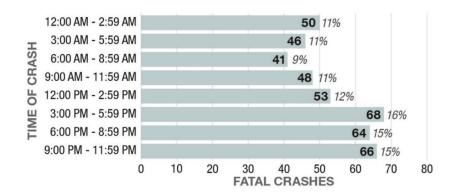


Figure 53: Fatal Speed-Related Crashes in Nevada by Time of Day (2017-2021)



Why?

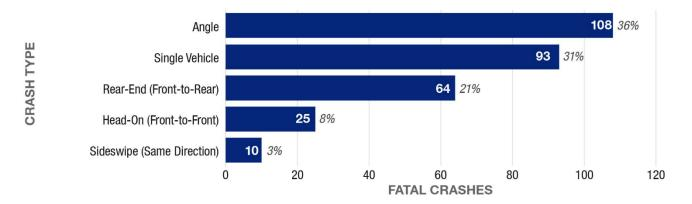


Figure 54: Fatal Speed-Related Crashes in Nevada by Crash Type (2017-2021)

6.3.2. Performance Measure C-6: Speeding-Related Fatalities

The target for speeding-related fatalities for the 2024-2026 HSP were set based on historical crash trends within Nevada. Past performance measure data was reviewed, and a specific reduction of 7.6% for the 2026 target was calculated based on an actual sustained multiyear reduction during the last 15 years.

Crash Data and Trends	2018	2019	2020	2021	2022 Prelim	2024 Target	2025 Target	2026 Target
Fatalities	92	89	103	112	95	93	90	88

Table 13: Performance Measure C-6: Speeding-Related Fatalities

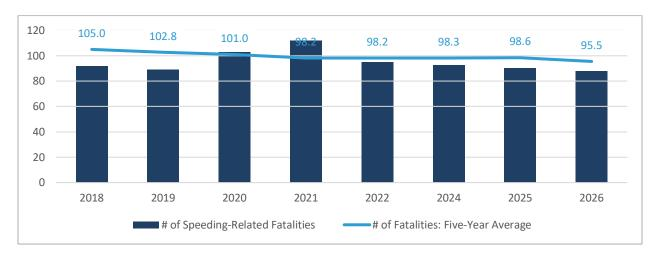


Figure 55: 2024-2026 Targets for Speeding-Related Fatalities



6.3.3. Countermeasure Strategies

Strategy/TSEP Speed and Reckless Driving Enforcement Speed related fatal crashes account for 30% of Nevada's total fatalities. From 2 2019, speeding related fatalities resulted in 4.4B dollar economic impact to Ne in comprehensive societal costs. High Visibility Enforcement Automated Enforcement Other Enforcement Methods Countermeasures That Work, 2020 Justification Recommended in Countermeasures That Work and Uniform Guidelines Targets C.6 Funding Speed related fatal crashes account for 30% of Nevada's total fatalities. From 2 2019, speeding related fatalities resulted in 4.4B dollar economic impact to Ne in comprehensive societal costs. High Visibility Enforcement Other Enforcement Other Enforcement Methods Countermeasures That Work and Uniform Guidelines Targets C.6 Funding Targets C.6	evada
Problem 2019, speeding related fatalities resulted in 4.4B dollar economic impact to Nein comprehensive societal costs. High Visibility Enforcement Automated Enforcement Other Enforcement Methods Countermeasures That Work, 2020 Recommended in Countermeasures That Work and Uniform Guidelines Targets C.6 Funding 402, \$2,000,000.00; Note: Speed enforcement funds are also listed in or TSEP section, see also Traffic Safety Enforcement Program	evada
Automated Enforcement Other Enforcement Methods Countermeasures That Work, 2020 Justification Recommended in Countermeasures That Work and Uniform Guidelines Targets C.6 Funding 402, \$2,000,000.00; Note: Speed enforcement funds are also listed in or TSEP section, see also Traffic Safety Enforcement Program	
Targets C.6 Funding 402, \$2,000,000.00; Note: Speed enforcement funds are also listed in or TSEP section, see also Traffic Safety Enforcement Program	
Funding 402, \$2,000,000.00; Note: Speed enforcement funds are also listed in or TSEP section, see also Traffic Safety Enforcement Program	
TSEP section, see also Traffic Safety Enforcement Program	
T (" O 10" D	ur
Considerations Traffic Crash and Citation Data State Laws Impacted Locations	
Strategy/Comms Communications and Outreach	
Problem Speed citation issued for Nevada averaged 175K for the data period (20 2019). 57% of those were issued in Clark County, 13% In Washoe County and 30% in the remaining counties.	
Countermeasures Communications and Outreach	
Justification Recommended in Uniform Guidelines	
Targets C.6	
Funding 402: \$3,000,000.00, See Communications and Outreach Program, *Not Speed messaging is part of our comprehensive behavioral education an outreach program.	
Considerations Sociodemographic Data Impacted Locations Traffic Crash Data	

Table 14: Speed-Related Countermeasure Strategies

6.4. Motorcycle Safety

Nevada has a comprehensive motorcyclist safety program designed to reduce motorcyclist crashes and related fatalities and injuries. The primary factors contributing to fatalities and serious injury crashes are impaired riding, speed and right-of-way violations. Between 2017 and 2021 57% of the motorcyclist fatalities were impaired and 37% of the fatalities involved speed as a factor. Motorcycle licensing is a correlated factor as 47% of Nevada motorcyclist fatalities in 2022 were improperly licensed. Male riders are 95% of fatalities. The highest age range for motorcyclist fatalities is under age 30 comprising 28% of the total. The percentage of motorcyclist fatalities are highest in urban areas with Clark County (Las Vegas) having the highest at 68.2% and Washoe county (Reno) at 14.6%

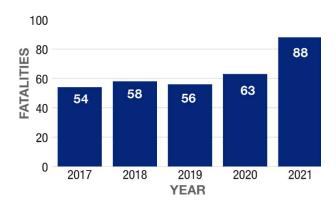


Planned activities and countermeasures include: Education through social and traditional media, 5.4.1, 5.4.2, 5.3.2, 5.3.1, 5.2.2, 5.1.2); maintaining the state's universal helmet law, 5.1.1; Continuing the successful rider training program, 5.3.2; and developing projects to increase motorcycle licensing, 5.3.1

6.4.1. Description of Highway Safety Problem

Fatal motorcycle crashes are crashes involving a motorcyclist where one or more people on a motorcycle were killed in the crash. The FARS data uses the attribute "body type (BODY_TYP)" in the vehicle data set to identify if a motorcycle was involved and the attribute "deaths (DEATHS)" in the vehicle data set to determine if one or more people on a motorcycle died. Ten attribute codes were used: two-wheel motorcycle, moped or motorized bicycle, three-wheel motorcycle (two rear wheels), off-road motorcycle, motor scooter, unenclosed three-wheel motorcycle/ unenclosed autocycle (one rear wheel), enclosed three-wheel motorcycle/enclosed autocycle (one rear wheel), unknown three-wheel motorcycle type, other motored cycle type, and unknown motored cycle type. If a fatal crash had any of the listed attribute codes assigned and one or more people on a motorcycle died in the crash, the crash was deemed a fatal motorcycle crash.

What? Between 2017 to 2021, there were 319 fatalities and 314 fatal motorcycle crashes on Nevada roadways.



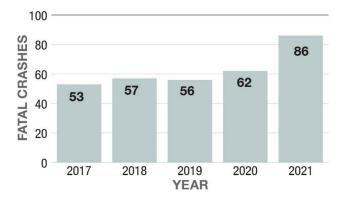


Figure 56: Motorcycle Fatalities in Nevada (2017-2021)

Figure 57: Fatal Motorcycle Crashes in Nevada (2017-2021)



Where?

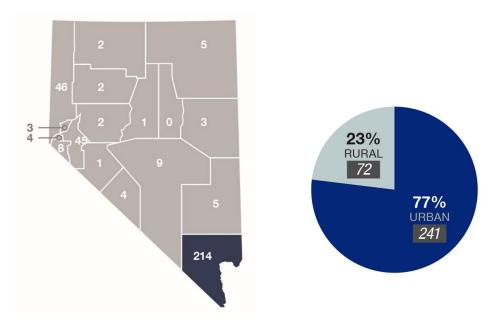


Figure 58: Fatal Motorcycle Crashes in Nevada by Location (2017-2021)

Who?

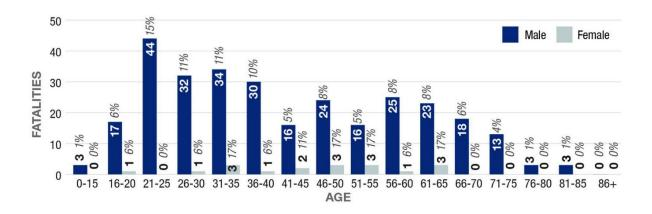
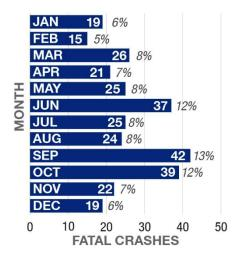


Figure 59: Age/Gender Breakdown of Motorcycle Fatalities in Nevada (2017-2021)



When?



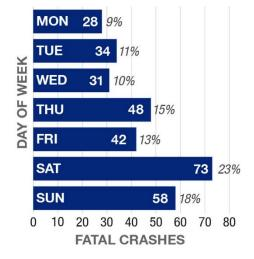


Figure 60: Fatal Motorcycle Crashes in Nevada by Month of Year (2017-2021)

Figure 61: Fatal Motorcycle Crashes in Nevada by Day of Week (2017-2021)

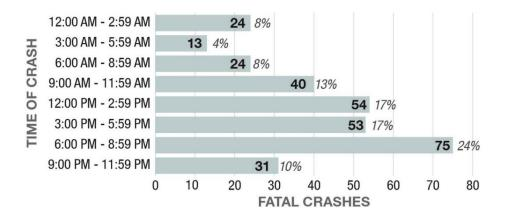


Figure 62: Fatal Motorcycle Crashes in Nevada by Time of Day (2017-2021)

Why?

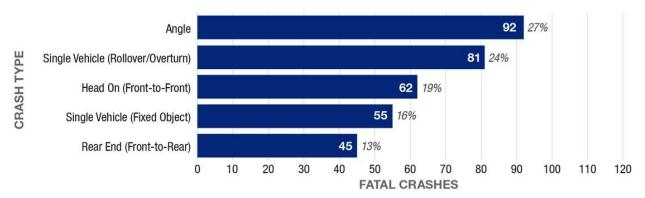


Figure 63: Fatal Motorcycle Crashes in Nevada by Crash Type (2017-2021)



6.4.2. Performance Measure C-7: Number of Motorcyclist Fatalities

The target for the number of motorcyclist fatalities for the 2024-2026 HSP were set based on historical crash trends within Nevada. Past performance measure data was reviewed, and a specific reduction of 7.6% for the 2026 target was calculated based on an actual sustained multiyear reduction during the last 15 years.

The following table includes the 2018-2022 fatalities and the 2024-2026 targets.

Crash Data and Trends	2018	2019	2020	2021	2022 Prelim	2024 Target	2025 Target	2026 Target
Fatalities	58	56	63	88	81	79	77	75

Table 15: Performance Measure C-7: Number of Motorcyclist Fatalities

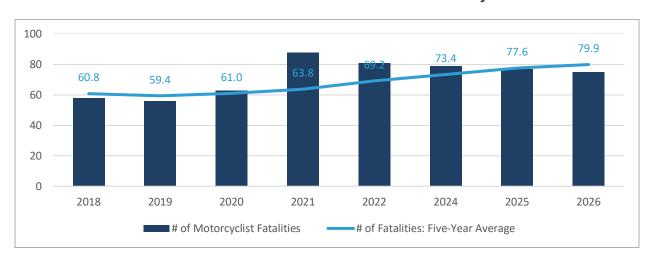


Figure 64: 2024-2026 Targets for Motorcyclist Fatalities

6.4.3. Performance Measure C-8: Number of Unhelmeted Motorcyclist Fatalities

The target for the number of unhelmeted motorcyclist fatalities for the 2024-2026 HSP were set based on historical crash trends within Nevada. Past performance measure data was reviewed, and a specific reduction of 7.6% for the 2026 target was calculated based on an actual sustained multiyear reduction during the last 15 years.

Crash Data and Trends	2018	2019	2020	2021	2022 Prelim	2024 Target	2025 Target	2026 Target
Fatalities	8	3	2	4	4	4	4	4

Table 16: Performance Measure C-8: Number of Unhelmeted Motorcyclist Fatalities



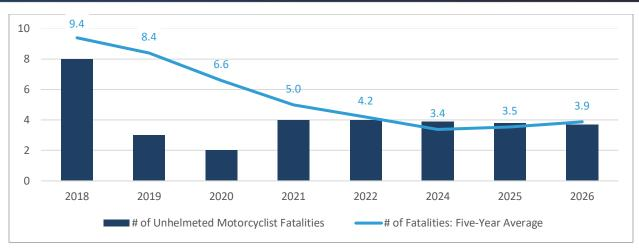


Figure 65: 2024-2026 Targets for Unhelmeted Motorcyclist Fatalities

6.4.4. Countermeasure Strategies

Strategy/MS1	Rider Education, Licensing and Training
Problem	2021 and 2022 showed a significant upward trend in fatal motorcycle crashes in Nevada, between 20 – 40% increase. Nevada data shows 47% of motorcyclists involved in fatal crashes were unlicensed.
Countermeasures	Licensing and Training Countermeasures That Work, 2020 Uniform Guidelines
Justification	Rider Education, Licensing and Training is discussed in Countermeasures That Work and Uniform Guidelines. Nevada OTS is participating in a BTSCRP study to evaluate training and licensing best practices
Target	C.7, C.8
Funding	405(f) \$150,000
Considerations	Partnerships Traffic and Citation Data State laws
Strategy/TSEP	Laws and Enforcement
Problem	Nevada data shows 47% of motorcyclists involved in fatal crashes were unlicensed. Impairment was a significant factor among motorcyclists, as was speed.
Countermeasures	Impaired Riding Enforcement Speeding and Reckless Riding Enforcement Countermeasures That Work, 2020 Uniform Guidelines
Justification	Enforcement of traffic laws requires a wholistic approach to achieve behavioral change. Motorcyclists are particularly vulnerable in high speed incidents.
Target	C.7, C.8
Funding	402 \$6,000,000.00; See Traffic Safety Enforcement Program *Note: Enforcement is not based on vehicle type but on driver behavior and includes motorcyclists.



Considerations	Impacted Locations Traffic Crash and Citation Data State Laws
Strategy/Comms	Communications and Outreach
Problem	2021 and 2022 showed a significant upward trend in fatal motorcycle crashes in Nevada, between 20 – 40% increase.
Countermeasures	Communications and Outreach
Justification	Found in Countermeasures That Work, effectiveness unknown. Justification is based on general messaging principles, social norming models, and congruence with other program areas. Also found in Uniform Guidelines. OTS takes a wholistic approach to messaging all traffic safety behaviors
Target	C.7, C.8
Funding	405(f) \$150,000
Considerations	Impacted Locations Sociodemographic Data Traffic Crash and Citation Data State Laws

Table 17: Motorcycle Countermeasure Strategies

6.5. Young Drivers

Vehicle crashes are one of the leading causes of death among teen drivers. During the period of 2017 to 2021 there were approximately 155 young driver crash fatalities and 164 young driver fatalities. This accounts for approximately 11% of Nevada's total fatalities while young drivers are just 5% of the driving population. Their inexperience and risky behavior are contributing factors to crashes and injuries roadway users. Speed accounts for 9% of the fatal crashes with young drivers, unrestrained occupants accounts for 11%, distracted driving accounts for 20% of the fatal crashes with young drivers, and impaired driving accounts for 7% of the fatal crashes for young drivers. Young driver fatalities are primarily an urban issue with 81% in Clark County (Las Vegas) The remaining 19% occurred Washoe County and other rural areas. Male drivers were reported at fault in 55% of fatal young driver crashes.

With most high Schools in Nevada not providing Driver's Education in their curriculum, the Nevada Office of Traffic Safety continues to fund several programs designed to help educate, train, and provide guidance to young drivers on the importance of safe driving behaviors before and after licensure (countermeasure 6.2.1, 6.2.2). These programs also address the importance of parental involvement in their young drivers as well as technologies that are available to monitor their teens driving. (Countermeasure 6.3.1,6.3.2) The Nevada Office of Traffic Safety will continue to work closely with Law Enforcement to help educate officers on current GDL laws to help them be able to identify and enforce laws with our young driver population and will continue to provide recommendations to the state Legislature for improvements to strengthen Nevada's current Graduated Driver Licensing (countermeasure 6.1.1).

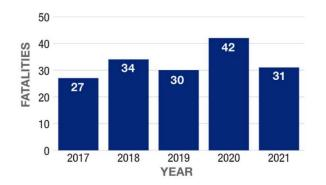


6.5.1. Description of Highway Safety Problem

A young driver crash is a crash in which at least one driver is between the ages of 15 and 20, regardless of fault. The FARS data uses the attribute "person type (PER_TYP)" in the person data file to determine if the person was the driver and "age (AGE)" in the person data file to determine the age of the driver. For this analysis, the two attribute codes that were used were "driver of a motor vehicle in transport" to indicate the person was the driver and age values of 15 to 20 to designate the specified age range. If a crash reported both attributes, the crash was deemed a fatal young driver crash.

What?

During 2017 to 2021, the number of young driver crashes and crash fatalities in Nevada generally increased. There was a total of **164 fatalities** and **155 fatal young driver crashes** during this time frame.



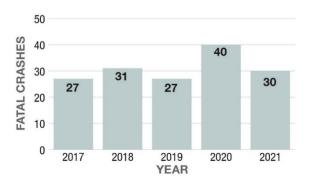


Figure 66: Young Driver Crash Fatalities in Nevada (2017-2021)

Figure 67: Fatal Young Driver Crashes in Nevada (2017-2021)

Where?

Between 2017 and 2021, 81% of young driver fatal crashes occurred on urban roadways. Clark County reported the highest number of fatal young driver crashes.

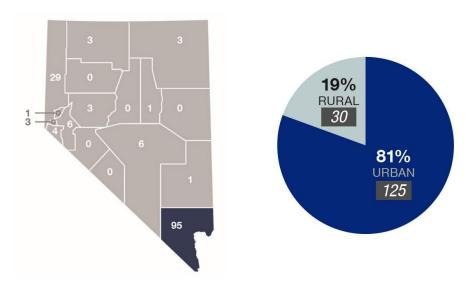


Figure 68: Fatal Young Driver Crashes in Nevada by Location (2017-2021)



Who?

Between 2017 and 2021, young males 16 to 20 years old were the highest reported age group of at-fault drivers in fatal young driver crashes.

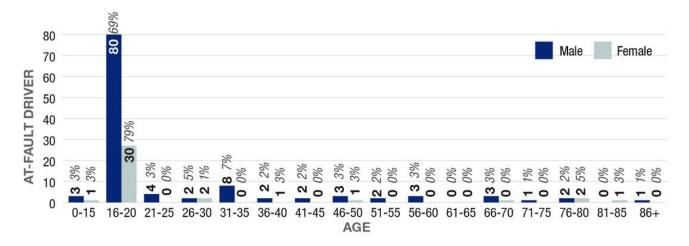


Figure 69: Age/Gender Breakdown of At-Fault Driver in Fatal Young Driver Crashes in Nevada (2017-2021)

When?

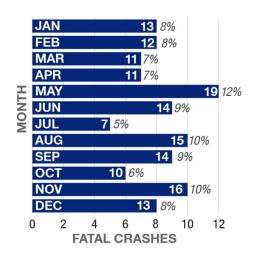


Figure 70: Fatal Young Driver Crashes in Nevada by Month of Year (2017-2021)

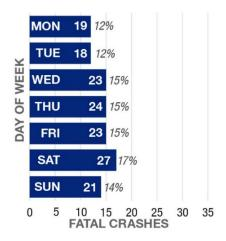


Figure 71: Fatal Young Driver Crashes in Nevada by Day of Week (2017-2021)



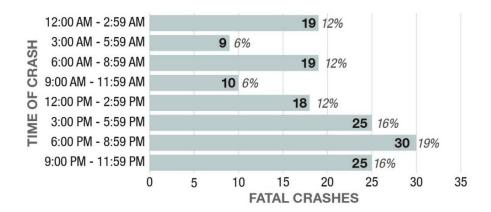


Figure 72: Fatal Young Driver Crashes in Nevada by Time of Day (2017-2021)

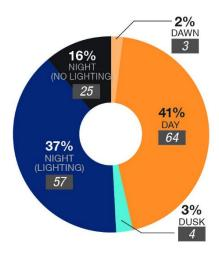


Figure 73: Fatal Young Driver Crashes in Nevada Lighting (2017-2021)

From 2017 to 2021, most reported time frame for fatal young driver crashes was 6:00 PM to 8:59 PM, totaling 19%. More than half of fatal young driver crashes took place at night in areas with and without street lighting. Saturday was the most reported day of the week for fatal young driver crashes. The most reported month of the year for fatal young driver crashes was May with 12%.

Why?

From 2017 to 2021, fatal young driver crashes most frequently involved a motor vehicle hitting another motor vehicle in an angle crash.



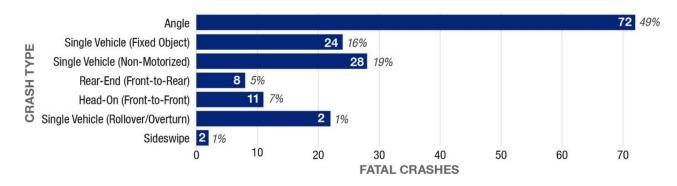


Figure 74: Fatal Young Driver Crashes in Nevada by Crash Type (2017-2021)

6.5.2. Performance Measure C-9: Number of Drivers Age 20 or Younger Involved in Fatal Crashes

The target for the number of drivers aged 20 or younger involved in fatal crashes for the 2024-2026 HSP were set based on historical crash trends within Nevada. Past performance measure data was reviewed, and a specific reduction of 7.6% for the 2026 target was calculated based on an actual sustained multiyear reduction during the last 15 years.

Crash Data and Trends	2018	2019	2020	2021	2022 Prelim	2024 Target	2025 Target	2026 Target
Fatalities	34	30	42	31	14	14	13	13
Five Year Average	35.2	33.8	34.4	32.8	30.2	26.1	22.8	17.0

Table 18: Performance Measure C-9: Number of Young Drivers Involved in Fatal Crashes

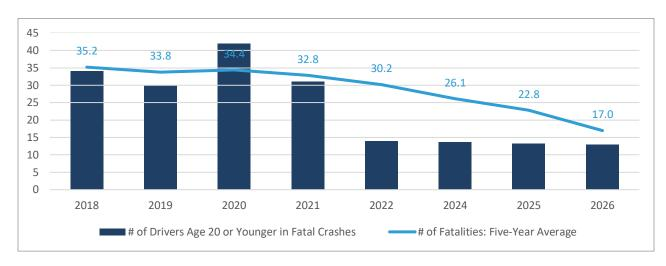


Figure 75: 2024-2026 Targets for Drivers Aged 20 or Younger in Fatal Crashes



6.5.3. Countermeasure Strategies

Strategy/YD1	School Based and Other Youth Programs
Problem	Vehicle crashes are one of the leading causes of death among teen drivers. During the period of 2016 to 2020 there were approximately 169 young driver crash fatalities. This accounts for approximately 11% of Nevada's total fatalities. Their inexperience and risky behavior are contributing factors to crashes and injuries to teen drivers. Speeding and restraint use were top contributing factors.
Countermeasures	Driver Education School Programs Countermeasures That Work, 2020 Uniform Guidelines
Justification	Recommended in Countermeasures That Work and Uniform Guidelines
Target	C.9
Funding	402: \$1,000,000.
Considerations	Solicitation of Proposals Partnerships Sociodemographic Data Traffic Crash and Citation Data State Laws
Strategy/TSEP	Laws and Enforcement
Problem	Vehicle crashes are one of the leading causes of death among teen drivers. During the period of 2016 to 2020 there were approximately 169 young driver crash fatalities. This accounts for approximately 11% of Nevada's total fatalities. Their inexperience and risky behavior are contributing factors to crashes and injuries to teen drivers. Speeding and restraint use were top contributing factors.
Countermeasures	Graduated Driver Licensing Traffic Law Enforcement Countermeasures That Work, 2020 Uniform Guidelines
Justification	Recommended in Countermeasures That Work and Uniform Guidelines
Target	C.9
Funding	402, \$6,000,000.00, See Traffic Safety Enforcement Plan *Note: Enforcement is not based on age but on driver behavior and includes young drivers.
Considerations	Solicitation of Proposals Partnerships Sociodemographic Data Traffic Crash and Citation Data State Laws
Strategy/Comms	Communications and Outreach
Problem	During the period of 2016 to 2020 there were approximately 169 young driver crash fatalities.
Countermeasures	Communications and Outreach Countermeasures That Work, 2020 Uniform Guidelines
Justification	Recommended in Countermeasures That Work and Uniform Guidelines



Target	C.9	
Funding	402, \$3,000,000.00 *Note: Young driver messaging is integrated into our Communications Program.	
Considerations	Partnerships Traffic Crash and Citation Data Sociodemographic Data	

Table 19: Young Drivers Countermeasure Strategies

6.6. Non-Motorized/Vulnerable Road Users

Between 2017-2021 vulnerable road users accounted for 25% of all fatalities in Nevada. 90% of these are in our urban communities with Clark County reporting the highest in the state. 29% of pedestrian fatalities were identified as Hispanic or Latino and Males represented 66% of pedestrian fatalities and 88% of bicycle fatalities. Substance involvement and speeding are top contributors in vulnerable road user fatalities. Between 2017-2021 Nevada's older road users represented 22% of traffic fatalities. 68% of fatal crashes involving an older driver were angle crashes and 77% are male.

Planned activities and countermeasures include: Pedestrian Safety, High-Visibility Enforcement 8.4.4, Safe Routes to School 8.2.2, Conspicuity Enhancement 8.4.3 Bicyclist Safety Promote bicycle helmets 9.3.2, Enforcement Strategies 9.3.3, Safe Routes to School 9.1.2 Older Drivers, countermeasure 7.1.2.

6.6.1. Description of Highway Safety Problem (Pedestrians)

A pedestrian fatal crash is a motor vehicle crash in which a pedestrian dies. Pedestrian crash fatalities are the total number of pedestrians killed in crashes. The FARS data uses the attribute "person type (PER_TYP)" in the person data set to determine if the person was a pedestrian and "injury severity (INJ_SEV)" to determine the level of the person's injuries. For this analysis, the two attribute codes used were "pedestrian" for the person type, and "fatal injury (K)" for injury severity. If a crash reported both attributes, the crash was deemed a fatal pedestrian crash.

What?

During 2017 to 2021, A total of **393 fatalities** and **383 fatal pedestrian crashes** occurred on Nevada roadways.

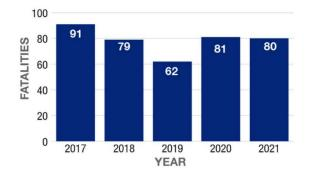


Figure 76: Pedestrian Traffic Fatalities in Nevada (2017-2021)

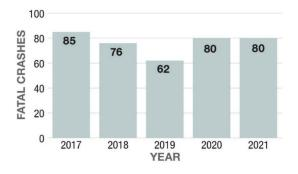


Figure 77: Fatal Pedestrian Crashes in Nevada (2017-2021)



Where?

Between 2017 and 2021, 90% of fatal pedestrian crashes occurred on urban roadways. Clark County reported the highest number of fatal pedestrian crashes in Nevada.

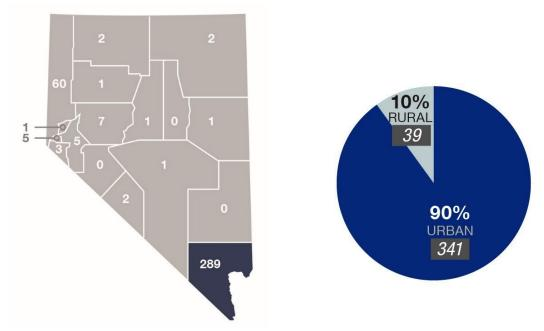


Figure 78: Fatal Pedestrian Crashes in Nevada by Location (2017-2021)

Who?

From 2017 to 2021, males age groups 51 to 55, 56-60, and 61 to 65 years old comprised the greatest number of pedestrian fatalities in Nevada.

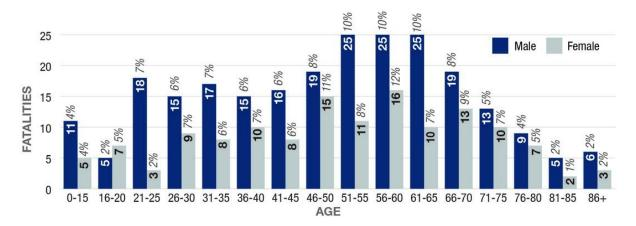


Figure 79: Age/Gender Breakdown of Pedestrian Fatalities in Nevada (2017-2021)



When?

The hours of 3:00 PM to 8:59 PM had the greatest number of fatal pedestrian crashes. From 2017 to 2021, 62% of fatal pedestrian crashes took place at night in areas with street lighting.

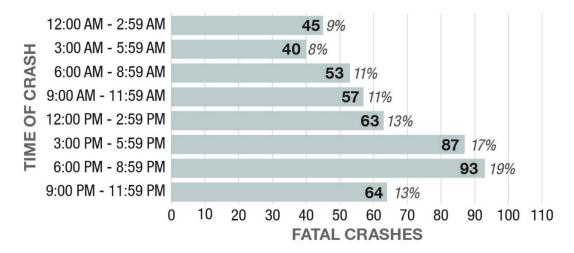


Figure 80: Fatal Pedestrian Crashes in Nevada by Time of Day (2017-2021)

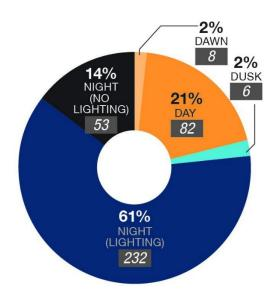
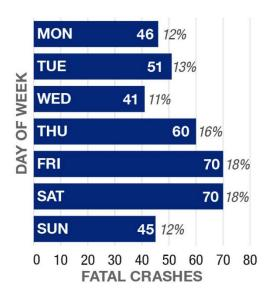


Figure 81: Lighting at Time of Fatal Pedestrian Crashes in Nevada (2017-2021)

From 2017-2021, 52% of fatal pedestrian crashes occurred from Thursday to Saturday. More pedestrian fatal crashes occurred in January than any other month during this time frame.







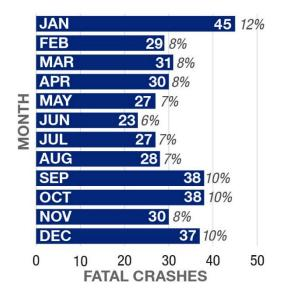


Figure 83: Fatal Pedestrian Crashes in Nevada by Month of Year (2017-2021)

Why?

Sixty-one percent of fatal pedestrian crashes took place on the roadway, not at a designated intersection.

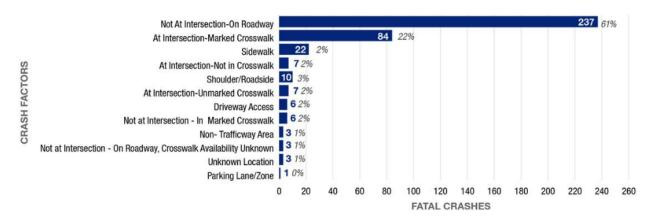


Figure 84: Pedestrian Fatal Crashes in Nevada by Crash Factors (2017-2021)

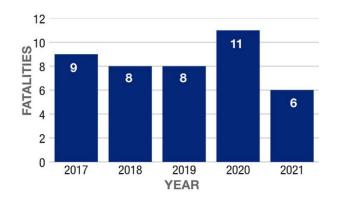
6.6.2. Description of Highway Safety Problems (Bicyclists)

A fatal bicycle crash is a motor vehicle crash in which a bicyclist is killed. Bicycle crash fatalities are the total number of bicyclists who died in a crash. The FARS data uses the attribute "person type (PER_TYP)" in the person data file to determine if the person was a cyclist, and "injury severity (INJ_SEV)" to determine the level of the person's injuries. For this analysis, three attribute codes were used: "bicyclist" and "other cyclist" for person type and "fatal injury (K)" for injury severity. If a crash reported either "bicyclist" or "other cyclist" and a "fatal injury (K)," the crash was deemed a fatal bicycle crash.



What?

Between 2017 and 2021, there were **42 fatalities** and **38 fatal bicycle crashes** on Nevada roadways.



10 FATAL CRASHES 8 8 8 6 7 6 2 0 2017 2018 2019 2020 2021 YEAR

Figure 85: Bicycle Traffic Fatalities in Nevada (2017-2021)

Figure 86: Fatal Bicycle Crashes in Nevada (2017-2021)

Where?

Between 2017 and 2021, 95% of fatal bicycle crashes occurred on urban roadways. Clark County reported the highest number of fatal bicycle crashes in Nevada.

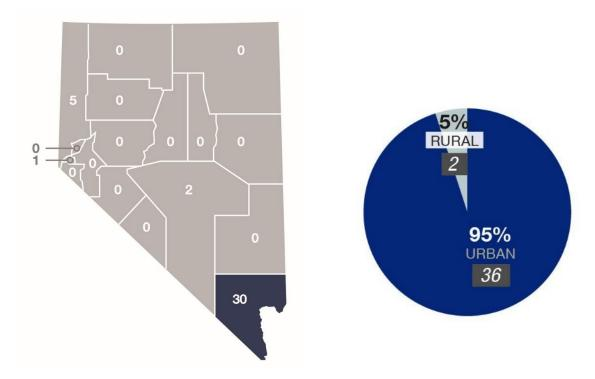


Figure 87: Fatal Bicycle Crashes in Nevada by Location (2017-2021)



Who?

From 2017 and 2021, males ages 51 to 55 comprised the largest number of bicycle fatalities in Nevada.

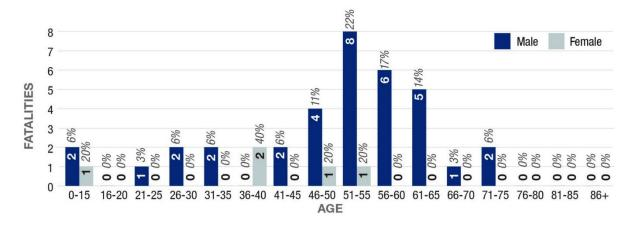


Figure 88: Age/Gender Breakdown of Bicycle Fatalities in Nevada (2017-2021)

When?

From 2017 to 2021, 24% of fatal bicycle crashes occurred between the hours of 6:00 PM and 8:59 PM. Fifty-eight percent of fatal bicycle crashes occurred during daylight hours.

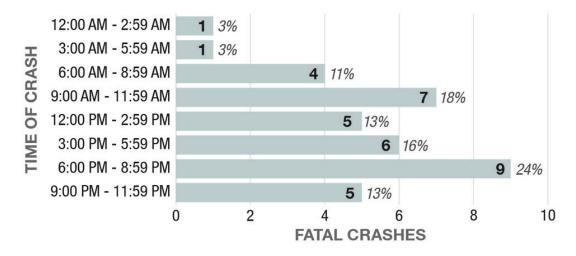


Figure 89: Fatal Bicycle Crashes in Nevada by Time of Day (2017-2021)



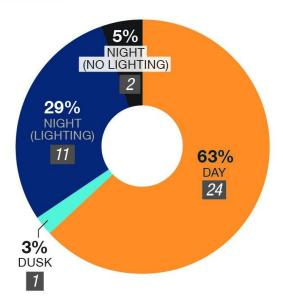


Figure 90: Lighting at Time of Fatal Bicycle Crashes in Nevada (2017-2021)

Seventy-three percent of fatal bicycle crashes occurred on Friday, Saturday, Sunday, and Monday. October and November were the highest reported months for fatal bicycle crashes, totaling 26% of all crashes.

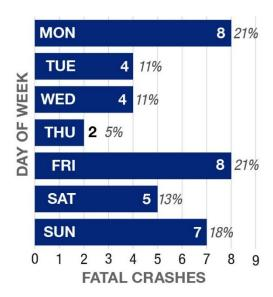


Figure 91: Fatal Bicycle Crashes in Nevada by Day of Week (2017-2021)

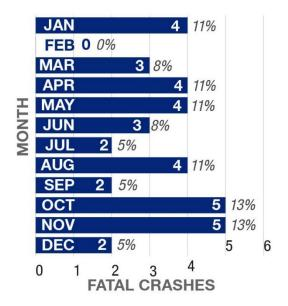


Figure 92: Fatal Bicycle Crashes in Nevada by Month of Year (2017-2021)



Why?

From 2017 to 2021, the facility type that resulted in the most fatal bicycle crashes was "not at an intersection, on the roadway."

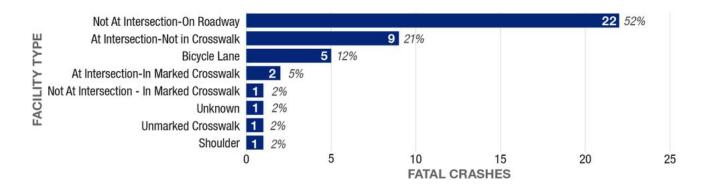


Figure 93: Bicycle Fatal Crashes in Nevada by Crash Factors (2017-2021)

6.6.3. Performance Measure C-10: Pedestrian Fatalities

The target for the number of pedestrian fatalities for the 2024-2026 HSP were set based on historical crash trends within Nevada. Past performance measure data was reviewed, and a specific reduction of 7.6% for the 2026 target was calculated based on an actual sustained multiyear reduction during the last 15 years.

The following table includes the 2018-2022 fatalities and the 2024-2026 targets.

Crash Data and Trends	2018	2019	2020	2021	2022 Prelim	2024 Target	2025 Target	2026 Target
Fatalities	79	62	81	80	88	86	84	81

Table 20: Performance Measure C-10: Number of Pedestrian Fatalities

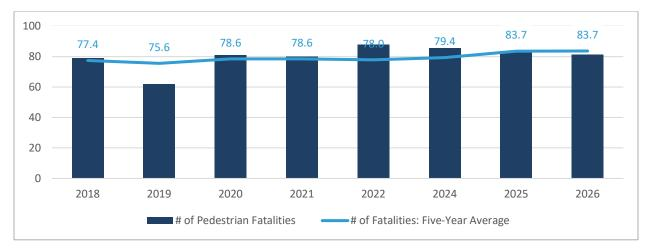


Figure 94: 2024-2026 Targets for Pedestrian Fatalities



6.6.4. Performance Measure C-11: Bicyclist Fatalities

The target for the number of bicyclist fatalities

The target for child passenger safety for the 2024-2026 HSP were set based on historical crash trends within Nevada. Past performance measure data was reviewed, and a specific reduction of 7.6% for the 2026 target was calculated based on an actual sustained multiyear reduction during the last 15 years.

The following table includes the 2018-2022 fatalities and the 2024-2026 targets.

Crash Data and Trends	2018	2019	2020	2021	2022 Prelim	2024 Target	2025 Target	2026 Target
Fatalities	8	8	11	6	14	14	13	13

Table 21: Performance Measure C-11: Number of Bicyclist Fatalities

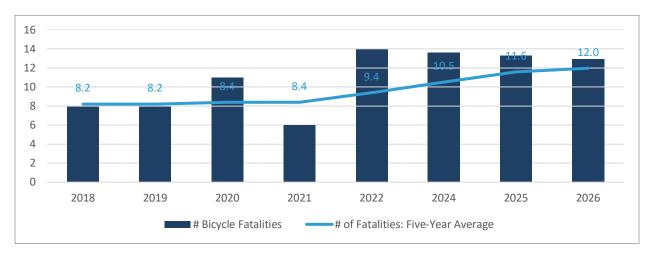


Figure 95: 2024-2026 Targets for Bicyclist Fatalities



6.6.5. Countermeasure Strategies

04::-4/TOED	Laws and Enforcement
Strategy/TSEP	Laws and Enforcement
Problem	Twenty-nine percent of Nevada's traffic fatalities include a pedestrian or bicyclist.
Countermeasures	High Visibility Enforcement for Vulnerable Road User Safety Countermeasures That Work, 2020
Justification	Recommended in Countermeasures That Work and Uniform Guidelines
Target	C.10, C.11
Funding	402: \$500,000.00. *Note: VRU traffic safety enforcement is integrated into all enforcement programs. See Traffic Safety Enforcement Program
Considerations	State Laws Impacted Locations Affected Communities Partnerships
Strategy/VRU1	Education, Prevention, and Intervention
Problem	Twenty-nine percent of Nevada's traffic fatalities include a pedestrian or bicyclist. Twenty-two percent of fatal crashes include someone over the age of 65.
Countermeasures	Community Based Programs for Vulnerable Road Users including Bicyclists, Pedestrians, micro-Mobility Users, Older Drivers. Education, Share the Road Awareness, Conspicuity Enhancement, Skills Training, Helmet Use, School-based Programs. Countermeasures That Work, 2020
Justification	Recommended in Countermeasures That Work and Uniform Guidelines
Target	C.10, C.11
Funding	402: \$500,000.00; 405(g): \$150,000.00
Considerations	Sociodemographic Data Impacted Locations Affected Communities Partnerships Traffic Crash Data Solicitation of Proposals
Strategy/Comms	Communications and Outreach
Problem	Twenty-nine percent of Nevada's traffic fatalities include a pedestrian or bicyclist. Twenty-two percent of fatal crashes include someone over the age of 65.
Countermeasures	Communications and Outreach
Justification	Recommended in Countermeasures That Work and Uniform Guidelines
Target	C.10, C.11
Funding	402: \$3,000,000.00. Note: Vulnerable Road User education/communications are part of the comprehensive communications program.
Considerations	Sociodemographic Data Traffic Crash Data Affected Communities

Table 22: Bicyclists Countermeasure Strategies



6.7. Distracted Driving

Distracted Driving continues to be a high-focus concern for the Nevada Office of Traffic Safety. During the period of 2017 to 2021 there were approximately 53 fatalities and 52 fatal distracted driving crashes in Nevada. Between 2017 and 2021, approximately 50% of fatal distracted driving crashes occurred on rural roadways with Clark County reporting the highest. Male drivers ages 21-25 were the largest reported group of at-fault drivers in fatal distracted driving crashes at 12%. The most common collision type in a fatal distracted driving crash was a sideswipe (same direction) and single vehicle crash.

The Nevada Office of Traffic Safety focuses on eliminating distracted driving fatalities and serious injury crashes through education, communications, and High Visibility Enforcement (HVE). With drivers ages 21-25 as the largest group of at fault drivers in fatal distracted driving crashes, the Nevada Office of Traffic Safety recognizes the importance of a strong Graduated Driver License (GDL) and provides recommendations to Legislature for such changes to strengthen the current law. These changes are a proven measure to reduce young driver crashes and injuries (countermeasure 4.1.1). The Nevada Office of Traffic Safety continues to fund programs on distracted driving that currently focus on the young driver population but will be expanding to all driver population with communications and outreach programs (countermeasure 4.2.1) The Nevada Office of Traffic Safety appropriates funding for the Joining Forces Program that works with law enforcement agencies to conduct High Visibility Enforcement (HVE) to help educate and enforce distracted driving laws with the motoring public (countermeasure 4.1.3).

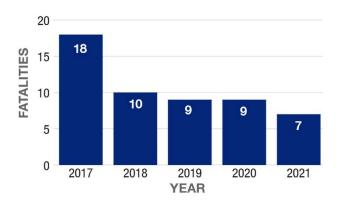
6.7.1. Description of Highway Safety Problem

A distracted driving crash is a crash in which the driver of a motor vehicle involved in a fatal crash was distracted, and this contributed to the crash. The FARS data uses the attribute "driver distracted by (MDRDSTRD)" in the distracted (DISTRACT) data file to indicate what distracted the driver. For this analysis, all attribute codes for the attribute "driver distracted by" were used with the exception of "not distracted," "no driver present/unknown if driver present," "not reported," and "unknown if distracted." The other 19 attribute codes cover a range of situations and activities such as: "while talking or listening to cellular phone," "eating or drinking," "careless/inattentive," etc. If a crash reported any of the 24 attribute codes, the crash was deemed a distracted driving crash. It is likely the number of recorded distracted driving crashes is much less than the actual number of distracted driving crashes due to the difficulty of a police officer being able to confirm a driver was distracted when they arrive at the crash scene.

What?

Between 2017 and 2021, a total of **53 fatalities** and **52 fatal distracted driving crashes** occurred in Nevada.







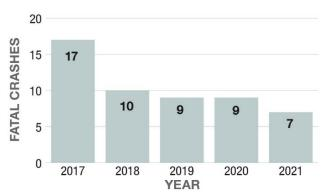


Figure 97: Fatal Distracted Driving Crashes in Nevada (2017-2021)

Where?

Between 2017 and 2021, 50% of fatal distracted driving crashes occurred on rural roadways. Clark County reported the greatest number of fatal distracted driving crashes in Nevada.

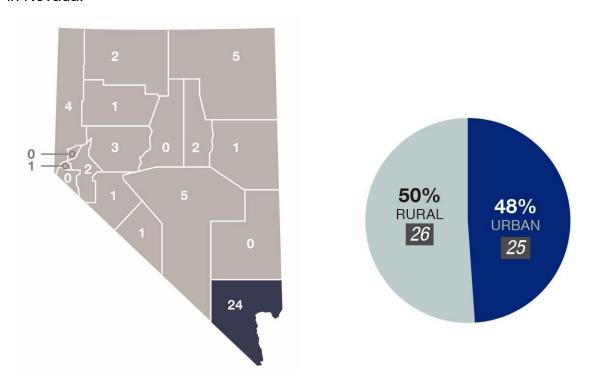


Figure 98: Fatal Distracted Driving Crashes in Nevada by Location (2017-2021)



Who?

From 2017 to 2021, males ages 21-25 were the largest reported age groups of at-fault drivers in fatal distracted driving crashes in Nevada.

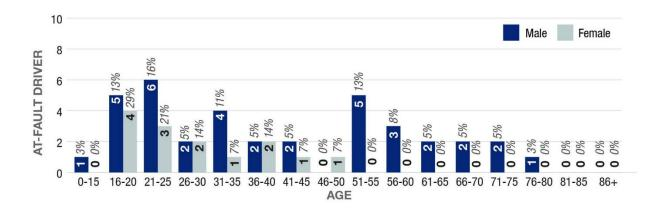
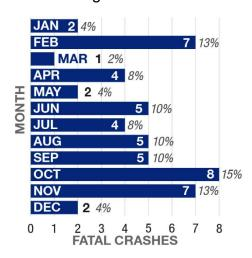


Figure 99: Age/Gender Breakdown of At-Fault Drivers in Fatal Distracted Driving Crashes in Nevada (2017-2021)

When?

The most commonly reported time frames for fatal distracted driving crashes were 6:00 AM to 8:59 AM, and 12:00 PM to 2:59 PM, each with 19% of all fatal distracted driving crashes. 58% of fatal distracted driving crashes occurred during the day.

Between 2017 and 2021, the most reported day of the week for fatal distracted driving crashes was Sunday. October was the highest reported month of the year for fatal distracted driving crashes.





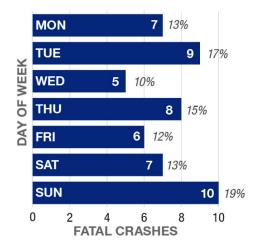


Figure 101: Fatal Distracted Driving Crashes in Nevada by Day of Week (2017-2021)



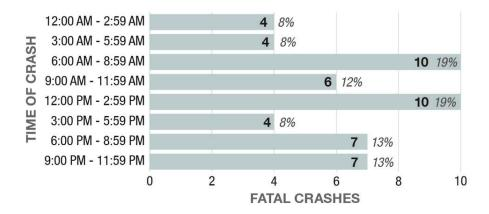


Figure 102: Fatal Distracted Driving Crashes in Nevada by Time of Day (2017-2021)

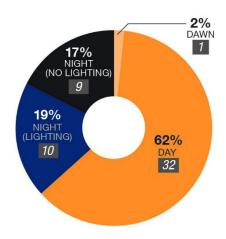


Figure 103: Lighting at Time of Fatal Distracted Driving Crashes in Nevada (2017-2021)

Why?

From 2017 to 2021, sideswipe (same direction) and single vehicle crash types were reported more often than all other crash types in distracted driving crashes.

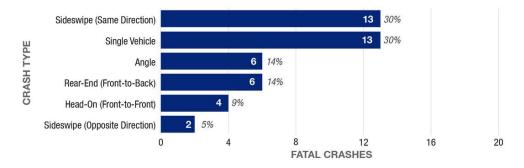


Figure 104: Fatal Distracted Driving Crashes in Nevada by Crash Type (2017-2021)



6.7.2. Performance Measure A-2: Number of Traffic Fatalities Reported as Distracted Driving

The target for the number of traffic fatalities reported as distracted driving for the 2024-2026 HSP were set based on historical crash trends within Nevada. Past performance measure data was reviewed, and a specific reduction of 7.6% for the 2026 target was calculated based on an actual sustained multiyear reduction during the last 15 years.

The following table includes the 2018-2022 fatalities and the 2024-2026 targets.

Crash Data and Trends	2018	2019	2020	2021	2022 Prelim	2024 Target	2025 Target	2026 Target
Fatalities	8	3	2	4	2	2	2	2

Table 23: Performance Measure A-2: Distracted Driving Fatalities

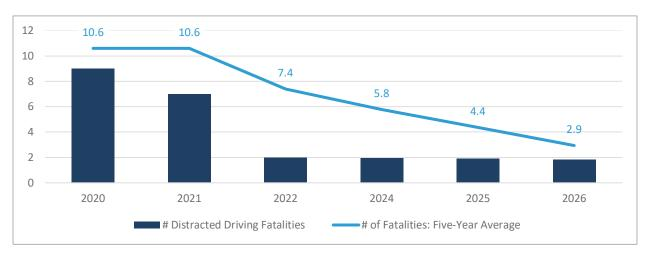


Figure 105: 2024-2026 Targets for Distracted Driving Fatalities



6.7.3. Countermeasure Strategies

Strategy/TSEP	Laws and Enforcement
Problem	Eighteen thousand Distracted Driving citations are written each in year in Nevada, representing 7-8% of all citations. Distracted Driving crash data is underreported due to lack of self-reported information of driver or user behavior prior to crash.
Countermeasures	Cell Phone Laws High Visibility Enforcement Countermeasures That Work, 2020
Justification	Recommended in Countermeasures That Work
Target	A.2
Funding	402: \$1,000,000.00
Considerations	Sociodemographic Data Traffic and Citation Data Partnerships
Strategy/Comms	Communications and Outreach
Problem	Eighteen thousand Distracted Driving citations are written each in year in Nevada, representing 7-8% of all citations. Distracted Driving crash data is underreported due to lack of self-reported information of driver or user behavior prior to crash.
Countermeasures	Communications and Outreach
Justification	Found in Countermeasures That Work, effectiveness unknown. Justification is based on general messaging principles, social norming models, and congruence with other program areas
Target	A.2
Funding	402: \$3,000,000.00
Considerations	Sociodemographic Data Traffic and Citation Data
Strategy/YD1	School Based and Other Youth Programs
Problem	From 2017 to 2021, males ages 21-25 were the largest reported age groups of at-fault drivers in fatal distracted driving crashes in Nevada. Reaching younger drivers with education and information on the dangers of distracted driving is important, with school-based programs being the most effective way to engage with a younger population.
Countermeasures	School Based Programs Countermeasures That Work Uniform Guidelines
Justification	Communications and outreach on cell phone and other distractions is found in Countermeasures That Work within Distracted Driving and Young Drivers sections (GDL Cell Phone Restrictions)
Target	C.1, C.2, A.2
Funding	402: \$500,000.00
Considerations	Solicitation of Proposals Partnerships

Table 24: Distracted Driving Countermeasure Strategies



6.8. Communications and Outreach (Media)

OTS and many other Nevada agencies work together year-round to make Nevada's roadways safe. However, in 2022, an estimated 396 people were killed on public roads. Many of these deaths can be directly traced to people choosing to not practice specific safety-driven behaviors while occupying the roadways. Threats to public safety on the road are still present today and are evolving with time and culture. Therefore, the public must be educated about the dangers and virtues of making the right choices on the roadways now more than ever. Communications, training, education, and media are supportive of all program areas and are adapted to meet highway safety needs.

The goal of **Zero Fatalities** is to raise awareness of the need to change poor driver behavior and educate the motoring public, pedestrians, and bicyclists on safe driving behaviors. OTS will develop and publish behavior-altering messaging that addresses impaired driving, seat belt usage, pedestrian safety, motorcycle safety, distracted driving, and other critical behaviors to establish a downward trend in fatalities and serious injuries. All messaging is a part of and supports the State's Zero Fatalities mission and messaging designed to educate road users and eliminate serious injuries and fatalities in Nevada.

OTS also works with SHSP partners and other traffic safety advocates to saturate the media with educational, life-changing, effective traffic safety messaging that supports Nevada's HSP and SHSP strategies.

Zero Fatalities Survey

Annually, the Zero Fatalities program conducts a public awareness survey to measure levels of awareness, impact, and effectiveness of Zero Fatalities messaging, as well as the public's level of education regarding traffic laws. This valuable data helps identify where the Zero Fatalities program needs to focus future campaign efforts and policy initiatives.

Nevada Traffic Safety Summit

NDOT and DPS host the annual Nevada Traffic Safety Summit, which brings together transportation agencies, law enforcement, and other safety partners to discuss the latest traffic safety trends and implement strategies and programs to help save lives on Nevada roadways.

The purpose of these efforts is to raise awareness of critical traffic safety issues (2024-2026 Triennial HSP Performance Measures 1-14) and the need to change risky driver behavior. OTS will coordinate targeted and effective public information campaigns that may address impaired driving, seat belt usage, pedestrian safety, motorcycle safety, distracted driving, and other problematic driving behaviors to eliminate fatalities and serious injuries. All campaigns are part of and support the State's Zero Fatalities mission.

OTS will strive to accomplish specific and measurable objectives related to safety marketing during the 2024-2026 HSP performance period. The overarching goal is to educate the public about roadway safety while increasing awareness of coordinated campaigns and messages to create a positive change in safety-related behaviors on Nevada's roadways, specifically:



- Increase or maintain seat belt usage in the observational survey
- Reduce impaired driving crashes and fatalities
- Reduce pedestrian fatalities
- Effectively reach and educate drivers, motorcyclists, and pedestrians through highimpact and engaging media channels

Traffic safety is a daily issue, where one event can change the course of conversation. The communication program will balance a strategic focus on supporting behavioral areas of emphasis for the year, with ongoing efforts that support all behaviors by:

- Maintaining high awareness of the Zero Fatalities brand, building on the baseline in place.
- Increasing public education and awareness of safe driving behaviors for motorists.
- Driving positive behavioral change that will result in a decrease in the total number of fatalities.
- Sharing campaign information with existing partners to support shared initiatives and increase effectiveness.
- Forging new and mutually beneficial partner relationships that will contribute to a culture of traffic and community safety.
- Developing and growing a diverse network of organizations committed to the shared goal of zero fatalities by supporting community safety, public health, wellbeing, and risk reduction.
- Collaborating with partners to increase education and encouraging behavioral change, helping to build a culture of traffic safety in Nevada and continually striving to eliminate fatalities and serious injuries on our roadways.
- Providing opportunities for organizations to receive updated traffic safety training, focusing on the key factors contributing to crashes (e.g., impaired driving, occupant protection, pedestrian safety, distracted driving, and intersection safety).
- The "Always On" approach will leverage an integrated mix of paid, earned, owned, partnerships to support initiatives. Some behaviors, such as impaired driving and speeding, will receive paid media, while others (bicycle safety, distracted driving, pedestrian safety, occupant protection, motorcycle safety, and intersection safety) will receive coverage via owned and earned channels.



6.8.1. Countermeasure Strategies

Strategy/Comms	Communications and Outreach All Programs
Problem	Fatal and serious injury crashes increased significantly in Nevada in years 2020-2022. Nevada OTS co-sponsors a comprehensive traffic safety education and outreach program with Nevada DOT and other partners, that addresses all traffic safety behavioral issues.
Countermeasures	Communications and Outreach Countermeasures That Work, 2020 Uniform Guidelines
Justification	Communications, Education and Outreach are discussed throughout Countermeasures That Work and Uniform Guidelines. Creating behavioral change requires communicating information, establishing social norms for safe behavior, and creating awareness of safety risks.
Target	All Targets
Funding	402: \$3,000.000.00; 405(d) \$3,000,000.00
Considerations	Traffic Crash and Citation Data Affected Communities Sociodemographic Data Partnerships Laws
Strategy/PPE	Public Engagement/HSP Planning
Problem	Fatal and serious injury crashes increased significantly in Nevada in
	years 2020-2022. Nevada OTS co-sponsors a comprehensive traffic safety education and outreach program with Nevada DOT and other partners, that addresses all traffic safety behavioral issues.
Countermeasures	years 2020-2022. Nevada OTS co-sponsors a comprehensive traffic safety education and outreach program with Nevada DOT and
Countermeasures Justification	years 2020-2022. Nevada OTS co-sponsors a comprehensive traffic safety education and outreach program with Nevada DOT and other partners, that addresses all traffic safety behavioral issues. Communications and Outreach Countermeasures That Work, 2020
	years 2020-2022. Nevada OTS co-sponsors a comprehensive traffic safety education and outreach program with Nevada DOT and other partners, that addresses all traffic safety behavioral issues. Communications and Outreach Countermeasures That Work, 2020 Uniform Guidelines Communications, Education and Outreach are discussed throughout Countermeasures That Work and Uniform Guidelines. Creating behavioral change requires communicating information, establishing social norms for safe behavior, and creating awareness of safety
Justification	years 2020-2022. Nevada OTS co-sponsors a comprehensive traffic safety education and outreach program with Nevada DOT and other partners, that addresses all traffic safety behavioral issues. Communications and Outreach Countermeasures That Work, 2020 Uniform Guidelines Communications, Education and Outreach are discussed throughout Countermeasures That Work and Uniform Guidelines. Creating behavioral change requires communicating information, establishing social norms for safe behavior, and creating awareness of safety risks.

Table 25: Distracted Driving Countermeasure Strategies



6.9. Traffic Records

In support of Nevada's HSP and SHSP, there is a focus on improving data quality attributes for the primary data components. This allows for more effective use of existing traffic records to target strategies that reduce serious injuries and traffic fatalities. The following are the primary data components and primary data quality attributes:

Six Primary Data Components:

- Crash
- Driver
- Vehicle
- Roadway
- Citation/Adjudication
- EMS/Injury Surveillance

Six Primary Data Quality Attributes:

- Timeliness
- Accuracy
- Completeness
- Uniformity
- Integration
- Accessibility

Nevada is making improvements on all data components and attributes. The current effort is focused on implementing recommendations from the 2021 Traffic Records Program Self-Assessment.

Challenges and associated efforts will continue to focus on the recommendations provided in the Traffic Records Program Self-Assessment. Focus areas of Nevada's traffic records program are timeliness, completeness, and integration with trauma data and other available data sets. Additionally, crash data quality improvements to accuracy and uniformity within the statewide electronic crash/citation reporting system is underway. Improvements are also being made to improve the completeness of the data and integration of the trauma data. Nevada will apply for Section 1906 Racial Profiling grant funds to initiate data collection and analysis of race and ethnicity information in traffic stops.

Nevada will apply for Section 1906 Racial Profiling Data Collection grant funds to support a statewide implementation of data collection, analysis, and reporting of traffic stop data that includes race/ethnicity, traffic stop outcomes, and other pertinent data. The University of Nevada, Las Vegas (UNLV) is leading the project and is basing their model on successful examples in Connecticut and Oregon. This effort is further enhanced by the passage of Senate Bill 236 in the 2021 Legislative Session, which requires collection of this information.



The following table describes the performance measures and the 2024-2026 targets for Traffic Records.

2023 Annual Performance Measures	2023 Base Value	2024 Target Value	2025 Target Value	2026 Target Value
Performance Measure 1: Percentage of Geolocated Crash Data within the Enforcement Mobile	42.6%	45%	50%	55%
Performance Measure 2: Percentage of Geolocated Crash Data within NDOT Crash Database	90.7%	91%	92%	93%
Performance Measure 3: Number and Percent of Citations that Include Valid Race and/or Ethnicity Information	99.0%	99.2%	99.4%	99.6%

 Table 26:
 Traffic Records Performance Measures



6.9.1. Countermeasure Strategies

Strategy/TR1	Data Accuracy, Completeness and Uniformity
Problem	Through March 2023, only 42.6% of the crash reports entered into Enforcement Mobile were geolocated and 57.4% were not, leading to data integration and accessibility issues
Countermeasures	Location tool for use within e-crash that geolocates crashes accurately and in a uniform manner
Justification	Recommended in Uniform Guidelines
Target	PM-1
Funding	405c: \$3,000,000.00, 402: \$200,000.00
Considerations	Solicitation of Proposals and Partnerships Issues Identified in Assessments, Evaluations, etc. Practical Application User Needs Laws
Strategy/TR2	Data Accuracy, Completeness and Uniformity
Problem	Through March 2023, only 90.7% of the crash reports in the NDOT crash database were geolocated and 9.3% were not, leading to data integration and accessibility issues.
Countermeasures	Standard process that geolocates crashes based on road name, intersection and offset accurately and in a uniform manner.
Justification	Recommended in Uniform Guidelines
Target	PM-2
Funding	405c: \$3,000,000.00, Other (NDOT)
Considerations	Solicitation of Proposals and Partnerships Issues Identified in Assessments, Evaluations, etc. Practical Application User Needs Laws
Strategy/TR3	Data Accuracy, Completeness and Uniformity
Problem	Per SB 236 from the 2021 Nevada Legislative Session race/ethnicity data must be collected for all traffic stops and reported to the Department of Public Safety and that data is not currently collected on all 100% of citations.
Countermeasures	Implementation of Racial Profiling Data Collection Program
Justification	NHTSA approved 1906 grant program
Target	PM-3
Funding	1906 \$2,500,000.00
Considerations	Sociodemographic Data Traffic citation information Affected Communities Solicitation for Proposals and Partnerships

Table 27: Traffic Records Countermeasure Strategies



6.10. Evidence-Based Traffic Safety Enforcement Program

The Nevada Traffic Safety Enforcement Program (TSEP) includes frequent review of traffic data at a statewide and local level to inform funding and deployment of High-Visibility Enforcement (HVE). Extensive data resources are provided to law enforcement agencies, in addition to their own traffic data, including an annual Traffic Safety Crash Facts publication. Each HVE event is completed through the Joining Forces Program and complimented by additional law enforcement agency grants. Joining Forces is an evidence-based traffic safety enforcement program which has been successful in enhancing traffic safety through all program areas. In the fiscal year 2023, 30 agencies participated in this program. The efforts of multiple law enforcement officers in a specific location for a set period of time amplifies the effectiveness of HVE and reduces dangerous driving behaviors, crashes, injuries and fatalities. Using crash and citation data and agency knowledge of high incident locations, the Office of Traffic Safety (OTS) engages and funds Nevada law enforcement agencies to conduct HVE events throughout the state. A set calendar of events supporting NHTSA's national campaigns is created and provides law enforcement a focus for HVE.

- Nevada's largest urban county, Clark County located in the southern portion of the state represents the highest percent of fatalities 64.81% in 2022 (FARS 2023).
 Clark County also ranks in the top 50 counties in the country with the highest fatalities. (Our Nation's Roadway Safety Crisis data)
- In the rural areas Nye County which has a fatality percentage of 3.04%, it has been
 designated as one of NHTSA's target areas with high fatality to population rate,
 one of Nevada's Disadvantaged Communities and in 2019 a high risk factor in
 community resilience estimates for equity & disasters. In 2020 Nevada Diversity
 Index was at 68.8%. (Our Nation's Roadway Safety Crisis data)
- 52% of traffic citations in Nevada were speed related. Additionally, 34% of those were for driving over the state's maximum speed limit of 80 MPH. (UNLV, The Traffic Safety Research Group at the Kerkorian School of Medicine)
- In Nevada, five percent of all traffic citations were for distracted driving, which
 includes handheld cellphones, drivers illegally viewing a TV receiver, and
 inattentive driving. (UNLV, The Traffic Safety Research Group at the Kerkorian
 School of Medicine)

6.10.1. Deployment of Resources

High-visibility activities to increase public awareness and decrease crashes may include checkpoints, saturation patrols, and Selective Traffic Enforcement Programs (STEP).

STEP enforcement partners meet with the Office of Traffic Safety STEP Program Manager annually at the beginning of the program year to plan the calendar of enforcement events. Quarterly meetings are held in each region of the state to review procedures, discuss emerging issues, and analyze citation data from enforcements. Interagency coordination is required for each event to maximize visibility and effectiveness. Each agency is also required to submit a press release to local media.



Now included in the TSEP program are Driver and Officer Safety Education and Roadside Safety for first responders and others.

6.10.2. National Mobilizations and High Visibility Enforcement

Nevada shall implement activities in support of national highway safety goals to reduce motor-vehicle-related fatalities that also reflect the primary data-related crash factors within the State, as identified by the State highway safety planning process, including participation in the national high-visibility law enforcement mobilizations in accordance with 23 U.S.C. 404.

The planned high-visibility enforcement strategies to support the national mobilizations shall include not less than three mobilization campaigns in each fiscal year to reduce alcohol-impaired or drug-impaired operation of motor vehicles and increase use of seatbelts by occupants of motor vehicles. This is achieved through Nevada's comprehensive statewide HVE program Joining Forces which requires law enforcement agencies to participate in three mandatory events per year, a mobilization which coincides with *Click it or Ticket* (*CIOT*), and two Impaired Driving mobilizations.

Traffic safety enforcement is listed and used throughout Nevada's program areas as an effective countermeasure to unsafe driving behavior.

6.10.3. Community Engagement

As an integral part of the Nevada Traffic Safety Enforcement Program the OTS will encourage law enforcement agencies to continue and further enhance community collaboration within their jurisdiction to increase public safety, and data collection and analysis to ensure transparency, identity disparities in traffic enforcement, and inform traffic enforcement policies, procedures, and activities.

6.10.4. Countermeasure Strategies

Strategy/TSEP	Enforcement and LE Training
Problem	Unsafe and/or illegal driving and road use behaviors contribute to traffic fatalities in Nevada
Countermeasures	High Visibility Enforcement/Saturation Enforcement Integrated Enforcement Countermeasures That Work, 2020 Uniform Guidance
Justification	Recommended in Countermeasures That Work, Uniform Guidelines
Target	All Targets
Funding	402 \$6,000,000.00, 405(d)/164 \$6,500,000.00; 405(g), \$250,000.00, 405(h) \$250,000.00
Considerations	Traffic Crash and Citation Data Laws Impacted Location Partnerships Solicitation of Proposals



Strategy/Comms	Communications and Outreach
Problem	Unsafe and/or illegal driving and road use behaviors contribute to traffic fatalities in Nevada
	Communications and Outreach
Countermeasures	Countermeasures That Work, 2020
	Uniform Guidelines
Justification	Required component of HVE, NHTSA regulations, Countermeasures That Work, Uniform Guidelines
Target	All Targets
Funding	402: \$3,000,000.00 See Communications and Outreach Program
Considerations	Laws NHTSA Requirements

 Table 28:
 TSEP Countermeasure Strategies

6.11. Program Management and HSP/PPE Planning (P&A)

6.11.1. Countermeasure Strategies

Strategy/PPE	Public Engagement Planning
Problem	395 people killed in roadway crashes in 2022; this is the highest number in a decade.
Countermeasures	Program Management, HSP Planning, Communications and Outreach
Justification	Countermeasures That Work
Target	All Targets
Funding	402(P&A): \$250,000.00
Considerations	Traffic Crash and Citation Data Socioeconomic Data Affected Communities NHTSA Requirements Partnerships Program Support
Strategy/PM	Program Management All Programs
Problem	From 2016 – 2020 1,590 people were killed in traffic crashes in Nevada
Countermeasures	Program Management Uniform Guidelines CFR 1300 Bipartisan Infrastructure Law
Justification	Recommended in Countermeasures That Work, Uniform Guidelines
Target	All Targets
Funding	402: \$5,500,000
Considerations	Traffic Crash and Citation Data Laws NHTSA requirements Affected Communities Impacted Locations

 Table 29:
 Other Program Countermeasure Strategies



7. Legislative Initiatives

The NVACTS put forward six policy priorities for legislative consideration in 2023, however, it appears none of those recommendations will see adoption in law. Policy Priorities can be found on the NVACTS page here: Nevada Advisory Committee on Traffic Safety - Zero Fatalities (zerofatalitiesnv.com). The OTS continues to work with policy makers to identify and address state and local policy to improve traffic safety.



8. Public Participation and Engagement Planning (1300.11(2)(i)

Nevada OTS incorporates public participation, outreach, intentional engagement, and feedback and evaluation as an integral part of its Highway Safety Planning, program development, and project funding and has been analyzing sociodemographic data and how it relates to traffic fatalities. The Racial Equity in Traffic Fatalities in Nevada Fact Sheet is included in **Attachment D**.

OTS Program Managers are actively engaged, alongside partners, stakeholders and community members and are embedded in traffic safety programs and services from working with young drivers, to attending community meetings and events, to hosting workshops, trainings, and listening sessions. Recent examples of activities that provide feedback opportunities, include:

- Presentations and discussions with young drivers throughout Nevada high schools, private schools, juvenile services programs, vocational programs for young people, court ordered services and foster programs. All presentations include before-and-after knowledge surveys and feedback sessions with attendees.
- Partnership and participation in multiple child passenger safety and vehicle occupant protection events throughout the state. These events actively engage community members who need these services, often in underserved and rural communities, and provide OTS staff with community connections.
- Frequent attendance at community planning meetings and engagement with community-based groups such as local vision zero programs, neighborhood redevelopment meetings, city or county planning meetings, and advocacy groups.

Nevada OTS has an open and accessible HSP planning and development process, utilizing an RFP mechanism that has been simplified to one page. This invites partners and potential partners to begin the discussion about needs in their communities in a simple way, while also identifying Nevada's traffic safety focus areas. The Nevada LOI Form (LOI) and Invitation Letter are included in Attachment A, along with the list of recipients of the Invitation Letter (Attachment B). Nevada OTS conducts a public opinion/feedback survey each year, primarily focused on communications and traffic safety attitudes, which helps to bring new perspective to outreach and programming survey found efforts. The results be here: https://zerofatalitiesnv.com/app/uploads/2023/05/Annual-Tracker-2022.pdf

In 2022 Nevada OTS established a new position within its agency, Community Engagement and Diversity Outreach (CEDO) Coordinator, and added equity supporting language to all project agreements. The CEDO Coordinator works with OTS program staff to identify and develop diversity, equity and inclusion opportunities within their existing programs and projects to instill public participation and coordinate feedback and planning. The coordinator fosters interagency collaboration and local engagement utilizing the US Department of Transportation (US DOT) framework (see "Features of



<u>meaningful public involvement</u>"). The Nevada's CEDO Coordinator Job Description is included in **Attachment E**.

Starting Goals

- Continue to identify relevant specific and local data to inform public engagement for HSP planning utilizing crash data, census data, social vulnerability data, EMS data and other sources for major program areas (where available).
- Identify existing and new program partners within target populations or communities.
- Initiate feedback opportunities and interactive discussions with target communities.
- Assess information received and develop plan to address issues and concerns, within scope of funding requirements.

8.1. Triennial HSP Engagement Outcomes 1300.11(2)(ii)

Several approaches have been used to engage in public engagement opportunities that collected important information and feedback. Some of these opportunities have coincided with existing OTS sponsored events, programs and projects such as increasing public participation in the annual Traffic Safety Summit, collecting feedback from Native American tribal communities through a funded tribal liaison position and participation in tribal community roadway safety analysis and action planning, participation in North Las Vegas community workshops, Rancho Drive Complete Street Project community workshops, and others. The 2022 Nevada Traffic Safety Summit agenda and list of attendees are included in **Attachment F**.

Accessibility measures are generally defined by US DOT as pertaining to two elements: physical accessibility to facilities, locations, and/or services, and accessibility to information available to the public. Using this as a guideline we describe these elements below.

Identification of affected and potentially affected communities at the outset of our engagement:

Native American tribal communities in Nevada are overrepresented in traffic incidents. Additionally, many tribal communities in Nevada are located in very rural areas that traditionally have less access to information and services (underserved). Our Occupant Protection Program staff, Law Enforcement Liaisons and Tribal JOL solicited input from tribal leaders that informed our HSP program planning. Nevada's socio-demographic analysis (See Attachment D) identified Native Americans as overrepresented in crash data.

While five percent of licensed drivers in Nevada are between the ages of 15-20, data shows they are historically overrepresented in crashes (10%). Utilizing data from the Clark County Department of Education Nevada OTS identified schools that serve



socioeconomically disadvantaged students (Title 1 designated schools) to determine effective methods of meeting special needs of students/young drivers who are socioeconomically disadvantaged and their ability to access Nevada OTS young driver programs. OTS collected feedback from educators, students, and school district staff to consider new approaches to its programs and HSP.

Nevada OTS used crash data and driver's license data to identify a significant overrepresentation (44%) of unlicensed motorcycle riders involved in fatal crashes. Geospatial crash data was used to pinpoint roadway segments that have proven especially hazardous to motorcyclists.

Per the Nevada DOT's Strategic Highway Safety Plan, Older Drivers are identified as a key area emphasis area https://zerofatalitiesnv.com/app/uploads/2021/03/2021-2025 NV SHSP.pdf (see pages 7, 29, and 30).

The communities that have been identified are **Low-income Communities**; These areas may lack proper infrastructure, traffic calming measures, and adequate pedestrian facilities, leading to higher risks for accidents and fatalities. These areas may lack proper infrastructure, traffic calming measures, and adequate pedestrian facilities, leading to higher risks for accidents and fatalities.

Minority and Marginalized Communities: Minority and marginalized communities face similar challenges due to historical patterns of disinvestment such as redlining, neglect in infrastructure planning and safety initiatives. Immediate investments begin with emphasis on <u>African American, Tribal/Native American, Hispanic and LGBTQIA+ communities, as well as populations with key vulnerabilities such as age, experience, or mode of <u>transportation</u>.</u>

Vulnerable road users, such as pedestrians, bicyclists, and motorcyclists, are at a higher risk of incidents and fatalities in many areas, especially where infrastructure is inadequate or neglected. **Children and the Elderly:** Young children and older adults are also more susceptible to traffic safety issues due to their limited mobility and reduced ability to navigate traffic safely. **Rural Areas:** Traffic safety concerns in rural areas can differ from those in urban settings. Factors like higher speeds, lack of lighting, and long stretches of road with limited resources for safety measures contribute to the higher risks faced by rural communities.

The resources/data used to gather information on the most affected communities come from numerous sources to include: **Data Analysis** from **National and local transportation departments** often collect and analyze traffic safety data, including accident statistics, demographic information, and accident hotspots from *FARS data*. **Academic Research**: Universities and research institutions study traffic safety problems and provide insights into the most vulnerable communities. *GIS technology* is used to map traffic crashes and identify hotspots where communities are disproportionately affected. This can help visualize the patterns and concentrate resources in specific regions.

According to NHTSA initiatives regarding intentional public participation and engagement, OTS is actively conducting Public Participation in the affected areas identified in order to



receive **Community Surveys and Feedback** whereas Local communities often play a significant role in reporting and highlighting traffic safety concerns in their areas.

*Additional problem identification data points are found in section 8.2, below.

- Traffic Safety Community Engagement Workshop: Planned and hosted by the OTS Community Engagement and Diversity Outreach Coordinator this workshop brought together members of the Truckee Meadows Vision Zero project, Tribal Transportation Coordinator for the Pyramid Lake Paiute tribe and outreach coordinator for OTS' Zero Fatalities program to engage with attendees from a broad spectrum of roles. Using Nevada crash data the workshop was designed to focus on local communities and affected populations and to include representatives of the communities as well as service organizations. Live feedback via Q&A was conducted, as well as follow-up conversations regarding tribal projects. Attendees included legislators, members of community organizations, law enforcement and first responders, local planning organizations. Accessibility measures: This workshop was conducted within rented commercial facilities which are required by state and federal law to provide access to disabled individuals. Direct invitations were sent to participants via email and by telephone to ensure representatives of affected or potentially affected communities received the Issues discussed included community accessibility to safe information. transportation, local safety projects and their outcomes, and identification of specific community transportation needs. Approximately 80 people attended. Feedback from this workshop has informed our Communications and Outreach and Occupant Protection/CPS countermeasures and HSP to develop additional CPS programs that serve Native American tribal groups and to develop our future PPE sessions.
- Native American Tribal Reservation Safe System Workshop: Hosted by FHWA and Nevada DOT this two-day workshop included tribal members from Pyramid Lake Paiute tribe, roadway and community planners, law enforcement, and safety professionals to comprehensively assess issues related to speed and lack of pedestrian access in a tribal community bisected by a state highway. Feedback included need for improved pedestrian access, education, and behavioral safety messaging. Using feedback from discussions in the workshop OTS has created outreach and support for this tribe's traffic safety needs through adding occupant protection education and child passenger safety services that include training and installation events. Accessibility measures: This workshop was conducted within ADA compliant government facilities. Invitations to tribal members from the affected community were provided as well as to service organizations that work with the tribal community, such as public works, law enforcement, etc. Issues discussed included roadway improvements, traffic volumes, pedestrian and vulnerable road user access, and cultural norms related to traffic safety behaviors. Feedback was used by the OTS to develop additional child passenger safety resources for this community within the HSP (see below).
- Motorcycle Safety Charette: The full-day intensive feedback and planning workshop focused on a roadway segment that spans three counties and is



historically dangerous for motorcyclists. Attendees included county leaders, law enforcement, transportation planning officials and business owners. multifaceted approach was taken to identifying and including participants which included representatives of motorcycling groups, public works and road engineers, law enforcement agencies, EMS/first responders, and area residents. Accessibility measures: Invitations to participants were provided via email and phone call. The charette was conducted within a commercial business/building required by state and federal law to meet accessibility standards. Attendance was approximately 30 people and issues were focused on developing roadway design countermeasures and communications. Feedback included requests for enhanced support for law enforcement of speed and impaired driving, road design changes and education of those that use the road. Feedback was received from the community via an online community blog. This has informed our Communications and Outreach countermeasures to provide specific messaging in the areas around this roadway, and to work with local businesses, law enforcement and public organizations to increase awareness of impaired driving and speeding.

- Child Passenger Safety Workshop: The workshop brought together CPS technicians, non-profit community organizations, local government agencies and OTS staff for intensive planning and program training. Gaps in CPS services were identified, specifically related to availability of services for tribal communities, rural areas (see data discussion above), and low-income populations, and strategies for providing these services are addressed in the Triennial HSP and in the funding of annual projects (see below). These include providing services with a focus on rural communities, tribal communities, and neighborhoods around Title 1 designated schools. Accessibility measures: The workshop was conducted within a commercial business/building required by state and federal law to meet accessibility standards. Invitations to participate were sent individually to all community providers. Bilingual English/Spanish translation was available.
- Older Driver Summit: Community based discussion and feedback session on the needs of older drivers. Feedback was received through live Q&A and discussion and participants requested further development of resources for older drivers. Participants in the workshop included community members and a variety of service providers to older adults. In addition to scheduling future workshops, OTS will work with Nevada DMV and community service providers to publish information and resources relevant to older driver issues. Approximately 150 attendees were present. Accessibility measures: the facility was ADA compliant.
- Host Equity and Engagement Workshops at Annual Traffic Safety Summit: Policy makers, community leaders and community members are invited to attend and participate in discussions about specific issues in their communities and development of programs and approaches to improve safety. These are future planned events.



8.2. Triennial HSP Ongoing Engagement Planning 1300.11(2)(iii)

8.2.1. Engagement Goals, Problem Identification and Specific Approaches

Data

Nevada OTS has initiated cross-referencing of traffic safety and sociodemographic data to inform project and program approaches for the 2024-2026 HSP. The Racial Equity in Traffic Fatalities in Nevada is included in the attachment. Longer term and broader scope data analysis is scheduled to include social vulnerability analysis as well as in-depth evaluation of local crash and citation data. Nevada OTS uses partnerships with the Nevada DOT, external consultants, and the University of Nevada, Las Vegas to analyze and report this information. Currently Nevada sociodemographic information is produced at a fairly high level and has not yet been fully integrated amongst the various data users/data sets.

 Goal: Increase data analysis year over year to identify overrepresented and/or underserved populations, develop increased programming to address issues, and make information publicly accessible.

Tribal Traffic Safety Services

Nevada's crash fatality rate compared to population shows American Indian populations as the highest in nine (9) of the 13 tracked categories. The Racial Equity in Traffic Fatalities in Nevada is included in the attachment. In Nevada, there are 20 federally-recognized tribes, comprised of 27 separate reservations, bands, colonies and community councils. Many of these locations are remote and have limited access to services, specifically child passenger safety services. In 2022 and 2023 OTS funded a Tribal Traffic JOL/Outreach position to meet with tribal courts and discuss DUI best practices. Law enforcement liaisons regularly reach out to the tribal jurisdictions to offer support, and the Occupant Protection/CPS program managers actively engage with tribal representatives.

 Goal: Provide child passenger safety services, occupant protection, and traffic safety information to tribal populations within an accessible radius and/or within each county. Host child safety seat installation events on or near tribal reservations and solicit feedback from participants and community members to determine additional services or program support.

New Driver and Youth Safety Programs

Nevada OTS sponsors several programs directed at young/new driver safety, all under the umbrella program "Zero Teen Fatalities" (ZTF). These programs include actively working alongside subrecipients and program partners such as MADD, Driver's Edge Foundation, Safe Routes to Schools, DRIVE (Juvenile Courts and State Police), and school districts throughout the state. As availability of driver's education classes in schools has declined, OTS has ensured widespread educational outreach and staffs two positions dedicated to these programs, who work alongside program partners and actively engage with youth through a myriad of programs and agencies. ZTF programs have built in feedback through pre and post training surveys. ZTF is evaluating all programs and



feedback mechanisms to enhance program features to meet the needs of youth throughout communities in Nevada.

- Goal: Identify gaps in school-based services and unique needs of school populations by cross referencing availability of driver training programs and school demographics. Clark County, Nevada is the fifth largest school district in the U.S. and contains 72 high schools. Schools with and without access to driver's education programs will be identified. Additionally, student population demographics will be analyzed so programs can be tailored to meet the needs of low-income students. Feedback from students and educators will be sought to build available programs and to tailor educational materials to students' needs. https://sites.google.com/nv.ccsd.net/dzgwebsite/dzg
- Goal: Evaluate all current programs to ensure materials are relevant to a variety of audiences, are available in English and Spanish, and to increase accessibility of programming for low-income youth.

Motorcycle Safety Education and Licensing

2021 and 2022 saw a significant increase in fatal motorcycle crashes in Nevada. Legislation proposed during the 2023 legislative session prompted OTS' to examine in detail the licensure status of motorcyclists and to begin a process of working with motorcyclists to improve licensure and training. During the 2022 Nevada Traffic Safety Summit a full-day charette was conducted that produced extensive and detailed feedback from community partners on a roadway segment that has proved particularly dangerous for motorcyclists.

• Goal: Conduct feedback sessions with motorcyclists to determine ways to increase licensure and skills training through the Nevada Rider Motorcycle Safety Program.

Older Driver Program

Sixteen percent of Nevadans are over the age of 65 however they represent twenty-two percent of Nevada's crash fatalities.

 Goal: Continue conducting community events, surveys and feedback sessions to inform development of older driver educational resources, outreach opportunities and potential for legislation or additional programs.

2024 – 2026 Ongoing Engagement Planning

• Goal: Increase intentional public engagement in low income urban areas, vulnerable rural populations, and disadvantaged communities.

Using US DOTs Justice40 Initiative framework and ETC data mapping tool to assess equitable transportation availability, in addition to research provided by partner programs and crash data analysis, the OTS will apply recommended engagement strategies to collect input and information that will help it make continuing meaningful adjustments to its Highway Safety Plan programming.





Figure 106: U.S. DOT Justice40 Public Engagement



9. Acronyms

ARIDE Advanced Roadside Impaired Driving Enforcement ASAM American Society of Addition Medicine BAC Blood Alcohol Content BIL Bijartisan Infrastructure Law CEA Critical Emphasis Area CIOT Click it or Ticket CPS Child Passenger Safety DMV Department of Motor Vehicles DPS Department of Public Safety DRE Drug Recognition Expert DUI Driving Under the Influence DUID Driving Under the Influence of Drugs EMS Emergency Medical Systems FARS Fatality Analysis Reporting System FHWA Federal Highways Administration FFY Federal Fiscal Year HSIP Highway Safety Plan HSIP Highway Safety Improvement Plan HVE High-Visibility Enforcement LEA Law Enforcement Agency LOI Letter of Interest LVMPD Las Vegas Metropolitan Police Department NCSA National Center for Statistics and Analysis NDOT Nevada Department of Transportation NECTS Nevada Executive Committee on Traffic Safety NHTSA National Highway Safety Plan STEP Selective Traffic Enforcement Program TRC Transportation Research Center TRCC Traffic Records Coordinating Committee TREND Traffic Research and Education Newsletter TSEP Traffic Research and Education Newsletter TSEP Traffic Safety Enforcement Program TSEP Traffic Research and Education Newsletter TSEP Traffic Safety Enforcement Program US DOT US Department of Transportation		Acronyms of the Nevada Highway Safety Office			
ASAM American Society of Addition Medicine BAC Blood Alcohol Content BIL Bipartisan Infrastructure Law CEA Critical Emphasis Area CIOT Click it or Ticket CPS Child Passenger Safety DMV Department of Motor Vehicles DPS Department of Public Safety DRE Drug Recognition Expert DUI Driving Under the Influence DUID Driving Under the Influence of Drugs EMS Emergency Medical Systems FARS Fatality Analysis Reporting System FHWA Federal Highways Administration FFY Federal Fiscal Year HSP Highway Safety Improvement Plan HVE High-Visibility Enforcement LEA Law Enforcement Agency LOI Letter of Interest LVMPD Las Vegas Metropolitan Police Department NCSA National Center for Statistics and Analysis NDOT Nevada Department of Transportation NECTS Nevada Executive Committee on Traffic Safety NHSP Strategical Highway Traffic Safety Aministration NVACTS Nevada Advisory Committee on Traffic Safety RTC Regional Transportation Commission STEP Selective Traffic Enforcement Program TRCC Transportation Research Center TRCC Traffic Research and Education Newsletter TSEP Traffic Safety Enforcement Program TSEP Traffic Safety Enforcement Program US DOT US Department of Transportation Nessearch and Education Newsletter TSEP Traffic Safety Enforcement Program Traffic Research and Education Newsletter	ADIDE				
BAC Blood Alcohol Content BIL Bipartisan Infrastructure Law CEA Critical Emphasis Area CIOT Click it or Ticket CPS Child Passenger Safety DMV Department of Motor Vehicles DPS Department of Public Safety DRE Drug Recognition Expert DUI Driving Under the Influence DUID Driving Under the Influence of Drugs EMS Emergency Medical Systems FARS Fatality Analysis Reporting System FHWA Federal Highways Administration FFY Federal Highways Administration FFY Federal Highway Safety Plan HSIP High-Visibility Enforcement LEA Law Enforcement Agency LOI Letter of Interest LVMPD Las Vegas Metropolitan Police Department NCSA National Center for Statistics and Analysis NDOT Nevada Department of Transportation NVACTS Nevada Executive Committee on Traffic Safety NTSA National Highway Safety Plan STEP Selective Traffic Enforcement Program TRC Transportation Research Center TRCC Traffic Records Coordinating Committee Traffic Research and Education Newsletter TSEP Traffic Safety Committee Traffic Safety Plan STEP Traffic Safety Committee Traffic Research and Education Newsletter TSEP Traffic Safety Enforcement Program US DOT US Department of Traffic Safety Neministration NVACTS Traffic Research and Education Newsletter TSEP Traffic Safety Enforcement Program US DOT US Department of Transportation					
BIL Bipartisan Infrastructure Law CEA Critical Emphasis Area CIOT Click it or Ticket CPS Child Passenger Safety DMV Department of Motor Vehicles DPS Department of Public Safety DRE Drug Recognition Expert DUI Driving Under the Influence DUID Driving Under the Influence of Drugs EMS Emergency Medical Systems FARS Fatality Analysis Reporting System FHWA Federal Highways Administration FFY Federal Highways Administration FFY Federal Highway Safety Ilpan HSIP Highway Safety Ilpan HSIP Highway Safety Improvement Plan HVE High-Visibility Enforcement LEA Law Enforcement Agency LOI Letter of Interest LVMPD Las Vegas Metropolitan Police Department NCSA National Center for Statistics and Analysis NDOT Nevada Department of Transportation NECTS Nevada Executive Committee on Traffic Safety NHTSA National Highway Traffic Safety Administration NNACTS Nevada Advisory Committee on Traffic Safety RTC Regional Transportation Commission SHSP Strategic Highway Safety Plan STEP Selective Traffic Enforcement Program TRC Transportation Research Center TRCC Traffic Records Coordinating Committee US DOT US Department of Transportation Newsletter Traffic Research and Education Newsletter TSEP Traffic Safety Enforcement Program US DOT US Department of Transportation					
CEA Critical Emphasis Area CIOT Click it or Ticket CPS Child Passenger Safety DMV Department of Motor Vehicles DPS Department of Public Safety DRE Drug Recognition Expert DUI Driving Under the Influence DUID Driving Under the Influence of Drugs EMS Emergency Medical Systems FARS Fatality Analysis Reporting System FHWA Federal Highways Administration FFY Federal Fiscal Year HSP Highway Safety Improvement Plan HVE High-Visibility Enforcement LEA Law Enforcement Agency LOI Letter of Interest LVMPD Las Vegas Metropolitan Police Department NCSA National Center for Statistics and Analysis NDOT Nevada Department of Transportation NVACTS Nevada Executive Committee on Traffic Safety NTSA National Highway Traffic Safety Plan STEP Strategic Highway Safety Plan STEP Strategic Highway Traffic Enforcement Program TRC Transportation Research Center TRCC Traffic Research and Education Newsletter Traffic Safety Longment Traffic Safety Longment Traffic Research and Education Newsletter Traffic Research and Education Newsletter Traffic Research and Education Newsletter Traffic Safety Flan US DOT US Department of Transportation Traffic Research and Education Newsletter Traffic Research and Education Newsletter Traffic Safety Flan Traffic Safety Enforcement Program Traffic Research and Education Newsletter Traffic Safety Enforcement Program Traffic Research and Education Newsletter Traffic Safety Enforcement Program US DOT US Department of Transportation					
CIOT Click it or Ticket CPS Child Passenger Safety DMV Department of Motor Vehicles DPS Department of Public Safety DRE Drug Recognition Expert DUI Driving Under the Influence DUID Driving Under the Influence of Drugs EMS Emergency Medical Systems FARS Fatality Analysis Reporting System FHWA Federal Highways Administration FFY Federal Fiscal Year HSP Highway Safety Plan HSIP Highway Safety Improvement Plan HVE High-Visibility Enforcement LEA Law Enforcement Agency LOI Letter of Interest LVMPD Las Vegas Metropolitan Police Department NCSA National Center for Statistics and Analysis NDOT Nevada Department of Transportation NECTS Nevada Executive Committee on Traffic Safety NHTSA National Highway Taffic Safety Administration NVACTS Nevada Advisory Committee on Traffic Safety RTC Regional Transportation Commission SHSP Strategic Highway Safety Plan STEP Selective Traffic Enforcement Program TRC Transportation Research Center TRCC Traffic Research and Education Newsletter TSSP Traffic Safety Enforcement Program TRC Traffic Research and Education Newsletter TSSP Traffic Safety Enforcement Program TRSEP Traffic Safety Enforcement Program TRC Traffic Research and Education Newsletter TSSP Traffic Safety Enforcement Program US DOT US Department of Transportation					
CPS Child Passenger Safety DMV Department of Motor Vehicles DPS Department of Public Safety DRE Drug Recognition Expert DUI Driving Under the Influence DUID Driving Under the Influence of Drugs EMS Emergency Medical Systems FARS Fatality Analysis Reporting System FHWA Federal Highways Administration FFY Federal Fiscal Year HSP Highway Safety Plan HSIP Highway Safety Improvement Plan HVE High-Visibility Enforcement LEA Law Enforcement Agency LOI Letter of Interest LVMPD Las Vegas Metropolitan Police Department NCSA National Center for Statistics and Analysis NDOT Nevada Department of Transportation NECTS Nevada Executive Committee on Traffic Safety NHTSA National Highway Traffic Safety Administration NVACTS Nevada Advisory Committee on Traffic Safety OTS Department of Public Safety-Office of Traffic Safety RTC Regional Transportation Commission SHSP Strategic Highway Safety Plan STEP Selective Traffic Enforcement Program TRC Transportation Research Center TRCC Traffic Research and Education Newsletter TSEP Traffic Safety Enforcement Program US DOT US Department of Transportation US DOT US Department of Transportation US DOT US Department of Transportation					
DMV Department of Motor Vehicles DPS Department of Public Safety DRE Drug Recognition Expert DUI Driving Under the Influence DUID Driving Under the Influence of Drugs EMS Emergency Medical Systems FARS Fatality Analysis Reporting System FHWA Federal Highways Administration FFY Federal Highways Administration FFY Federal Fiscal Year HSP Highway Safety Plan HSIP Highway Safety Improvement Plan HYE High-Visibility Enforcement LEA Law Enforcement Agency LOI Letter of Interest LVMPD Las Vegas Metropolitan Police Department NCSA National Center for Statistics and Analysis NDOT Nevada Department of Transportation NECTS Nevada Executive Committee on Traffic Safety NHTSA National Highway Traffic Safety Administration NVACTS Nevada Advisory Committee on Traffic Safety OTS Department of Public Safety-Office of Traffic Safety RTC Regional Transportation Commission SHSP Strategic Highway Safety Plan STEP Selective Traffic Enforcement Program TRC Transportation Research Center TRCC Traffic Research and Education Newsletter TSEP Traffic Research and Education US DOT US Department of Transportation					
DPS Department of Public Safety DRE Drug Recognition Expert DUI Driving Under the Influence DUID Driving Under the Influence of Drugs EMS Emergency Medical Systems FARS Fatality Analysis Reporting System FHWA Federal Highways Administration FFY Federal Fiscal Year HSP Highway Safety Plan HSIP Highway Safety Improvement Plan HVE High-Visibility Enforcement LEA Law Enforcement Agency LOI Letter of Interest LVMPD Las Vegas Metropolitan Police Department NCSA National Center for Statistics and Analysis NDOT Nevada Department of Transportation NECTS Nevada Executive Committee on Traffic Safety NHTSA National Highway Traffic Safety Administration NVACTS Nevada Advisory Committee on Traffic Safety RTC Regional Transportation Commission SHSP Strategic Highway Safety Plan STEP Selective Traffic Enforcement Program TRC Transportation Research Center TRECD Traffic Research and Education Newsletter TSEP Traffic Research of Transportation US DOT US Department of Transportation US DOT US Department of Transportation US DOT US Department of Transportation					
DRE Drug Recognition Expert DUI Driving Under the Influence DUID Driving Under the Influence of Drugs EMS Emergency Medical Systems FARS Fatality Analysis Reporting System FHWA Federal Highways Administration FFY Federal Fiscal Year HISP Highway Safety Plan HSIP Highway Safety Improvement Plan HVE High-Visibility Enforcement LEA Law Enforcement Agency LOI Letter of Interest LVMPD Las Vegas Metropolitan Police Department NCSA National Center for Statistics and Analysis NDOT Nevada Department of Transportation NECTS Nevada Executive Committee on Traffic Safety NHTSA National Highway Traffic Safety Administration NVACTS Nevada Advisory Committee on Traffic Safety OTS Department of Public Safety-Office of Traffic Safety RTC Regional Transportation Commission SHSP Strategic Highway Safety Plan STEP Selective Traffic Enforcement Program TRC Transportation Research Center TRCC Traffic Records Coordinating Committee TREND Traffic Research and Education Newletter TSEP Traffic Research and Education Newletter TSEP Traffic Research on Transportation US DOT US Department of Transportation					
DUID Driving Under the Influence DUID Driving Under the Influence of Drugs EMS Emergency Medical Systems FARS Fatality Analysis Reporting System FHWA Federal Highways Administration FFY Federal Fiscal Year HSP Highway Safety Plan HSIP Highway Safety Improvement Plan HVE High-Visibility Enforcement LEA Law Enforcement Agency LOI Letter of Interest LVMPD Las Vegas Metropolitan Police Department NCSA National Center for Statistics and Analysis NDOT Nevada Department of Transportation NECTS Nevada Executive Committee on Traffic Safety NHTSA National Highway Traffic Safety Administration NVACTS Nevada Advisory Committee on Traffic Safety OTS Department of Public Safety-Office of Traffic Safety RTC Regional Transportation Commission SHSP Strategic Highway Safety Plan STEP Selective Traffic Enforcement Program TRC Transportation Research Center TRCC Traffic Records Coordinating Committee TREND Traffic Research and Education Newsletter TSEP Traffic Safety Enforcement Program US DOT US Department of Transportation		•			
DUID Driving Under the Influence of Drugs EMS Emergency Medical Systems FARS Fatality Analysis Reporting System FHWA Federal Highways Administration FFY Federal Fiscal Year HSP Highway Safety Plan HSIP Highway Safety Improvement Plan HVE High-Visibility Enforcement LEA Law Enforcement Agency LOI Letter of Interest LVMPD Las Vegas Metropolitan Police Department NCSA National Center for Statistics and Analysis NDOT Nevada Department of Transportation NECTS Nevada Executive Committee on Traffic Safety NHTSA National Highway Traffic Safety Administration NVACTS Nevada Advisory Committee on Traffic Safety RTC Regional Transportation Commission SHSP Strategic Highway Safety Plan STEP Selective Traffic Enforcement Program TRC Traffic Research Center TRCC Traffic Research and Education Newsletter TSEP Traffic Safety Enforcement Program US DOT US Department of Transportation US Department of Transportation Traffic Research and Education Newsletter TSEP Traffic Safety Enforcement Program US DOT US Department of Transportation					
EMS Emergency Medical Systems FARS Fatality Analysis Reporting System FHWA Federal Highways Administration FFY Federal Fiscal Year HSP Highway Safety Plan HSIP Highway Safety Improvement Plan HVE High-Visibility Enforcement LEA Law Enforcement Agency LOI Letter of Interest LVMPD Las Vegas Metropolitan Police Department NCSA National Center for Statistics and Analysis NDOT Nevada Department of Transportation NECTS Nevada Executive Committee on Traffic Safety NHTSA National Highway Traffic Safety Administration NVACTS Nevada Advisory Committee on Traffic Safety OTS Department of Public Safety-Office of Traffic Safety RTC Regional Transportation Commission SHSP Strategic Highway Safety Plan STEP Selective Traffic Enforcement Program TRC Transportation Research Center TRCC Traffic Records Coordinating Committee TREND Traffic Safety Enforcement Program US DOT US Department of Transportation US Department of Transportation US Department of Transportation Newsletter TSEP Traffic Safety Enforcement Program US DOT US Department of Transportation					
FARS Fatality Analysis Reporting System FHWA Federal Highways Administration FFY Federal Fiscal Year HSP Highway Safety Plan HSIP Highway Safety Improvement Plan HVE High-Visibility Enforcement LEA Law Enforcement Agency LOI Letter of Interest LVMPD Las Vegas Metropolitan Police Department NCSA National Center for Statistics and Analysis NDOT Nevada Department of Transportation NECTS Nevada Executive Committee on Traffic Safety NHTSA National Highway Traffic Safety Administration NVACTS Nevada Advisory Committee on Traffic Safety OTS Department of Public Safety-Office of Traffic Safety RTC Regional Transportation Commission SHSP Strategic Highway Safety Plan STEP Selective Traffic Enforcement Program TRC Transportation Research Center TRCC Traffic Records Coordinating Committee TREND Traffic Research and Education Newsletter TSEP Traffic Safety Enforcement Program US DOT US Department of Transportation US Department of Transportation US DOT US Department of Transportation					
FHWA Federal Highways Administration FFY Federal Fiscal Year HSP Highway Safety Plan HSIP Highway Safety Improvement Plan HVE High-Visibility Enforcement LEA Law Enforcement Agency LOI Letter of Interest LVMPD Las Vegas Metropolitan Police Department NCSA National Center for Statistics and Analysis NDOT Nevada Department of Transportation NECTS Nevada Executive Committee on Traffic Safety NHTSA National Highway Traffic Safety Administration NVACTS Nevada Advisory Committee on Traffic Safety OTS Department of Public Safety-Office of Traffic Safety RTC Regional Transportation Commission SHSP Strategic Highway Safety Plan STEP Selective Traffic Enforcement Program TRC Transportation Research Center TRCC Traffic Records Coordinating Committee TREND Traffic Safety Enforcement Program US DOT US Department of Transportation US Department of Transportation					
FFY Federal Fiscal Year HSP Highway Safety Plan HSIP Highway Safety Improvement Plan HVE High-Visibility Enforcement LEA Law Enforcement Agency LOI Letter of Interest LVMPD Las Vegas Metropolitan Police Department NCSA National Center for Statistics and Analysis NDOT Nevada Department of Transportation NECTS Nevada Executive Committee on Traffic Safety NHTSA National Highway Traffic Safety Administration NVACTS Nevada Advisory Committee on Traffic Safety OTS Department of Public Safety-Office of Traffic Safety RTC Regional Transportation Commission SHSP Strategic Highway Safety Plan STEP Selective Traffic Enforcement Program TRC Transportation Research Center TRCC Traffic Records Coordinating Committee TREND Traffic Research and Education Newsletter TSEP Traffic Safety Enforcement Program US DOT US Department of Transportation					
HSP Highway Safety Plan HSIP Highway Safety Improvement Plan HVE High-Visibility Enforcement LEA Law Enforcement Agency LOI Letter of Interest LVMPD Las Vegas Metropolitan Police Department NCSA National Center for Statistics and Analysis NDOT Nevada Department of Transportation NECTS Nevada Executive Committee on Traffic Safety NHTSA National Highway Traffic Safety Administration NVACTS Nevada Advisory Committee on Traffic Safety OTS Department of Public Safety-Office of Traffic Safety RTC Regional Transportation Commission SHSP Strategic Highway Safety Plan STEP Selective Traffic Enforcement Program TRC Transportation Research Center TRCC Traffic Records Coordinating Committee TREND Traffic Research and Education Newsletter TSEP Traffic Safety Enforcement Program US DOT US Department of Transportation					
HSIP Highway Safety Improvement Plan HVE High-Visibility Enforcement LEA Law Enforcement Agency LOI Letter of Interest LVMPD Las Vegas Metropolitan Police Department NCSA National Center for Statistics and Analysis NDOT Nevada Department of Transportation NECTS Nevada Executive Committee on Traffic Safety NHTSA National Highway Traffic Safety Administration NVACTS Nevada Advisory Committee on Traffic Safety OTS Department of Public Safety-Office of Traffic Safety RTC Regional Transportation Commission SHSP Strategic Highway Safety Plan STEP Selective Traffic Enforcement Program TRC Transportation Research Center TRCC Traffic Records Coordinating Committee TREND Traffic Research and Education Newsletter TSEP Traffic Safety Enforcement Program US DOT US Department of Transportation					
HVE High-Visibility Enforcement LEA Law Enforcement Agency LOI Letter of Interest LVMPD Las Vegas Metropolitan Police Department NCSA National Center for Statistics and Analysis NDOT Nevada Department of Transportation NECTS Nevada Executive Committee on Traffic Safety NHTSA National Highway Traffic Safety Administration NVACTS Nevada Advisory Committee on Traffic Safety OTS Department of Public Safety-Office of Traffic Safety RTC Regional Transportation Commission SHSP Strategic Highway Safety Plan STEP Selective Traffic Enforcement Program TRC Transportation Research Center TRCC Traffic Records Coordinating Committee TREND Traffic Safety Enforcement Program US DOT US Department of Transportation					
LEA Law Enforcement Agency LOI Letter of Interest LVMPD Las Vegas Metropolitan Police Department NCSA National Center for Statistics and Analysis NDOT Nevada Department of Transportation NECTS Nevada Executive Committee on Traffic Safety NHTSA National Highway Traffic Safety Administration NVACTS Nevada Advisory Committee on Traffic Safety OTS Department of Public Safety-Office of Traffic Safety RTC Regional Transportation Commission SHSP Strategic Highway Safety Plan STEP Selective Traffic Enforcement Program TRC Transportation Research Center TRCC Traffic Records Coordinating Committee TREND Traffic Research and Education Newsletter TSEP Traffic Safety Enforcement Program US DOT US Department of Transportation					
LOI Letter of Interest LVMPD Las Vegas Metropolitan Police Department NCSA National Center for Statistics and Analysis NDOT Nevada Department of Transportation NECTS Nevada Executive Committee on Traffic Safety NHTSA National Highway Traffic Safety Administration NVACTS Nevada Advisory Committee on Traffic Safety OTS Department of Public Safety-Office of Traffic Safety RTC Regional Transportation Commission SHSP Strategic Highway Safety Plan STEP Selective Traffic Enforcement Program TRC Transportation Research Center TRCC Traffic Records Coordinating Committee TREND Traffic Research and Education Newsletter TSEP Traffic Safety Enforcement Program US DOT US Department of Transportation					
LVMPD Las Vegas Metropolitan Police Department NCSA National Center for Statistics and Analysis NDOT Nevada Department of Transportation NECTS Nevada Executive Committee on Traffic Safety NHTSA National Highway Traffic Safety Administration NVACTS Nevada Advisory Committee on Traffic Safety OTS Department of Public Safety-Office of Traffic Safety RTC Regional Transportation Commission SHSP Strategic Highway Safety Plan STEP Selective Traffic Enforcement Program TRC Transportation Research Center TRCC Traffic Records Coordinating Committee TREND Traffic Safety Enforcement Program US DOT US Department of Transportation					
NCSA National Center for Statistics and Analysis NDOT Nevada Department of Transportation NECTS Nevada Executive Committee on Traffic Safety NHTSA National Highway Traffic Safety Administration NVACTS Nevada Advisory Committee on Traffic Safety OTS Department of Public Safety-Office of Traffic Safety RTC Regional Transportation Commission SHSP Strategic Highway Safety Plan STEP Selective Traffic Enforcement Program TRC Transportation Research Center TRCC Traffic Records Coordinating Committee TREND Traffic Research and Education Newsletter TSEP Traffic Safety Enforcement Program US DOT US Department of Transportation					
NECTS Nevada Executive Committee on Traffic Safety NHTSA National Highway Traffic Safety Administration NVACTS Nevada Advisory Committee on Traffic Safety OTS Department of Public Safety-Office of Traffic Safety RTC Regional Transportation Commission SHSP Strategic Highway Safety Plan STEP Selective Traffic Enforcement Program TRC Transportation Research Center TRCC Traffic Records Coordinating Committee TREND Traffic Research and Education Newsletter TSEP Traffic Safety Enforcement Program US DOT US Department of Transportation					
NECTS Nevada Executive Committee on Traffic Safety NHTSA National Highway Traffic Safety Administration NVACTS Nevada Advisory Committee on Traffic Safety OTS Department of Public Safety-Office of Traffic Safety RTC Regional Transportation Commission SHSP Strategic Highway Safety Plan STEP Selective Traffic Enforcement Program TRC Transportation Research Center TRCC Traffic Records Coordinating Committee TREND Traffic Research and Education Newsletter TSEP Traffic Safety Enforcement Program US DOT US Department of Transportation					
NHTSA National Highway Traffic Safety Administration NVACTS Nevada Advisory Committee on Traffic Safety OTS Department of Public Safety-Office of Traffic Safety RTC Regional Transportation Commission SHSP Strategic Highway Safety Plan STEP Selective Traffic Enforcement Program TRC Transportation Research Center TRCC Traffic Records Coordinating Committee TREND Traffic Research and Education Newsletter TSEP Traffic Safety Enforcement Program US DOT US Department of Transportation					
NVACTS Nevada Advisory Committee on Traffic Safety OTS Department of Public Safety-Office of Traffic Safety RTC Regional Transportation Commission SHSP Strategic Highway Safety Plan STEP Selective Traffic Enforcement Program TRC Transportation Research Center TRCC Traffic Records Coordinating Committee TREND Traffic Research and Education Newsletter TSEP Traffic Safety Enforcement Program US DOT US Department of Transportation	NECTS	Nevada Executive Committee on Traffic Safety			
OTS Department of Public Safety-Office of Traffic Safety RTC Regional Transportation Commission SHSP Strategic Highway Safety Plan STEP Selective Traffic Enforcement Program TRC Transportation Research Center TRCC Traffic Records Coordinating Committee TREND Traffic Research and Education Newsletter TSEP Traffic Safety Enforcement Program US DOT US Department of Transportation	NHTSA	National Highway Traffic Safety Administration			
RTC Regional Transportation Commission SHSP Strategic Highway Safety Plan STEP Selective Traffic Enforcement Program TRC Transportation Research Center TRCC Traffic Records Coordinating Committee TREND Traffic Research and Education Newsletter TSEP Traffic Safety Enforcement Program US DOT US Department of Transportation	NVACTS	Nevada Advisory Committee on Traffic Safety			
SHSP Strategic Highway Safety Plan STEP Selective Traffic Enforcement Program TRC Transportation Research Center TRCC Traffic Records Coordinating Committee TREND Traffic Research and Education Newsletter TSEP Traffic Safety Enforcement Program US DOT US Department of Transportation	OTS	Department of Public Safety-Office of Traffic Safety			
STEP Selective Traffic Enforcement Program TRC Transportation Research Center TRCC Traffic Records Coordinating Committee TREND Traffic Research and Education Newsletter TSEP Traffic Safety Enforcement Program US DOT US Department of Transportation	RTC	Regional Transportation Commission			
TRC Transportation Research Center TRCC Traffic Records Coordinating Committee TREND Traffic Research and Education Newsletter TSEP Traffic Safety Enforcement Program US DOT US Department of Transportation	SHSP	Strategic Highway Safety Plan			
TRCC Traffic Records Coordinating Committee TREND Traffic Research and Education Newsletter TSEP Traffic Safety Enforcement Program US DOT US Department of Transportation	STEP	Selective Traffic Enforcement Program			
TRCC Traffic Records Coordinating Committee TREND Traffic Research and Education Newsletter TSEP Traffic Safety Enforcement Program US DOT US Department of Transportation	TRC	Transportation Research Center			
TREND Traffic Research and Education Newsletter TSEP Traffic Safety Enforcement Program US DOT US Department of Transportation					
TSEP Traffic Safety Enforcement Program US DOT US Department of Transportation					
US DOT US Department of Transportation					
	US DOT	·			
, VM I Vehicle Miles Traveled	VMT	Vehicle Miles Traveled			



10. Resources

The following are lists of websites and documents that were used in the development of Nevada's HSP and/or will be beneficial to grantees to reference for their grant applications and project implementation.

10.1. Websites

- https://ots.nv.gov/
- https://www.dot.nv.gov/
- https://www.trafficsafetymarketing.gov/
- https://zeroteenfatalities.com/
- https://zerofatalitiesnv.com/
- https://nhp.nv.gov/
- https://dps.nv.gov/
- https://cdan.nhtsa.gov/stsi.htm
- https://www.nsc.org/
- https://www.responsibility.org/
- https://www.nrsf.org/
- https://www.towardzerodeaths.org/

10.2. Documents

- NHTSA's "Countermeasures That Work"
- 2021-2025 Nevada Strategic Highway Safety Plan



Attachments

- A Letter of Interest Form and Invitation Letter
- B List of Recipients of Invitation Letter
- C Traffic Records Performance Measure Supporting Information
- D Racial Equity in Traffic Fatalities in Nevada Fact Sheet
- E CEDO Coordinator Job Description
- F 2022 Nevada Traffic Safety Summit Agenda and List of Attendees





LETTER OF INTEREST FORM AND INVITATION LETTER

Steve Sisolak Governor



George Togliatti

Director

Sheri Brueggemann Deputy Director

> Amy Davey Administrator

107 Jacobsen Way Carson City, Nevada 89711-0525 Telephone (775) 684-7470 Fax (775) 684-7482

Traffic Safety Grant Funding Opportunities

The Office of Traffic Safety (OTS) invites government, non-profit, and community organizations to submit proposals for funding consideration for projects that reduce fatal and serious injury crashes in our communities and on Nevada's roads. Project proposals are submitted through a "Letter of Interest" (LOI). The projected period of performance is October 1, 2023 to September 30, 2024 however projects of longer duration will be considered.

The LOI is a summary proposal and estimate of funds. If the proposal is approved for further consideration, you will be eligible to complete the OTS grant application; all existing grant funding requirements apply. Proposals must be submitted through OTS' online grant management portal at http://egrants.nv.gov beginning January 16, 2023.

You are welcome to contact us to discuss proposed projects, or for additional assistance. New partnerships and organizations that work with underserved or at-risk communities are encouraged to apply. Please contact Pete Vander Aa at pvanderaa@dps.state.nv.us or (775) 684-7473.

Grant funds are provided by the National Highway Traffic Safety Administration (NHTSA) and the Nevada Department of Transportation (NDOT) for education, enforcement of traffic laws, and adoption of safe driving behaviors that support the State's Strategic Highway Safety Plan. The OTS is specifically interested in proposals that address the following:

- Speeding and aggressive driving
- · Impaired driving, riding, or walking
- Pedestrian, bicyclist, and/or motorcycle safety
- Preventing roadside deaths or injuries of first responders or in work zones
- Protecting passengers and children during vehicle operation
- Protecting children and others from risks related to being left unattended in a vehicle
- · Community based safety programs
- Traffic safety studies and improved data collection
- Public health partnerships and Emergency Management Services (EMS)
- New drivers, older drivers, and/or programs that reach underserved communities

Page 1 of 2

Projects and programs that introduce innovative ideas or best practices with measurable outcomes are encouraged, as are programs that foster collaboration amongst community resources. More information and resources are found on the OTS grant portal: http://egrants.nv.gov.

Request for Proposal period opens January 16, 2023. **Deadline for completed applications is March 17, 2023.**

Resources for traffic safety data and recommended countermeasures can be found by following these links:

Zero Fatalities Nevada

Nevada Traffic Fatality Statistics and Reports

National Highway Traffic Safety Administration

NHTSA Countermeasures That Work

Strategic Highway Safety Plan

	☐ RENEWAL w/new program features *	
affic Safety 658		
89701-8545		
*	Telephone	*
*		
		//*
		2
		*
		_
		<i>(</i>)*
\$0 ≭		<i>/i</i> .*
	*	

LETTER OF INTEREST

Attachment B

ATTACHMENT B

LIST OF RECIPIENTS OF INVITATION LETTER

FY2024 Listserve contact list

		a15306w@lvmpd.com	
Adam	Anderson	aanderson@dps.state.nv.us	Nevada Dept of Public Safety -
Allison	Anderson	aanderson@i80gold.com	i-80 Gold
Aaron	Forgey	aaronf@kraftsussman.com	
Amanda Brandenburg	Brandenburg	abrandenburg@dps.state.nv.us	Nevada Dept of Public Safety -
		abrandenburg@dps.state.nv.us	
Andrew	Castaneda	acastaneda@mesquitenv.gov	Mesquite Police Department
		aclark@bgcsnv.org	
Alex	Crocket	acrocket@adsd.nv.gov	
Amy	Cummings	acummings@parametrix.com	Parametrix
Adam	Garcia	adam.garcia@unlv.edu	
Amy	Davey	adavey@dps.state.nv.us	Nevada Dept of Public Safety -
		admin@frontiercommunity.net	
Adrea	Korthase	adreak@judges.org	National Judicial College
Amy	Fitch	afitch@unr.edu	
Anthony	Francone	afrancone@plpt.nsn.us	Pyramid Lake Paiute Tribe
Andrew	Granata	agranata@dps.state.nv.us	Nevada State Police - Highway
Donna	Trauger	agranolachic@gmail.com	DMG SF INC
Lia	Grimaldi	agrimaldi@lasvegasnevada.gov	City of Las Vegas
		aheinz@remsa-cf.com	
Alexis Hill	ahill@washoecounty.gov	Washoe County Commissioner	
		ahollister@so.churchill.nv.us	
		ahowald@dps.state.nv.us	
Albert	Jacquez	ajacquez@dot.nv.gov	Nevada Department of Transpo
Andrew	Jayankura	ajayankura@rtcwashoe.com	Regional Transportation Comm
		albert@nyecc.org	
Alec	Oltman	alec@nbsco.com	
Ali	Caliendo	ali@fosterkinship.org	
		alicia.lerud@washoecourts.us	
		alison.olson@madd.org	
		alma.angeles@hcahealthcare.com	
Amanda Pearson	Pearson	amanda.pearson@clarkcountynv.gov	Las Vegas Justice Court
		amarin@elkocountynv.net	
		amelendez@rsic.org	
Anastacia	Melendy	amelendy@washoecounty.gov	
Anthony Munoz	Munoz	amunoz@dps.state.nv.us	
		amy.davey@dps.state.nv.us	
		amy.gros-louis@unlv.edu	
		amy.runge@umcsn.com	
		amy.smitherman@unlv.edu	
Ana	Reyes	ana.reyes@unlv.edu	
Anabel	Hernandez	anabel.hernandez@kimley-horn.com	
Andrew	Bennett	andrew.bennett@clarkcountynv.gov	
		angel.cardenas@humboldtcountynv.gov	
Adam N	Nicholson	anicholson@pershingcountynv.gov	Pershing County Sheriff's Office
		anicholson@pershingcountynv.gov	
Ann	Taylor	annt@evfs.org	
Anthony	Ramos	anthony.ramos@clarkcountynv.gov	
Austin	Osborne	aosborne@storeycounty.org	Storey County
Andy	Overson	aoverson@whitepinecountynv.gov	White Pine County Sheriff's Off
-		-	-

Angela	Parsons	aparsons@dot.nv.gov	Nevada Department of Transpo
		apartipilo@co.douglas.nv.us	
		apaz@unlv.edu	
		april.thomas@clarkcountynv.gov	
Armando	Limon	ARLimon23@att.net	College of Southern Nevada
		ashleigh.angell@unlv.edu	
Ashley	Berriochoa	ashleyb@nevadaagc.org	Nevada Chapter AGC
Jennifer	Baker	askjennbaker@gmail.com	
		asosa@cityofsparks.us	
Ati	Abad	atefeh.abad@atkinsglobal.com	
Chuck	Ayers	ayerschuck55@yahoo.com	Mr. Chuck's Driving Academy
Andrew	Yoxsimer	Ayoxsimer@washoeschools.net	
		b8266f@lvmpd.com	
David	Bandbaz	bandbd1@unlv.nevada.edu	
		barbara.mason@westcare.com	
Barbara	Mirman	barbmirman@yahoo.com	
Solome	Barton	bartons@cityofnorthlasvegas.com	
		bbobadilla@unr.edu	
		bboren@plpt.nsn.us	
Gene	Schriber	bd2dbn22@yahoo.com	
Rebecca	Singleton	becca@communitychestnevada.net	Community Chest, Inc.
Jesus	Leanos	beernbikes007@gmail.com	Nevada Rider
Belinda	Takhar	belinda@carson-family.org	Ron Wood Family Resource Cei
Bertille	Mavegam Tang	o A bertille.mavegamtango@unlv.edu	University of Nevada, Las Vega:
		bes1.ddf@gmail.com	
		betsy.avila@clarkcountynv.gov	
		bferguson@mineralcountynv.org	
Bryan	Gant	bferguson@mineralcountynv.org bgant@woodrodgers.com	Wood Rodgers, Inc.
Bryan Brandon	Gant Gudmunson	bgant@woodrodgers.com	Wood Rodgers, Inc. Nevada Department of Transpo
	Gudmunson	bgant@woodrodgers.com bgudmunson@dot.nv.gov	S .
Brandon		bgant@woodrodgers.com bgudmunson@dot.nv.gov bhenning@dot.nv.gov	S .
Brandon	Gudmunson	bgant@woodrodgers.com bgudmunson@dot.nv.gov bhenning@dot.nv.gov bhillaker@westwendovercity.com	S .
Brandon	Gudmunson	bgant@woodrodgers.com bgudmunson@dot.nv.gov bhenning@dot.nv.gov bhillaker@westwendovercity.com bhoehne@elkocountynv.net	S .
Brandon	Gudmunson	bgant@woodrodgers.com bgudmunson@dot.nv.gov bhenning@dot.nv.gov bhillaker@westwendovercity.com bhoehne@elkocountynv.net bigsage1@gmail.com	S .
Brandon Brandon	Gudmunson Henning	bgant@woodrodgers.com bgudmunson@dot.nv.gov bhenning@dot.nv.gov bhillaker@westwendovercity.com bhoehne@elkocountynv.net bigsage1@gmail.com bjoyous1@hotmail.com	S .
Brandon	Gudmunson	bgant@woodrodgers.com bgudmunson@dot.nv.gov bhenning@dot.nv.gov bhillaker@westwendovercity.com bhoehne@elkocountynv.net bigsage1@gmail.com bjoyous1@hotmail.com bkeach@dot.nv.gov	S .
Brandon Brandon Baillie	Gudmunson Henning Keach	bgant@woodrodgers.com bgudmunson@dot.nv.gov bhenning@dot.nv.gov bhillaker@westwendovercity.com bhoehne@elkocountynv.net bigsage1@gmail.com bjoyous1@hotmail.com bkeach@dot.nv.gov blarkin@parks.nv.gov	Nevada Department of Transpo
Brandon Brandon Baillie Bardia	Gudmunson Henning Keach	bgant@woodrodgers.com bgudmunson@dot.nv.gov bhenning@dot.nv.gov bhillaker@westwendovercity.com bhoehne@elkocountynv.net bigsage1@gmail.com bjoyous1@hotmail.com bkeach@dot.nv.gov blarkin@parks.nv.gov bnezhati@parametrix.com	S .
Brandon Brandon Baillie Bardia Erica	Gudmunson Henning Keach Nezhati Bonilla	bgant@woodrodgers.com bgudmunson@dot.nv.gov bhenning@dot.nv.gov bhillaker@westwendovercity.com bhoehne@elkocountynv.net bigsage1@gmail.com bjoyous1@hotmail.com bkeach@dot.nv.gov blarkin@parks.nv.gov bnezhati@parametrix.com bonillaerica12@gmail.com	Nevada Department of Transpo
Brandon Brandon Brandon Baillie Bardia Erica Greg	Gudmunson Henning Keach Nezhati Bonilla Bonnette	bgant@woodrodgers.com bgudmunson@dot.nv.gov bhenning@dot.nv.gov bhillaker@westwendovercity.com bhoehne@elkocountynv.net bigsage1@gmail.com bjoyous1@hotmail.com bkeach@dot.nv.gov blarkin@parks.nv.gov bnezhati@parametrix.com bonillaerica12@gmail.com BonnetteG@reno.gov	Nevada Department of Transpo
Brandon Brandon Baillie Bardia Erica Greg Christine	Gudmunson Henning Keach Nezhati Bonilla Bonnette Sylvester	bgant@woodrodgers.com bgudmunson@dot.nv.gov bhenning@dot.nv.gov bhillaker@westwendovercity.com bhoehne@elkocountynv.net bigsage1@gmail.com bjoyous1@hotmail.com bkeach@dot.nv.gov blarkin@parks.nv.gov bnezhati@parametrix.com bonillaerica12@gmail.com BonnetteG@reno.gov borges.christine@gmail.com	Parametrix Reno Police Department TIM Advocate
Brandon Brandon Brandon Baillie Bardia Erica Greg Christine Daniela	Gudmunson Henning Keach Nezhati Bonilla Bonnette Sylvester Botal	bgant@woodrodgers.com bgudmunson@dot.nv.gov bhenning@dot.nv.gov bhillaker@westwendovercity.com bhoehne@elkocountynv.net bigsage1@gmail.com bjoyous1@hotmail.com bkeach@dot.nv.gov blarkin@parks.nv.gov bnezhati@parametrix.com bonillaerica12@gmail.com BonnetteG@reno.gov borges.christine@gmail.com botald@clarkcountycourts.us	Parametrix Reno Police Department TIM Advocate District Court-Specialty Courts
Brandon Brandon Baillie Bardia Erica Greg Christine	Gudmunson Henning Keach Nezhati Bonilla Bonnette Sylvester	bgant@woodrodgers.com bgudmunson@dot.nv.gov bhenning@dot.nv.gov bhillaker@westwendovercity.com bhoehne@elkocountynv.net bigsage1@gmail.com bjoyous1@hotmail.com bkeach@dot.nv.gov blarkin@parks.nv.gov bnezhati@parametrix.com bonillaerica12@gmail.com BonnetteG@reno.gov borges.christine@gmail.com botald@clarkcountycourts.us bpetersen@rtcwasho.com	Parametrix Reno Police Department TIM Advocate
Brandon Brandon Brandon Baillie Bardia Erica Greg Christine Daniela	Gudmunson Henning Keach Nezhati Bonilla Bonnette Sylvester Botal	bgant@woodrodgers.com bgudmunson@dot.nv.gov bhenning@dot.nv.gov bhillaker@westwendovercity.com bhoehne@elkocountynv.net bigsage1@gmail.com bjoyous1@hotmail.com bkeach@dot.nv.gov blarkin@parks.nv.gov bnezhati@parametrix.com bonillaerica12@gmail.com BonnetteG@reno.gov borges.christine@gmail.com botald@clarkcountycourts.us bpetersen@rtcwasho.com brandon.brooks@cityofhenderson.com	Parametrix Reno Police Department TIM Advocate District Court-Specialty Courts
Brandon Brandon Brandon Baillie Bardia Erica Greg Christine Daniela	Gudmunson Henning Keach Nezhati Bonilla Bonnette Sylvester Botal	bgant@woodrodgers.com bgudmunson@dot.nv.gov bhenning@dot.nv.gov bhillaker@westwendovercity.com bhoehne@elkocountynv.net bigsage1@gmail.com bjoyous1@hotmail.com bkeach@dot.nv.gov blarkin@parks.nv.gov bnezhati@parametrix.com bonillaerica12@gmail.com BonnetteG@reno.gov borges.christine@gmail.com botald@clarkcountycourts.us bpetersen@rtcwasho.com brandon.brooks@cityofhenderson.com brandonward@dreamsafe.org	Parametrix Reno Police Department TIM Advocate District Court-Specialty Courts
Brandon Brandon Brandon Baillie Bardia Erica Greg Christine Daniela Blaine	Gudmunson Henning Keach Nezhati Bonilla Bonnette Sylvester Botal Petersen	bgant@woodrodgers.com bgudmunson@dot.nv.gov bhenning@dot.nv.gov bhillaker@westwendovercity.com bhoehne@elkocountynv.net bigsage1@gmail.com bjoyous1@hotmail.com bkeach@dot.nv.gov blarkin@parks.nv.gov bnezhati@parametrix.com bonillaerica12@gmail.com BonnetteG@reno.gov borges.christine@gmail.com botald@clarkcountycourts.us bpetersen@rtcwasho.com brandon.brooks@cityofhenderson.com breed@ci.elko.nv.us	Parametrix Reno Police Department TIM Advocate District Court-Specialty Courts Regional Transportation Comm
Brandon Brandon Brandon Baillie Bardia Erica Greg Christine Daniela Blaine Barbra	Gudmunson Henning Keach Nezhati Bonilla Bonnette Sylvester Botal Petersen Reid	bgant@woodrodgers.com bgudmunson@dot.nv.gov bhenning@dot.nv.gov bhillaker@westwendovercity.com bhoehne@elkocountynv.net bigsage1@gmail.com bjoyous1@hotmail.com bkeach@dot.nv.gov blarkin@parks.nv.gov bnezhati@parametrix.com bonillaerica12@gmail.com BonnetteG@reno.gov borges.christine@gmail.com botald@clarkcountycourts.us bpetersen@rtcwasho.com brandon.brooks@cityofhenderson.com brandonward@dreamsafe.org breed@ci.elko.nv.us BReid@dot.nv.gov	Parametrix Reno Police Department TIM Advocate District Court-Specialty Courts Regional Transportation Comm
Brandon Brandon Brandon Baillie Bardia Erica Greg Christine Daniela Blaine	Gudmunson Henning Keach Nezhati Bonilla Bonnette Sylvester Botal Petersen	bgant@woodrodgers.com bgudmunson@dot.nv.gov bhenning@dot.nv.gov bhillaker@westwendovercity.com bhoehne@elkocountynv.net bigsage1@gmail.com bjoyous1@hotmail.com bkeach@dot.nv.gov blarkin@parks.nv.gov bnezhati@parametrix.com bonillaerica12@gmail.com BonnetteG@reno.gov borges.christine@gmail.com botald@clarkcountycourts.us bpetersen@rtcwasho.com brandon.brooks@cityofhenderson.com brandonward@dreamsafe.org breed@ci.elko.nv.us BReid@dot.nv.gov brenda.hahn@dot.gov	Parametrix Reno Police Department TIM Advocate District Court-Specialty Courts Regional Transportation Comm
Brandon Brandon Brandon Brandon Baillie Bardia Erica Greg Christine Daniela Blaine Barbra Brenda	Gudmunson Henning Keach Nezhati Bonilla Bonnette Sylvester Botal Petersen Reid Hahn	bgant@woodrodgers.com bgudmunson@dot.nv.gov bhenning@dot.nv.gov bhillaker@westwendovercity.com bhoehne@elkocountynv.net bigsage1@gmail.com bjoyous1@hotmail.com bkeach@dot.nv.gov blarkin@parks.nv.gov bnezhati@parametrix.com bonillaerica12@gmail.com BonnetteG@reno.gov borges.christine@gmail.com botald@clarkcountycourts.us bpetersen@rtcwasho.com brandon.brooks@cityofhenderson.com brandonward@dreamsafe.org breed@ci.elko.nv.us BReid@dot.nv.gov brenda.hahn@dot.gov brenda.simmons@unlv.edu	Parametrix Reno Police Department TIM Advocate District Court-Specialty Courts Regional Transportation Comm
Brandon Brandon Brandon Brandon Baillie Bardia Erica Greg Christine Daniela Blaine Barbra Brenda Brenda	Gudmunson Henning Keach Nezhati Bonilla Bonnette Sylvester Botal Petersen Reid Hahn Morris	bgant@woodrodgers.com bgudmunson@dot.nv.gov bhenning@dot.nv.gov bhillaker@westwendovercity.com bhoehne@elkocountynv.net bigsage1@gmail.com bjoyous1@hotmail.com bkeach@dot.nv.gov blarkin@parks.nv.gov bnezhati@parametrix.com bonillaerica12@gmail.com BonnetteG@reno.gov borges.christine@gmail.com botald@clarkcountycourts.us bpetersen@rtcwasho.com brandon.brooks@cityofhenderson.com brandonward@dreamsafe.org breed@ci.elko.nv.us BReid@dot.nv.gov brenda.hahn@dot.gov brenda.simmons@unlv.edu Brendan.morris@unlv.edu	Parametrix Reno Police Department TIM Advocate District Court-Specialty Courts Regional Transportation Comm
Brandon Brandon Brandon Brandon Baillie Bardia Erica Greg Christine Daniela Blaine Barbra Brenda Brendan Brennan	Gudmunson Henning Keach Nezhati Bonilla Bonnette Sylvester Botal Petersen Reid Hahn Morris White	bgant@woodrodgers.com bgudmunson@dot.nv.gov bhenning@dot.nv.gov bhillaker@westwendovercity.com bhoehne@elkocountynv.net bigsage1@gmail.com bjoyous1@hotmail.com bkeach@dot.nv.gov blarkin@parks.nv.gov bnezhati@parametrix.com bonillaerica12@gmail.com BonnetteG@reno.gov borges.christine@gmail.com botald@clarkcountycourts.us bpetersen@rtcwasho.com brandon.brooks@cityofhenderson.com brandonward@dreamsafe.org breed@ci.elko.nv.us BReid@dot.nv.gov brenda.simmons@unlv.edu Brendan.morris@unlv.edu Brennan.White@Madd.org	Parametrix Reno Police Department TIM Advocate District Court-Specialty Courts Regional Transportation Comm Nevada Department of Transportation Mothers Against Drunk Driving
Brandon Brandon Brandon Baillie Bardia Erica Greg Christine Daniela Blaine Barbra Brenda Brendan	Gudmunson Henning Keach Nezhati Bonilla Bonnette Sylvester Botal Petersen Reid Hahn Morris	bgant@woodrodgers.com bgudmunson@dot.nv.gov bhenning@dot.nv.gov bhillaker@westwendovercity.com bhoehne@elkocountynv.net bigsage1@gmail.com bjoyous1@hotmail.com bkeach@dot.nv.gov blarkin@parks.nv.gov bnezhati@parametrix.com bonillaerica12@gmail.com BonnetteG@reno.gov borges.christine@gmail.com botald@clarkcountycourts.us bpetersen@rtcwasho.com brandon.brooks@cityofhenderson.com brandonward@dreamsafe.org breed@ci.elko.nv.us BReid@dot.nv.gov brenda.hahn@dot.gov brenda.simmons@unlv.edu Brendan.morris@unlv.edu	Parametrix Reno Police Department TIM Advocate District Court-Specialty Courts Regional Transportation Comm Nevada Department of Transpo

Bryant	Carpenter	bryant.carpenter@unlv.edu	
Bobbie	Sullivan	bsullivan@health.nv.gov	
Brian	Dodds	btdodds@dot.nv.gov	Nevada Department of Transpo
Bill	Thomas	bthomas@rtcwashoe.com	Regional Transportation Comm
		btrotter@so.churchill.nv.us	
Shane	Burton	burtos2@nv.ccsd.net	Clark County School District Po
		buucks@flhsemail.org	· ·
		bzana@dps.state.nv.us	
Christina	Turner	c.turner@health.nv.gov	
Carol	Deborde	c_deborde@charter.net	
Cody	Fulwiler	C9167F@LVMPD.COM	
Cole	Adema	cadema@washoecounty.gov	Washoe County Regional Medi
		calderonf@cityofnorthlasvegas.com	
Christoper	Cannon	cannonc@cityofnorthlasvegas.com	North Las Vegas Police Departr
		carlinpd_kbaty@frontier.com	
		carol.osip@cityofhenderson.com	
Cliff	Banuelos	cbanuelos@itcn.org	
Charlie	Colleton	cbcolleton@gmail.com	
Mayor Ed	Lawson	cboggan@cityofsparks.com	City of Sparks
,		cbowman@centralfirenv.org	,
Carrie	Brown	cbrown@nijc.org	National Indian Justice Center
		ccrawforth@cityofsparks.us	
Cameron	Crowell	ccrowell@unitedroadtowing.com	Freeway Service Patrol/Quality
		cddavis@dps.state.nv.us	
Chris	Dreyer	cdreyer@dps.state.nv.us	
011110	D. 0,01	ceggleston@medicine.nevada.edu	
		cfarstveet@winnemuccacity.org	
		CH.Miller@asm.state.nv.us	
Cameron (C.H.)	Miller	ch@chmillerfornevada.com	
Chad	Anson	chad.anson@c-agroup.com	CA Group Inc.
Orida	7113011	chambers.antonio@ymail.com	ort croup inc.
Connu	Harper	charper@washoeschools.net	
Chelsea	Price	Chelsea.price@medmen.com	
Offersea	TTICE	chiefofpolice@fpst.org	
		chigh@ccsnn.org	
Hally	Brown	childsafety@carson-family.org	Ron Wood Family Resource Cei
Holly Carol	Hill	chill968@aol.com	Washoe County Sheriff Rail Aux
			Washbe County sheriff Rail Aux
Chris	Rodriguez	chris.rodriguez@medmen.com	
Ola mila	Maal	christina.reyman@unlv.edu	La alda a al
Chris	Noel	Christophernoel12@gmail.com	Lockheed
Casey	Smith	cjsmith@dot.nv.gov	Nevada Department of Transpo
Christina	Karanikolas	ckaranikolas@lasvegasnevada.gov	City of Las Vegas
		ckinkead@washoecounty.gov	
		ckunz@westwendovercity.com	
Tami	Kostner	clientservices@mvdsl.com	
		clininger@hcsonv.com	
Carrie	Krupp	clkrupp@dps.state.nv.us	Nevada Dept of Public Safety -
		clkrupp@dps.state.nv.us	
Cesar	Lopez	clopez@woodrodgers.com	Wood Rodgers, Inc.
		clycmichele@sbcglobal.net	
Christy	McGill	cmcgill@doe.nv.gov	
clay	mcmanaman	cmcmanaman@benesch.com	
			_

Cole	Peiffer	colepeiffer@altaplanning.com	Alta Planning + Design
Colyn	Abron	colyn.abron12@gmail.com	
		community.service@duckwatertribe.org	
		cortney@pacecoalition.org	
Courtney	Coughenour	courtney.coughenour@unlv.edu	UNLV
Curtis	Palmer	cpalmer@dps.state.nv.us	Department of Public Safety, D
		cparsons@plpt.nsn.us	
Catherine	Petro	cpetro@westwendovercity.com	West Wendover Police Departr
		crowe@cityofsparks.us	
Colleen	Unterbrink	crunterbrink@dot.nv.gov	Nevada Department of Transpo
Rebecca	Cruz-Nanez	cruz-nanez@snhd.org	
Candace	Stowell	cstowell@rsic.org	Reno-Sparks Indian Colony
Chelsea	Stuenkel	cstuenkel@dps.state.nv.us	
Casey	Sylvester	CSylvester@dot.nv.gov	Nevada Department of Transpo
Carly	Thom	cthom@lyon-county.org	Lyon County Human Services
Colleen	Barrett	cwbarrett@nevada.unr.edu	
Christopher	Yarrow	cyarrow@dot.nv.gov	Nevada Department of Transpo
Debra	Miller	d.miller@dps.state.nv.us	Nevada Dept of Public Safety -
		d6588b@lvmpd.com	
Daryl	Rhoads	d6601r@lvmpd.com	
David	Stoddard	d7419s@lvmpd.com	Las Vegas Metropolitan Police
		dallen@health.nv.gov	
Damon	Hodge	damon_hodge@yahoo.com	
Delmo	Andreozzi	dandreozzi@elkocountynv.net	Elko County Comissioner
Darin	Franklin	darin.franklin@unlv.edu	University Police
		darrenw@yerington.net	
Damon	Schuetze	das@smlvlaw.net	
Dasha	Rotar	dasha.rotar@kimley-horn.com	
David	Astles	DAstles@washoecounty.us	
		dastles@washoecounty.us	
David	Giacomin	david.giacomin@kimley-horn.com	
		david.hardy@washoecourts.us	
		david.lasic@cityofhenderson.com	
		david.pinsker@madd.org	
David	Henry	david.s.henry9.mil@army.mil	Nevada Army National Guard
David	Strawn	David.Strawn@parsons.com	Parsons
Dave	Olson	davidolson@unr.edu	r di sons
Daysha	Catchings	daysha.catchings@rrpartners.com	R&R Partners
Daysna	outormigs	dbalaam@washoecounty.us	Nati i di tiloro
		dboruchowitz@co.nye.nv.us	
		dcoverley@douglasnv.us	
Dave	Cox	dcox@dps.state.nv.us	
Daniel	Doenges	ddoenges@rtcwashoe.com	Regional Transportation Comm
Dianne	Draper	ddraper@dmv.nv.gov	Regional Transportation comm
David	Dudley	ddudley@dps.state.nv.us	
David	Dudley	debbie.oneil@ihs.gov	
Deborah	Kuhls	deborah.kuhls@unlv.edu	Kirk Kerkorian School of Medic
Denotati	Nullia	destiny.hampton@umcsn.com	KIIK KEIKOHAH SCHOOLOLIVIEUK
Shital	Patel	devonsarina@gmail.com	
Jiillai	rater	dfromm@dot.nv.gov	
Duane	Conzoles	<u> </u>	
Duane	Gonzales Gordon	dgonzales@dot.nv.gov	Novada Stata Polica - Highway
Dan	GULUUTI	dgordon@dps.state.nv.us	Nevada State Police - Highway

David	Gordon	dgordon@nvcourts.nv.gov	Nevada Supreme Court
David	Greif	dgreif@dot.nv.gov	Nevada Department of Transpo
Dani	Hafeman	dhafeman@dps.state.nv.us	Nevada State Police - Highway
Deborah	Huff	dhuff@dps.state.nv.us	
David	Hunnel	dhunnel@dot.nv.gov	_
Diana	Maragakis	diana.maragakis@parsons.com	Parsons
	<u> </u>	dianea@carecoalltionnv.org	
Kurt	Dietrich	dietrichk@reno.gov	City of Reno
		director@churchillcoalition.com	
		director@elkofrc.org	
		director@frontiercommunity.net	
		director@nvsca.com	
Danny	Jones	djones@stssi.com	
Dale	Keller	dkeller@rtcwashoe.com	Regional Transportation Comm
		dkim@westwendovercity.com	9
		dkuhls@medicine.nevada.edu	
David	Lebaker	dlebaker@dps.state.nv.us	Nevada State Police - Highway
		dmelahn@washoeschools.net	The same courses a single same
Desmond	Muir	dmuir@dot.nv.gov	Nevada Department of Transpo
2 001110110		dnenzel@dps.state.nv.us	
Don	Gibbs	donald.d.gibbs2.mil@mail.mil	Nevada Army National Guard S
5011	0.000	dpelt@plpt.nsn.us	
Danja	Petro	dpetro@dot.nv.gov	Nevada Department of Transpo
David	Plisco	dplisco@alltrafficsolutions.com	Traffic Logix
Heith	Draper	draper.heith77@gmail.com	Trumo Logix
Dave	Solaro	dsolaro@washoecounty.gov	Washoe County
July	Thompson	dst_injurypreventionspecialist@outlook.com	vusilee deality
Donna	Stoller	dstoller@washoecounty.gov	Washoe County Juvenile Traffic
Dorma	otonoi	dswickard@douglasnv.us	vusinee dounty savernie Trume
		dtanaka@ag.nv.gov	<u> </u>
		dthomas@washoecounty.us	
David	Wade	dublindave@sbcglobal.net	
David	vvauc	dwoodard@washoecounty.gov	
		dzacharias@landerso.org	
		easterr@cityofnorthlasvegas.com	
		ebldheim@pershingcounty.net	
Eddie	Bowers	ebowers@dps.state.nv.us	Nevada State Police - Highway
Ludie	DOME! 2	echisholm@mineralcountynv.org	Nevada State Folice - Highway
Eric	Dojosus	edejesus@cityofsparks.us	Sparks Police Department
Eric	Dejesus Dornak	ejdornak@mmm.com	Sparks Police Department
	Paddock	ekgemt@gmail.com	Humboldt Conoral bosnital EM
Emily			Humboldt General hospital EM
Elizabeth	Lawrence	elawrence@carson.org	Novedo Stato Dolino I lighway
Erik	Lee	elee@dps.state.nv.us	Nevada State Police - Highway
Elliott	Johnson	elliott.johnson@washoecourts.us	<u></u>
Frio	MesC:II	elorentzen@washoeschools.net	Noveda Danastora to CT
Eric	MacGill	emacgill@dot.nv.gov	Nevada Department of Transpo
Emily	Silverman	emily.silverman@parsons.com	Parsons Kink Kantanian Calanda & Madia
Emily	Strickler	emily.strickler@unlv.edu	Kirk Kerkorian School of Medic
<u>Ericka</u>	Mora Campos	emoracampos@nevada.unr.edu	University of Nevada, Reno
Eric	Murphy	emurphy@co.nye.nv.us	Nye County Sheriff's office
Ed	Park	epark@rtcwashoe.com	<u> </u>
		eric.buck@cityofhenderson.com	

eric.denison@cityoff	nenderson.com
Follow I have delegated a substitute of the confidence of the conf	Landanian and
Eric Hawkins eric.hawkins@cityofl	
eric@nevadabroadca	<u> </u>
Eric Ford ericford@earthlink.r	net Wood Rodgers, Inc.
Elizabeth Stacy estacy@carson.org	
Evan Gunderson evan.gunderson@gn	
Joyce Buckingham executive_director@	
ezimmerman@linco	
f8941u@lvmpd.com	
familyfirst@mesquit	
Mohammad Farhan farhanm@rtcsnv.cor	
fceballos@remsa-cf.	
Johnny Fong fdes961536@aol.com	
felicia.sumler@unlv.	edu
felicia@nyecc.org	
Frank Hunewill fhunewill@lyon-cour	<u>, , , , , , , , , , , , , , , , , , , </u>
P.K. Handley fourfingerpro@mac.	
Fred Sakai fsak@pacbell.net	Washoe County CERT
Genevieve Swain g.swain@dps.state.n	
g9722c@lvmpd.com	<u> </u>
Theresa Gaisser gaissert@rtcsnv.com	
gantinoro@storeyco	unty.org
garritycpg@gmail.co	om
gcampbell@landerso	o.org
gdluna@dps.state.nv	v.us
Graham Dollarhide gdollarhide@rtcwasl	hoe.com Regional Transportation Comm
ghames@storeycour	nty.org
Guinevere Hobdy ghobdy@dot.nv.gov	
Gina Espinosa-Salcedo gina.espinosa-salced	lo@dot.gov National Highway Traffic Safety
Glen Hughes glen.hughes@cityofh	nenderson.com Henderson Police Department
gmott@dps.state.nv	us
gpadesk@health.nv.	gov
grants@fpst.org	
gravattj@cityofnorth	nlasvegas.com
greg.walaitis@renov	vn.org
greg@clearcounsel.c	com
Glenn Rigdon grigdon@dps.state.n	nv.us Nevada State Police - Highway
Jennifer Grube grubejl@nv.ccsd.net	<u> </u>
Gary Smith gsmith@dps.state.nv	, and the second
Glen Taylor gtaylor@dps.state.nv	
gtaylor@dps.state.nv	·
gwoyciehowsky@cit	
h8297d@lvmpd.com	•
Keith Habig habigkr@nv.ccsd.net	
habigkr@nv.ccsd.net	•
hallie.lyons@unlv.ed	
han-fen.hu@unlv.ed	
Hannah Barti hannah.barti@unlv.eu	
Hao Xu haox@unr.edu	University of Nevada, Reno
haox@unr.edu haox@unr.edu	University of Nevada, Reno
	ondrivers org
Kelly Browning HARMAN@impactte	
hartd@cityofnorthla	isveyas.cuiii

	hcroft@bcnv.org	
DeGoey	hdegoey@dps.state.nv.us	
	heather.brown@washoecourts.us	
	heather.carson@cityofhenderson.com	
Watson	heather.safekids@gmail.com	CarSeatSite
	heather@hickoryridgegroup.org	
	hegnads@nv.ccsd.net	
	helder@winnemuccacity.org	
Hickman	hickmanj@cityofnorthlasvegas.com	North Las Vegas Police Departi
	hickswilsont@cityofnorthlasvegas.com	
	hickswilsont@cityofnorthlasvegas.com	
Arnold	hla@clarkcountynv.gov	
Hong		CA Group Inc.
<u> </u>		•
Hollingsworth		Reno Police Department-Traffi
		Washoe County CERT
•	<u> </u>	
	U	
	<u> </u>	
Hutchinson		City of Reno
		Sparks Police Department
	3 1	Boulder City Police Departmen
riam		Bediaer eng renee Bepartmen
Mclov		
IVICOOY		
Deforme		
		University of Nevada, Las Vega
1310111		Offiversity of Nevada, Las Vega
Richter		
	•	Mothers Against Drunk Driving
1 0010	, .	Wothers Against Drank Driving
	•	
Mischlor	, , , , , , , , , , , , , , , , , , , ,	CA Group Inc.
		CA Group Inc.
Riciaius		
Poohnor	· ·	
	<u> </u>	
	•	
	•	Novada Danartmant of Transa
	<u> </u>	Nevada Department of Transpo
Roetuer	•	Nevada Department of Transpo
Di makami di		
	•	Nevedo Dansatas at 1684
	<u> </u>	Nevada Department of Motor
Carmona	jcarmona@storeycounty.org	Storey County
11		
Hernandez	jchernandez@dot.nv.gov jcleppe@centralfirenv.org	Nevada Department of Transpo
	Watson Hickman Arnold Hong Hollingsworth Benschop Hua Hutchinson Carl Ham McJoy Deforge Lam Islam Richter Poole Mischler Richards Boehner Bell Benoit Bickett Boether Buratczuk Butler	DeGoey

John	Davis	jdavis@unr.edu	
		jdecker@dmv.nv.gov	
James	DeHaven	jdehaven@dmv.nv.gov	Nevada Department of Motor
Joe	Dibble	jdibble@washoecounty.gov	Washoe County Health District
		jdickey@carson.org	
Jonathan	Dondero	jdondero@dps.state.nv.us	
Jenna	Dykes	jdykes@lyon-county.org	Lyon County Human Services
		jeanne.safekids@gmail.com	
Jordan	Daker	jedaker@dot.nv.gov	Nevada Department of Transpo
		jeddowes@outlook.com	
Jay	Park	jee.park@unlv.edu	University of Nevada, Las Vega
Jeff	Payne	jeff@driversedge.org	<u> </u>
Jeff	Garrett	jeff@nevada-drive-academy.com	
Jeff	Pritchett	jeffp@mob-traffic.com	
Jeff	Graham	jeffrey.graham@dot.nv.gov	Nevada Department of Transpo
		jemccutcheon@nyecountynv.gov	
Jennifer	Corrigan	jennifer.corrigan@ihs.gov	Indian Health Service
		jennifer.findlay@dignityhealth.org	
Jennifer	lveson	Jennifer.lveson@washoeschools.net	Washoe County School District
Jennifer	Pharr	jennifer.pharr@unlv.edu	Tradition country content bloth los
3011111101	THAIT	jennifer.verive@wnc.edu	
Jennifer	Ramirez	Jennifer@carson-family.org	Ron Wood Family Resource Ce
Jennifer	Baker	jenniferinservice@gmail.com	Performance Engagement Con-
Jenny	Price	jenny.price@dot.nv.gov	Nevada Department Of Transp
Jon	Erb	jerb@co.douglas.nv.us	'
Jon	Ericson	jericson@cityofsparks.us	
Jess	Rosner	jess@nyecc.org	NyECC
		jessica.gurley@clarkcountynv.gov	,
Janie	Fromm	jfromm@dot.nv.gov	
John	Galicia	jgalicia@police.unr.edu	University Police Department,
Jonathan	Gleave	jgleave@mesquitenv.gov	Mesquite Police Department
Jace	Gledhill	jgledhill@dot.nv.gov	Nevada Department of Transpo
John	Glenn	jglenn@bcnv.org	Trovada Bopai tillollit oli Transpo
301111	GIGHH	jgoodsell@mesquitenv.gov	
Juan	Hernandez	jhernandez@dot.nv.gov	
Jeff	Howell	jhowell@dps.state.nv.us	Nevada State Police - Highway
3011	Howen	jill.tuley@unlv.edu	We vada State Folice Trigitway
Jim	Ceragioli	jim.ceragioli@c-agroup.com	CA Group Inc.
JIIII	ocragion	jim.morrow@unlv.edu	CA Group IIIc.
		jingraham@washoecounty.us	
Johnean	Morrison	jjmorrison@dps.state.nv.us	Nevada Dept of Public Safety -
Johnean	10101113011	jjnornson@ups.state.nv.us jjohn@plpt.nsn.us	Nevaua Dept of Fublic Safety -
		jjones@landerso.org	
		jjwatts@eurekacountynv.gov	
lordon	Vaazmarak		Novada Donartment of Transpor
Jorden Jorica	Kaczmarek	jkaczmarek@dot.nv.gov	Nevada Department of Transpo
Jenica	Keller	jkeller@dot.nv.gov	Nevada Department of Transpo
Jules	Laprairie	jlaprairie@dps.state.nv.us	Nevada State Police - Highway
		jletos@dps.state.nv.us	
1	N A - ± -	jlrobinson@dmv.nv.gov	Mayords David a CD 111 C C C
Judith	Mata	jmata@dps.state.nv.us	Nevada Dept of Public Safety -
		jmathes@elkocountynv.net	
		jmaurizio@co.nye.nv.us	

Justin	McDonald	jmcdonald@dps.state.nv.us	Office of Traffic Safety, Nevada
Jim	Merrill	jmerrill@trafficlogix.com	omice of frame earety/frevauc
31111	Wierrin	jmeyer2@co.douglas.nv.us	
Jim	Nichols	jnichols@tmcc.edu	
Jennette	Oakes	joakes@eurekacountynv.gov	Eureka County EMS
Joe	Joseph	joe.joseph.1@us.af.mil	Edicka codinty Eivis
John	Coder	JOHN.CODER@DOT.NV.GOV	Nevada Department of Transp
John	Karachepone	john.karachepone@jacobs.com	Nevada Bepartment of Transp
Jessica	Johnson	johnsonjes@snhdmail.org	
Jessica	JOHNSON	jolaciregui@washoecounty.us	
Jonathan	Dickinson	Jon@sierratt.com	Sierra Transportation Technolo
Jonathan	Pasternack	jonathan.pasternack@kimley-horn.com	Sierra Transportation recinion
Jonathan	Tasternack	jonesps@nv.ccsd.net	
Jorge	Montano	jorge.montano-figueroa@renown.org	Renown Health
Jose	Salinas	jose.salinas.5@us.af.mil	Renown Health
JP	Woyton	JP.WOYTON@PARSONS.COM	Parsons
Joey	Paskey	jpaskey@lasvegasnevada.gov	City of Las Vegas
Julia	Peek	jpeek@health.nv.gov	only or Eas Vegas
Juliu	I COR	jpeters@hcsonv.com	
Jennifer	Pitts	jpitts@dmv.nv.gov	
Jae	Pullen	jpullen@dot.nv.gov	Nevada Department of Transp
Jennifer	Rangel	jrangel@scramnv.com	Nevada Department of Transp
Julie	Redmond	jredmond@lyon-county.org	Lyon County Sheriff's Office
Josh	Rhein	jrhein@parks.nv.gov	Nevada State Parks
10311	KIICIII	jrhein@parks.nv.gov	Nevaua State Faiks
John	Rimington	jrimington@dot.nv.gov	Nevada Department of Transpo
JUIIII	Killington	jross@drugfreelasvegas.org	Nevaua Department of Transpi
Jason	Walker	jrwalker@washoecounty.us	
Joshua	Schmid	jschmid@trpa.gov	Tahoo Dogional Dianning Agon
JODY	STEELE		Tahoe Regional Planning Agenda
Jaime	Stout	jsteele@dot.nv.gov	Masquita Police Department
		jstout@mesquitenv.gov	Mesquite Police Department
Jason	Stultz	jstultz@dot.nv.gov jtrevino@washoeschools.net	Nevada Department of Transpo
loimo	Tuddoo	•	Neurale Department of Transp
Jaime	Tuddao	jtuddao@dot.nv.gov	Nevada Department of Transpo
Juan	Balbuena-Merle	juan.balbuena@dot.gov	Federal Highway Administration
Janet	Berry	judge.berry@gmail.com	
Michael	Montero	judge.monteronvjol@gmail.com	
Judzia	Bombard	judzia.bombard@unlv.edu	
James	Weston	jweston@rtcwashoe.com	Regional Transportation Comm
Jeff	Wilbrecht	jwilbrecht@rtcwashoe.com	Regional Transportation Comm
Jan	Morris	jwmorris@judges.org	
.,		jwray@mesquitenv.gov	
Kailie	Sonneville	k.sonneville@dps.state.nv.us	Nevada Dept of Public Safety -
		k10140m@lvmpd.com	
Kevin C	Barker, PhD	k6452b@lvmpd.com	Las Vegas Metropolitan Police
Kara	Mueller	kara.mueller@dot.gov	
Karl	Nieberlein	karl.nieberlein@tylertech.com	Tyler Technologies
Kassady	Kale	kassady@carson-family.org	Ron Wood Family Resource Ce
Katherine	Tallan	katherine.tallan@cjc.oregon.gov	Oregon Criminal Justice Comm
Katie	Ryan	katie.ryan@dignityhealth.org	
Katherine	Joines	KatsPTLV@gmail.com	
		kcarr@cityofcarlin.com	

		kdarnall@lasvegasnevada.gov	
		kdefer@dps.state.nv.us	
Kevin	Larsen	kdlarsen@utah.gov	Utah DPS/ Highway Safety Office
		kelgan@esmeraldacountynv.org	
Kelly	Officer	kelly.j.officer@oregon.gov	Oregon Criminal Justice Comm
Kelly	Orr	kelly.ttcreno@gmail.com	The Tow Truck Company
		kelly@babysbounty.org	. ,
		kelseyjsmith87@gmail.com	
Gena	Kendall	kendallg@rtcsnv.com	
Ken	Stynen	Kenneth.Stynen@WashoeSchools.net	
		kfield@renoairport.com	
		kfurlong@carson.org	
		kgehman@fallonnevada.gov	
KG	Kristen Greenhut	kgreenhut@dot.nv.gov	Nevada Department of Transpo
Kerri T.	Heward	KHeward@washoecounty.us	
		khill@elkocountynv.net	
Kevin	Honea	khonea@dps.state.nv.us	
Kim	Peters	kim.peters@parsons.com	Parsons
Kimberly	Henderson	kimberly@thetowtruckco.com	The Tow Truck Company
J		kiserma@nv.ccsd.net	
		kiwanis_bikes@sbcglobal.net	
Katherine	Jacobi	kjacobi@nvrestaurants.com	
Andrew	Kjellman	kjellmana@rtcsnv.com	
	,	kjones@cityofcarlin.com	
		kknapp@storey.k12.nv.us	
		klee@lcso-nv.org	
Kenneth	Lowell	klowell@dps.state.nv.us	Nevada State Police - Highway
Kevin	Malone	kmalone@dmv.nv.gov	Nevada Department of Motor
Kevin	Maxwell	kmaxwell@dot.nv.gov	Nevada Department of Transpo
		kmetz@renown.org	
Kelly	Norman	knorman@carson.org	Carson City Public Works/CAMI
Douglas	Konersman	konersman@gmail.com	
3		kotero@mesquitenv.gov	
Scott	Hall	koukoutamba@gmail.com	
Kelly	Thomas-Boyers	kreneetb@aol.com	
Kristine	Deveza	kristine@aceable.com	
		krooker@dps.state.nv.us	
Kenneth	Siri	ksiri@dot.nv.gov	Nevada Department of Transpo
Kyle	Stone	kstone@elkocitynv.gov	City of Elko Fire Department
Kevin	Strozzi	kstrozzi@dot.nv.gov	Nevada Department of Transpo
Kristina	Swallow	kswallow@dot.nv.gov	
		kswooden@interact.ccsd.net	
Kevin	Tice	ktice@dps.state.nv.us	Nevada Dept of Public Safety -
		kunze@reno.gov	'
Kurt	Kendro	Kurt.Kendro@parsons.com	Parsons/Hawaii Freeway Servic
Kwaku	Boakye	kwaku.boakye@arcadis.com	Arcadis, US
Kenyon	Walch	kwalch@lcso-nv.orG	Lincoln County Sheriff's Office
Kris	Wilson	kwilson@dps.state.nv.us	
Kandee	Bahr Worley	kworley@dot.nv.gov	Nevada Department of Transpo
Kim	Smith	ky.smith@dps.state.nv.us	The state of the s
Ку	Plaskon	ky@nevada.unr.edu	Truckee Meadows Bicycle Allia
Kaizad	Yazdani	kyazdani@clarkcountynv.gov	in and a strong of the final

Kyle	Curtis	kyle.curtis@rrpartners.com	R&R Partners
Karim	Yousuf	kyousuf@dot.nv.gov	Nevada Department of Transpo
		kzcrowe@charter.net	
		l6780g@lvmpd.com	
		la_marker@yahoo.com	
		laguire@nvcourts.nv.gov	
		lanie1960@sbcglobal.net	
Laura	Gryder	Laura.Gryder@unlv.edu	Kirk Kerkorian School of Medic
		laura.nelson@cityofhenderson.com	
		laura@nyecc.org	
Laura	Oslund	laura@pacecoalition.org	PACE Coalition
Laurie	Sanders	Laurie.Sanders@csn.edu	College of Southern Nevada
		laurie@bikerdown.org	
Michael	Lawton	LawtonM@reno.gov	Reno Police Department
		lbingaman@elkocountynv.net	
Lea	Case	lc@belzcase.com	Belz & Case Government Affair
Lea	Cartwright	lc@jkbelz.com	
Lorin	Correll	lcorrell@dps.state.nv.us	Nevada State Police - Highway
Leah	Guevara	leah@evfs.org	East Valley Family Services
Leah	Sisemore	leah@impactteendrivers.org	Impact Teen Drivers
Lindsey	Lee	leeli@clarkcountycourts.us	Eighth Judicial District Court
Joe	Lever	leverj@reno.gov	
	2010.	leverj@reno.gov	
Vincent	Lewis	lewisv@cityofnorthlasvegas.com	
LaShonn	Ford	lford@dot.nv.gov	Nevada Department of Transpo
		lgenasci@ccsnn.org	
		lgibson@rtcwashoe.com	
		lhildebrand@fallonnevada.gov	
Loy	Hixson	Ihixson@dps.state.nv.us	
Gina	Yorks	like2bike@sbcglobal.net	Nevada Rider
Onia	TOTAL	linda.allred@dps.state.nv.us	Trovada Masi
Lindsay	Saner	lindsay.saner@kimley-horn.com	Kimley-Horn
Lindsey	Valdez	lindsey.valdez@madd.org	Mothers Against Drunk Driving
Lisa	Schilling	Lisa.Schilling@atkinsglobal.com	Atkins
Liou	comming	llee@douglasnv.us	, titali is
		llove@co.douglas.nv.us	
		Imaupin@bbbsnn.org	
Lisa	Kordonowy	Imkordonowy@dot.nv.gov	Nevada Department of Transpo
Lisa	Rordonowy	lohlin@washoeschools.net	Nevada Bepartment of Transpe
		lorifrielframe@gmail.com	
Christopher	Lourenco	lourec@nv.ccsd.net	Clark County School District Po
James	Lovett	lovettj6@unlv.nevada.edu	olark doality dolladi bistrict i d
Junics	LOVCII	lowen@co.douglas.nv.us	
Lorena	Perez	lperez@dps.state.nv.us	
Lacey	Tisler	Itisler@dot.nv.gov	Nevada Department of Transpo
Dente	Brandyn	luckydente@cox.net	Trevada Department of Hallspo
Laura	Vargo	Ivargo@dot.nv.gov	Nevada Department of Transpo
Laui a	varyu	lvolkov@ag.nv.gov	ivevada Department di Halispo
		lwalker@remsa-cf.com	
Lindo	Moul		
Linda	Weyl	lweyl@tprco.com	Novada Danastmant of Transact
Loren	Wilkie	lwilkie@dot.nv.gov	Nevada Department of Transpo
		lyndsay.ifo@unlv.edu	

		lyngar@judges.org	
Meg	Matta	m.matta@dps.state.nv.us	Nevada Dept of Public Safety -
Michael	Kendrick	m13013k@lvmpd.com	
Michael	Campbell	m393c@nv.ccsd.net	Clark County School District Po
Michael	Lemley	M5826L@lvmpd.com	
Michael	Stypa	M8652S@LVMPD.COM	
Mike	Thiele	m9199t@lvmpd.com	Las Vegas Metropolitan Police
Macie	Tuell	macietuell@yahoo.com	
Mark	Forgues	maforgue@up.com	Union Pacific Railroad Co.
Mallory	Otto	Mallory.otto@dot.nv.gov	Nevada Department of Transpo
		mamer.michael@live.com	
Gabby	Estrada	maria.estrada3@clarkcountynv.gov	
		marka@unr.edu	
Mark	Kerber	markkerber@allstate.com	
Marlaina	Porter	marlaina@nyecc.org	NyECC
Martin	Stephens	martin.stephens@ihs.gov	Indian Health Service
Matthew	Sosa	marvelousmatts@gmail.com	
Matt	Reudelhuber	matthew.reudelhuber@roadsafetraffic.com	RoadSafe Traffic Systems
		maureen.lowe@clarkcountynv.gov	
Robert	Mayer	mayerra1@nv.ccsd.net	
Maurice	Bascom	mbascom@dot.nv.gov	Nevada Department of Transpo
Matthew	Boog	mboog16@nevada.unr.edu	University of Nevada, Reno
Maya	Bourgeois	mbourgeois@dot.nv.gov	
Matt	Cambron	mcambron@dps.state.nv.us	Nevada Dept of Public Safety -
Monica	Emmerich-Choi	mchoi@dot.nv.gov	Nevada Department of Transpo
Michele	Chrystal	mchrystal@rtcwashoe.com	Regional Transportation Comm
		mclane.miles@gmail.com	
Michael	Colety	mcolety71@gmail.com	Kimley-Horn
Misty	Crank	mcrank@lyon-county.org	Lyon County Human Services
		mcsosheriff@mineralcountynv.org	
Mike	Cullen	mcullen3171@gmail.com	Cullen for Storey County Sherif
Marc	Cutler	mcutler@dot.nv.gov	
		mdarragh@centralfirenv.org	
Michael	Diamond	mdiamond@dps.state.nv.us	
Michael	Diaz	mdiaz@washoecounty.gov	
		mdiaz@washoecounty.gov	
		mdzyak@dps.state.nv.us	
Mike	Edgell	medgell@dps.state.nv.us	
Meg	Merry	meg.merry@kimley-horn.com	
· ·	•	melinda.case@hcahealthcare.com	
		melissa.lusch@clarkcountynv.gov	
		melissa.saragosa@clarkcountynv.gov	
Merika	Charupoom	merika.charupoom@unlv.edu	UNLV Traffic Safety Research T
Mike	Thompson	methompson@unr.edu	University Police Department,
Michelle	Farmer	mfarmer@dps.state.nv.us	
Michael	Fuess	mfuess@dot.nv.gov	Nevada Department of Transpo
		mgander@unr.edu	
		mgarner@eurekacountynv.gov	
		mgarrier & carekacountym.gov	
Mario	Gomez	mgomez@dot.nv.gov	Nevada Department of Transpo
<mark>Mario</mark>	Gomez		Nevada Department of Transpo
Mario Michelle	Gomez Hawvichorst	mgomez@dot.nv.gov	Nevada Department of Transpo

Mark	Hill	mhill@washoecounty.gov	Washoe County Juvenile Servic
Matthew	Hinkel	mhinkel@dot.nv.gov	Nevada Department of Transpo
		michele.padilla@unlv.edu	
Michelle	Dullanty	michelle.dullanty@dot.nv.gov	
Michelle	Sanders	michelle.sanders888@gmail.com	NeuroRestorative - Reno
Mike	Colety	mike.colety@kimley-horn.com	
Michael	Montero	mikemontero@hcdcnv.com	Sixth Judicial District Court - Ne
Michael	Kees	mikokees@gmail.com	Point of Impact
Mike	Janssen	mjanssen@lasvegasnevada.gov	
TVIIICO	341105011	mjongsma@renoairport.com	
		mkirkland@esmeraldacountynv.org	
		mlbaker@interact.ccsd.net	
		mlhoffman@da.washoecounty.us	
		mmancebo@cityoflovelock.com	
		mmarquez@mesquitenv.gov	
Matt	McLaughlin	mmclaughlin@dps.state.nv.us	
Martin	Mleczko	mmleczko@dps.state.nv.us	Nevada State Police - Highway
TVICII CITT	WHOOLKO	mmolt@co.nye.nv.us	Novada state i silce i ingilivaj
		mmoreno@rtcwashoe.com	
Monica	Myles	mmyles@nvdonor.org	Nevada Donor Network
Kaliegh	Bowen	mnmskye1986@gmail.com	Casa De Vida
Ranogri	Bowon	mohamed.kaseko@unlv.edu	ousa Do Vida
Maurilio	Olivares	molivares@dot.nv.gov	
Molly	O'Brien	molly.obrien@kimley-horn.com	Kimley-Horn
Matt	Moore	MooreM@reno.gov	Reno Police Department
Meg	Ragonese	mragonese@dot.nv.gov	Kene i once Bepartment
Matthew	Raker	mraker@cityofsparks.us	Sparks Police Department
Marc	Ramirez	mramirez@dot.nv.gov	Nevada Department of Transpo
IVIGIO	Ruilli 02	mreed@plpt.nsn.us	Novada Bopartment of Transpt
Carl	Schroeder	mschroeder-dar@att.net	REMSA
Scott	Simon	msimon@dps.state.nv.us	Nevada State Police - Highway
Maggie	Saunders	msllllegz@gmail.com	
Susan	Martinovich	msmartinovich@hntb.com	HNTB
Matt	Smith	msmith@carson.org	Carson City Sheriff's Office
Martin	Strganac	mstrganac@dot.nv.gov	Nevada Department of Transpo
Michael	Thompson	mthompson@roadsafetraffic.com	
Matthew	Triplett	mtriplett@lasvegasnevada.gov	
Matthow	mpiott	mvbilling@lyon-county.org	
		mvcfrc@mvdsl.com	
		mwashington@ag.nv.gov	
Marquis	Williams	mwilliams@carson.org	Carson City Public Works
Nicole	Alberti	nalberti@washoecounty.us	saresr eng r azne rreme
Nannette	Melamed	nannettemelamed@gmail.com	
Nathan	Tea	nathanforleadership@gmail.com	
Naveen	Veeramisti	Naveen.Veeramisti@atkinsglobal.com	Atkins
Naveen	Veeramisti	Naveen.Veeramisti@atkinsglobal.com	7 ((()))
ravoon.	voorannou	ncollins@eurekacountynv.gov	
Nicole	Date	ndate@dot.nv.gov	Nevada Department of Transpo
Nick	Haven	nhaven@trpa.gov	Totala Sopartment of Transpt
		niannacchione@carson.org	
Niguel	Williams	niguelwilliams@msn.com	
Miguel	vviiiiaiiis	nijc@aol.com	
		rijoe donooni	

		nixl@cityofnorthlasvegas.com	
Natasha	Koch	nkoch@dps.state.nv.us	
Nancy	Laffey	nlaffey@appliedpavement.com	Nevada Local Technical Assista
Natalie Natalie	Lieb	nlieb@dot.nv.gov	Nevada Department of Transp
Nellie	Martinez	nmartinez@remsa-cf.com	Remsa Health
Nanette	Maxwell	nmaxwell@dot.nv.gov	
Nick	Nordyke	nnordyke@dps.state.nv.us	Nevada Dept of Public Safety -
Tony	Roth	nroth@dps.state.nv.us	Nevada State Police - Highway
Nova	Simpson	nsimpson@dot.nv.gov	Nevada Department of Transp
Natasha	Valiska	nvaliska@lyon-county.org	Lyon County Human Services
Lou	Lorenzo	ny2nv06@hotmail.com	
Oscar	Fuentes	ofuentes@dot.nv.gov	Nevada Department of Transp
		oingram@interact.ccsd.net	
Oliver	Ojan	oliverojan@me.com	
	- ,	osp@unlv.edu	
		ospadmin@unr.edu	
		p4584k@lvmpd.com	
Paul	McCullough	p5617m@lvmpd.com	
. aa.	Wiodinodgii	pacecoalition@frontiernet.net	
		paddocke@hghospital.org	
Peter	Aiyuk	paiyuk@dot.nv.gov	Nevada Department of Transp
Laura	Palmer	palmerl@snhdmail.org	Nevada Bepartment of Transp
FY2024 Listse	rve contact list	<u>, </u>	
		a15306w@lvmpd.com	
Adam	Anderson	aanderson@dps.state.nv.us	Nevada Dept of Public Safety -
Allison	Anderson	aanderson@i80gold.com	i-80 Gold
Aaron	Forgey	aaronf@kraftsussman.com	
Amanda	Brandenburg	abrandenburg@dps.state.nv.us	Nevada Dept of Public Safety -
		abrandenburg@dps.state.nv.us	
Andrew	Castaneda	acastaneda@mesquitenv.gov	Mesquite Police Department
		aclark@bgcsnv.org	
Alex	Crocket	acrocket@adsd.nv.gov	
Amy	Cummings	acummings@parametrix.com	Parametrix
Adam	Garcia	adam.garcia@unlv.edu	
Amy	Davey	adavey@dps.state.nv.us	Nevada Dept of Public Safety -
		admin@frontiercommunity.net	
Adrea	Korthase	adreak@judges.org	National Judicial College
Amy	Fitch	afitch@unr.edu	
Anthony	Francone	afrancone@plpt.nsn.us	Pyramid Lake Paiute Tribe
Andrew	Granata	agranata@dps.state.nv.us	Nevada State Police - Highway
Donna	Trauger	agranolachic@gmail.com	DMG SF INC
Lia	Grimaldi	agrimaldi@lasvegasnevada.gov	City of Las Vegas
		aheinz@remsa-cf.com	<u> </u>
Alexis	Hill	ahill@washoecounty.gov	Washoe County Commissioner
		ahollister@so.churchill.nv.us	,
		ahowald@dps.state.nv.us	
Albert	Jacquez	ajacquez@dot.nv.gov	Nevada Department of Transp
Andrew	Jayankura Jayankura	ajayankura@rtcwashoe.com	Regional Transportation Comn
101 0 00	Jajarikara	albert@nyecc.org	Mograndi Transportation domin
Alec	Oltman	alec@nbsco.com	
Ali	Caliendo	ali@fosterkinship.org	
/ WI	Galicituo	une tosterkinsinp.org	

		"	
		alicia.lerud@washoecourts.us	
		alison.olson@madd.org	
		alma.angeles@hcahealthcare.com	
Amanda	Pearson	amanda.pearson@clarkcountynv.gov	Las Vegas Justice Court
		amarin@elkocountynv.net	
		amelendez@rsic.org	
Anastacia	Melendy	amelendy@washoecounty.gov	
Anthony	Munoz	amunoz@dps.state.nv.us	
		amy.davey@dps.state.nv.us	
		amy.gros-louis@unlv.edu	
		amy.runge@umcsn.com	
		amy.smitherman@unlv.edu	
Ana	Reyes	ana.reyes@unlv.edu	
Anabel	Hernandez	anabel.hernandez@kimley-horn.com	
Andrew	Bennett	andrew.bennett@clarkcountynv.gov	
		angel.cardenas@humboldtcountynv.gov	
Adam	Nicholson	anicholson@pershingcountynv.gov	Pershing County Sheriff's Office
		anicholson@pershingcountynv.gov	<u> </u>
Ann	Taylor	annt@evfs.org	
Anthony	Ramos	anthony.ramos@clarkcountynv.gov	
Austin	Osborne	aosborne@storeycounty.org	Storey County
Andy	Overson	aoverson@whitepinecountynv.gov	White Pine County Sheriff's Of
Angela	Parsons	aparsons@dot.nv.gov	Nevada Department of Transpo
		apartipilo@co.douglas.nv.us	
		apaz@unlv.edu	
		april.thomas@clarkcountynv.gov	
Armando	Limon	ARLimon23@att.net	College of Southern Nevada
		ashleigh.angell@unlv.edu	
Ashley	Berriochoa	ashleyb@nevadaagc.org	Nevada Chapter AGC
Jennifer	Baker	askjennbaker@gmail.com	The same of the part of the pa
	<u> </u>	asosa@cityofsparks.us	
Ati	Abad	atefeh.abad@atkinsglobal.com	
Chuck	Ayers	ayerschuck55@yahoo.com	Mr. Chuck's Driving Academy
Andrew	Yoxsimer	Ayoxsimer@washoeschools.net	wir. Shaok 3 Briving Adademy
Andrew	TOASITTICI	b8266f@lvmpd.com	
David	Bandbaz	bandbd1@unlv.nevada.edu	
David	Dariubaz	barbara.mason@westcare.com	
Barbara	Mirman	barbara.mason@westcare.com barbmirman@yahoo.com	
Solome	Barton	bartons@cityofnorthlasvegas.com	
Solonie	Dai luii	bbobadilla@unr.edu	
		bboren@plpt.nsn.us	
Cono	Schriber	<u> </u>	
Gene		bd2dbn22@yahoo.com	Community Chost Inc
Rebecca	Singleton	becca@communitychestnevada.net	Community Chest, Inc.
Jesus Delimete	Leanos	beernbikes007@gmail.com	Nevada Rider
Belinda	Takhar	belinda@carson-family.org	Ron Wood Family Resource Ce
Bertille	iviavegam Tang	o A bertille.mavegamtango@unlv.edu	University of Nevada, Las Vega
		bes1.ddf@gmail.com	
		betsy.avila@clarkcountynv.gov	
D	0	bferguson@mineralcountynv.org	W 18
Bryan	Gant	bgant@woodrodgers.com	Wood Rodgers, Inc.
Brandon	Gudmunson	bgudmunson@dot.nv.gov	Nevada Department of Transpo
Brandon	Henning	bhenning@dot.nv.gov	

		bhillaker@westwendovercity.com	
		bhoehne@elkocountynv.net	
		bigsage1@gmail.com	
		bjoyous1@hotmail.com	
Baillie	Keach	bkeach@dot.nv.gov	
Daille	Reacii	blarkin@parks.nv.gov	
Bardia	Nezhati	bnezhati@parametrix.com	Parametrix
Erica	Bonilla	bonillaerica12@gmail.com	i di diffeti ix
Greg	Bonnette	BonnetteG@reno.gov	Reno Police Department
Christine	Sylvester	borges.christine@gmail.com	TIM Advocate
Daniela	Botal	botald@clarkcountycourts.us	District Court-Specialty Courts
Blaine	Petersen	bpetersen@rtcwasho.com	Regional Transportation Comm
Diamie	r eterseri	brandon.brooks@cityofhenderson.com	Regional Transportation Comin
		brandonward@dreamsafe.org	
		breed@ci.elko.nv.us	
Barbra	Reid	BReid@dot.nv.gov	Nevada Department of Transpo
Brenda	Hahn	brenda.hahn@dot.gov	Nevada Department of Transpo
Dicilua	Halli	brenda.rimmedor.gov brenda.simmons@unlv.edu	
Brendan	Morris	Brendan.morris@unlv.edu	
Brennan	White	Brennan.White@Madd.org	Mothers Against Drunk Driving
Michael	Browett	BrowettM@reno.gov	Reno Police Department
	Penalosa	bryanpenalosa@gmail.com	Keno Folice Department
Bryant	Carpenter	bryant.carpenter@unlv.edu	
Bryant Bobbie	Sullivan	bsullivan@health.nv.gov	
Brian	Dodds	btdodds@dot.nv.gov	Nevada Department of Transpo
Bill	Thomas	bthomas@rtcwashoe.com	Regional Transportation Comm
DIII	HIOHIas	btrotter@so.churchill.nv.us	Regional Transportation Comm
Chana	Burton	burtos2@nv.ccsd.net	Clark County School District Po
Shane	Bul toll	buucks@flhsemail.org	Clark County School District Po
		bzana@dps.state.nv.us	
Christina	Turner	c.turner@health.nv.gov	
	Deborde	c_deborde@charter.net	
Carol	Fulwiler	C9167F@LVMPD.COM	
Cody			Washaa Caunty Dagianal Madi
Cole	Adema	cadema@washoecounty.gov	Washoe County Regional Medi
Christoper	Connon	calderonf@cityofnorthlasvegas.com	North Las Vages Delias Departs
Christoper	Cannon	cannonc@cityofnorthlasvegas.com	North Las Vegas Police Departr
		carlinpd_kbaty@frontier.com	
Olik	Daniela	carol.osip@cityofhenderson.com	
Cliff	Banuelos	cbanuelos@itcn.org	
Charlie	Colleton	cbcolleton@gmail.com	City of Capalia
Mayor Ed	Lawson	cboggan@cityofsparks.com	City of Sparks
Camia	Danis	cbowman@centralfirenv.org	Nietieral Indian Instice Contan
Carrie	Brown	cbrown@nijc.org	National Indian Justice Center
0	0	ccrawforth@cityofsparks.us	Farance Combine Deback/Orollita
Cameron	Crowell	ccrowell@unitedroadtowing.com	Freeway Service Patrol/Quality
Clauda	Danie	cddavis@dps.state.nv.us	
Chris	Dreyer	cdreyer@dps.state.nv.us	
		ceggleston@medicine.nevada.edu	
		cfarstveet@winnemuccacity.org	
Cameron (C.H.)	Miller	CH.Miller@asm.state.nv.us	
` '		ch@chmillerfornevada.com	CA Croup Inc
Chad	Anson	chad.anson@c-agroup.com	CA Group Inc.

Connu	Harper	chambers.antonio@ymail.com charper@washoeschools.net	
Chelsea	Price	Chelsea.price@medmen.com	
Crieisea	Price	chiefofpolice@fpst.org	
		chigh@ccsnn.org	
Holly	Brown	childsafety@carson-family.org	Ron Wood Family Resource Ce
Carol	Hill	chill968@aol.com	Washoe County Sheriff Rail Au
Chris	Rodriguez	chris.rodriguez@medmen.com	Washbe County Sheriff Rail Au
CHIIS	Rouriguez	christina.reyman@unlv.edu	
Chris	Noel	Christophernoel12@gmail.com	Lockheed
Casey	Smith	cjsmith@dot.nv.gov	Nevada Department of Transp
Christina	Karanikolas	ckaranikolas@lasvegasnevada.gov	City of Las Vegas
CHIISTIIIa	Kararikulas	ckinkead@washoecounty.gov	City of Las Vegas
		ckunz@westwendovercity.com	
Tami	Kostner	clientservices@mvdsl.com	
Tallii	KOSTHEI	clininger@hcsonv.com	
Carrie	Krupp	clkrupp@dps.state.nv.us	Nevada Dept of Public Safety -
Carrie	κιαρρ	clkrupp@dps.state.nv.us	Nevada Dept of Fublic Safety -
Cesar	Lonoz	clopez@woodrodgers.com	Wood Rodgers, Inc.
Cesai	Lopez	clycmichele@sbcglobal.net	wood Rodgers, Inc.
Christy	McGill	cmcgill@doe.nv.gov	
Christy		cmcgiii@doe.nv.gov cmcmanaman@benesch.com	
clay Cole	mcmanaman		Alta Dianning - Dacign
	Peiffer	colepeiffer@altaplanning.com	Alta Planning + Design
Colyn	Abron	colyn.abron12@gmail.com	
		community.service@duckwatertribe.org	
0	0	cortney@pacecoalition.org	LINILY
Courtney	Coughenour	courtney.coughenour@unlv.edu	UNLV
Curtis	Palmer	cpalmer@dps.state.nv.us	Department of Public Safety, D
0 - 111	Deter	cparsons@plpt.nsn.us	Mast Mandaus Dellas Denast
Catherine	Petro	cpetro@westwendovercity.com	West Wendover Police Depart
0 - 11	L back and a deal.	crowe@cityofsparks.us	Navada Danastas art of Tanasa
Colleen	Unterbrink	crunterbrink@dot.nv.gov	Nevada Department of Transpo
Rebecca	Cruz-Nanez	cruz-nanez@snhd.org	Days a Consider to diag. Colonia
Candace	Stowell	cstowell@rsic.org	Reno-Sparks Indian Colony
Chelsea	Stuenkel	cstuenkel@dps.state.nv.us	Navada Danastas ant af Tanasa
Casey	Sylvester	CSylvester@dot.nv.gov	Nevada Department of Transpo
Carly	Thom	cthom@lyon-county.org	Lyon County Human Services
Colleen	Barrett	cwbarrett@nevada.unr.edu	N
Christopher	Yarrow	cyarrow@dot.nv.gov	Nevada Department of Transp
Debra	Miller	d.miller@dps.state.nv.us	Nevada Dept of Public Safety -
		d6588b@lvmpd.com	
Daryl	Rhoads	d6601r@lvmpd.com	
David	Stoddard	d7419s@lvmpd.com	Las Vegas Metropolitan Police
		dallen@health.nv.gov	
Damon	Hodge	damon_hodge@yahoo.com	EII 0
Delmo	Andreozzi	dandreozzi@elkocountynv.net	Elko County Comissioner
Darin	Franklin	darin.franklin@unlv.edu	University Police
		darrenw@yerington.net	
Damon	Schuetze	das@smlvlaw.net	
Dasha	Rotar	dasha.rotar@kimley-horn.com	
David	Astles	DAstles@washoecounty.us	
		dastles@washoecounty.us	

David	Giacomin	david.giacomin@kimley-horn.com	<u> </u>
		david.hardy@washoecourts.us	
		david.lasic@cityofhenderson.com	
D 11		david.pinsker@madd.org	
David	Henry	david.s.henry9.mil@army.mil	Nevada Army National Guard
David	Strawn	David.Strawn@parsons.com	Parsons
Dave	Olson	davidolson@unr.edu	
Daysha	Catchings	daysha.catchings@rrpartners.com	R&R Partners
		dbalaam@washoecounty.us	
		dboruchowitz@co.nye.nv.us	
		dcoverley@douglasnv.us	
Dave	Сох	dcox@dps.state.nv.us	<u> </u>
Daniel	Doenges	ddoenges@rtcwashoe.com	Regional Transportation Comm
Dianne	Draper	ddraper@dmv.nv.gov	
David	Dudley	ddudley@dps.state.nv.us	
		debbie.oneil@ihs.gov	<u> </u>
Deborah	Kuhls	deborah.kuhls@unlv.edu	Kirk Kerkorian School of Medic
		destiny.hampton@umcsn.com	
Shital	Patel	devonsarina@gmail.com	
		dfromm@dot.nv.gov	
Duane	Gonzales	dgonzales@dot.nv.gov	
Dan	Gordon	dgordon@dps.state.nv.us	Nevada State Police - Highway
David	Gordon	dgordon@nvcourts.nv.gov	Nevada Supreme Court
David	Greif	dgreif@dot.nv.gov	Nevada Department of Transpo
Dani	Hafeman	dhafeman@dps.state.nv.us	Nevada State Police - Highway
Deborah	Huff	dhuff@dps.state.nv.us	
David	Hunnel	dhunnel@dot.nv.gov	
Diana	Maragakis	diana.maragakis@parsons.com	Parsons
		dianea@carecoalltionnv.org	
Kurt	Dietrich	dietrichk@reno.gov	City of Reno
		director@churchillcoalition.com	
		director@elkofrc.org	
		director@frontiercommunity.net	
		director@nvsca.com	
Danny	Jones	djones@stssi.com	
Dale	Keller	dkeller@rtcwashoe.com	Regional Transportation Comm
		dkim@westwendovercity.com	
		dkuhls@medicine.nevada.edu	
David	Lebaker	dlebaker@dps.state.nv.us	Nevada State Police - Highway
		dmelahn@washoeschools.net	
Desmond	Muir	dmuir@dot.nv.gov	Nevada Department of Transpo
		dnenzel@dps.state.nv.us	
Don	Gibbs	donald.d.gibbs2.mil@mail.mil	Nevada Army National Guard S
		dpelt@plpt.nsn.us	
Danja	Petro	dpetro@dot.nv.gov	Nevada Department of Transpo
David	Plisco	dplisco@alltrafficsolutions.com	Traffic Logix
Heith	Draper	draper.heith77@gmail.com	
Dave	Solaro	dsolaro@washoecounty.gov	Washoe County
August	Thompson	dst_injurypreventionspecialist@outlook.com	
Donna	Stoller	dstoller@washoecounty.gov	Washoe County Juvenile Traffic
		dswickard@douglasnv.us	
		dtanaka@ag.nv.gov	
		- v	

		dthomas@washoecounty.us	
David	Wade	dublindave@sbcqlobal.net	
Daviu	waue	dwoodard@washoecounty.gov	
		dzacharias@landerso.org	
		easterr@cityofnorthlasvegas.com	
		ebldheim@pershingcounty.net	
Eddia	Dowers		Novada Stata Polina - Highway
Eddie	Bowers	ebowers@dps.state.nv.us	Nevada State Police - Highway
Fulls	Dalassia	echisholm@mineralcountynv.org	Consulta Dalias Danastus aut
Eric	Dejesus	edejesus@cityofsparks.us	Sparks Police Department
Eric	Dornak	ejdornak@mmm.com	
Emily	Paddock	ekgemt@gmail.com	Humboldt General hospital EM
Elizabeth	Lawrence	elawrence@carson.org	
Erik	Lee	elee@dps.state.nv.us	Nevada State Police - Highway
Elliott	Johnson	elliott.johnson@washoecourts.us	
		elorentzen@washoeschools.net	
Eric	MacGill	emacgill@dot.nv.gov	Nevada Department of Transpo
Emily	Silverman	emily.silverman@parsons.com	Parsons
Emily	Strickler	emily.strickler@unlv.edu	Kirk Kerkorian School of Medic
Ericka	Mora Campos	emoracampos@nevada.unr.edu	University of Nevada, Reno
Eric	Murphy	emurphy@co.nye.nv.us	Nye County Sheriff's office
Ed	Park	epark@rtcwashoe.com	
		eric.buck@cityofhenderson.com	
		eric.denison@cityofhenderson.com	
Eric	Hawkins	eric.hawkins@cityofhenderson.com	
		eric@nevadabroadcasters.org	
Eric	Ford	ericford@earthlink.net	Wood Rodgers, Inc.
Elizabeth	Stacy	estacy@carson.org	
Evan	Gunderson	evan.gunderson@gmail.com	
Joyce	Buckingham	executive_director@carson-family.org	Ron Wood Family Resource Ce
		ezimmerman@lincolnnv.com	
		f8941u@lvmpd.com	
		familyfirst@mesquiteweb.com	
Mohammad	Farhan	farhanm@rtcsnv.com	
		fceballos@remsa-cf.com	
Johnny	Fong	fdes961536@aol.com	Reno Fire Department, Retired
, , , , , , , , , , , , , , , , , , ,	- <u>J</u>	felicia.sumler@unlv.edu	
		felicia@nyecc.org	
Frank	Hunewill	fhunewill@lyon-county.org	Lyon County Sheriff's Office
P.K.	Handley	fourfingerpro@mac.com	
Fred	Sakai	fsak@pacbell.net	Washoe County CERT
Genevieve	Swain	g.swain@dps.state.nv.us	Trashed doanty of the
Genevieve	Swain	g9722c@lvmpd.com	
Theresa	Gaisser	gaissert@rtcsnv.com	
THEFESA	Gaissei	gantinoro@storeycounty.org	
		garritycpg@gmail.com	
		gcampbell@landerso.org	
		gdluna@dps.state.nv.us	
Graham	Dollarhide	gdollarhide@rtcwashoe.com	Regional Transportation Comm
OI al Ial II	Dollarriue	•	regional fransportation comin
Cuinovera	Hobdy	ghames@storeycounty.org	
Guinevere	Hobdy	ghobdy@dot.nv.gov	Notional Highway Traffic Cafet
Gina	Espinosa-Salcedo	gina.espinosa-salcedo@dot.gov	National Highway Traffic Safety
Glen	Hughes	glen.hughes@cityofhenderson.com	Henderson Police Department

		gmott@dps.state.nv.us	
		gpadesk@health.nv.gov	
		grants@fpst.org	
		gravattj@cityofnorthlasvegas.com	
		greg.walaitis@renown.org	
		greg@clearcounsel.com	
Glenn	Rigdon	grigdon@dps.state.nv.us	Nevada State Police - Highway
Jennifer	Grube	grubejl@nv.ccsd.net	Clark County School District Saf
Gary	Smith	gsmith@dps.state.nv.us	Nevada State Police - Highway
Glen	Taylor	gtaylor@dps.state.nv.us	Nevada Dept of Public Safety -



ATTACHMENT C

TRAFFIC RECORDS PERFORMANCE MEASURE SUPPORTING INFORMATION

Traffic Records Performance Measure Supporting Information PM1 - Number and Percent of Citations that Include Valid Race and/or Ethnicity Information Nevada Crashes - Apr 1, 2022 through Mar 31, 2023

Violator Race	Violator Ethnicity	Records	Improper Race	Improper Ethnicity
		14	14	14
		3473	3473	3473
	Н	23	23	
	NH	140	140	
A		5		!
		5		!
	Н	449		
	NH	19542		
В		10		1
		36		30
	Н	1250		
	NH	70935		
	U	1		
Н		4	4	
		14	14	14
	Н	112	112	
	NH	1	1	
I		1	1	
		4	4	
	Н	390		
	NH	3778		
Р	Н	288		
	NH	3698		
U		6	6	(
		175	175	17:
	Н	2	2	
	NH	12	12	
W		74		74
		270		27
	Н	104615		
	N	1		
	NH	196843		
	RPD	5		
	U	1		
Total		406,177		_
Total improper ra	ace	' 	3,981	
Total Valid Race			402,196	
Percent Valid Ra	ce		99.02%	
		1		
Total Improper E	thnicity			4,092
Total Valid Ethnic				402,08
Percent Valid Eth				99.00%

Traffic Records Performance Measure Supporting Information

PM1 - Number and Percent of Citations that Include Valid Race and/or Ethnicity Information

Base Year - NV Reported Citations Apr 1, 2021 through Mar 31, 2022

	Vio	lator Ethnic	city		
Violator Race	Hisp	NonHisp	*Not Valid	Total Ethnicity	Total Race
Asian	152	5,999	8,343		14,494
Black	362	19,043	30,343		49,748
American Indian	148	1,324	1,534		3,006
White	30,934	63,210	99,469		193,613
Pacific Islander	98	996	24		1,118
*Not Valid	116	197	66,142		66,455
Total Race					328,434
Total Ethnicity	31,810	90,769	205,855	328,434	

Base Year Summary

Total Valid Race 261,979 % Valid Race 79.8%

Total Valid Ethnicity 31,816 % Valid Ethnicity 9.7%

^{*}Not Valid - A combination of blank, unknown or an invalid entry.

Traffic Records Performance Measure Supporting Information TR PM2 - Number and Percent of Crashes That Have a Valid Yes/No Response for Seco

Nevada Crashes - Apr 1, 2022 through Mar 31, 2023

Total Crashes	57,725
Secondary Collission - Yes	1,470
Secondary Collission - No	56,255
Blank or Unknown	0
Total Valid Records	57,725
% Complete	100%

Nevada Crashes - Apr 1, 2021 through Mar 31, 2022

Total Crashes	45,762
Secondary Collission - Yes	1,239
Secondary Collission - No	44,423
Blank or Unknown	100
Total Valid Records	45,662
% Complete	99.8%

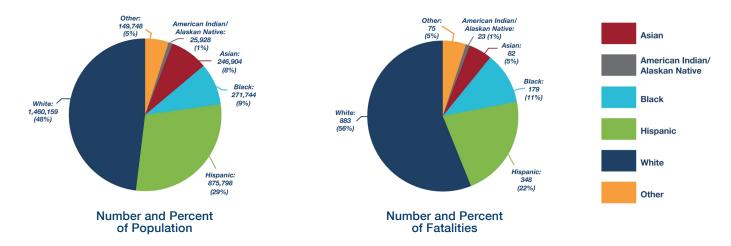


ATTACHMENT D

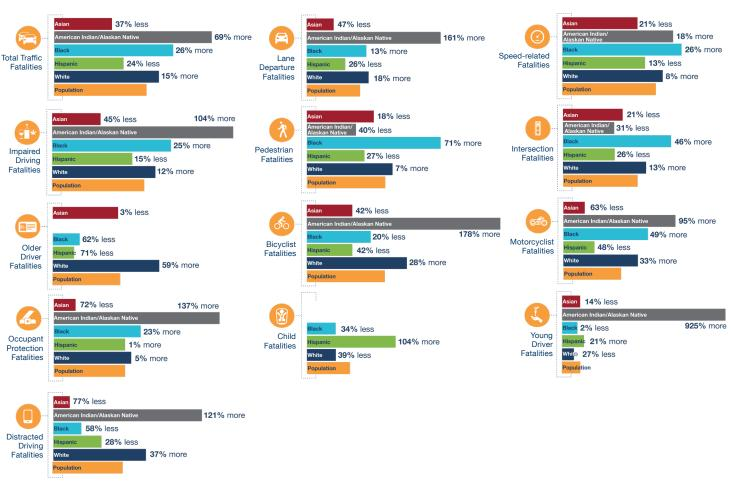
RACIAL EQUITY IN TRAFFIC FATALITIES IN NEVADA FACT SHEET

Racial Equity in Traffic Fatalities in Nevada

Distribution of Nevada Traffic Fatalities by Race/Ethnicity

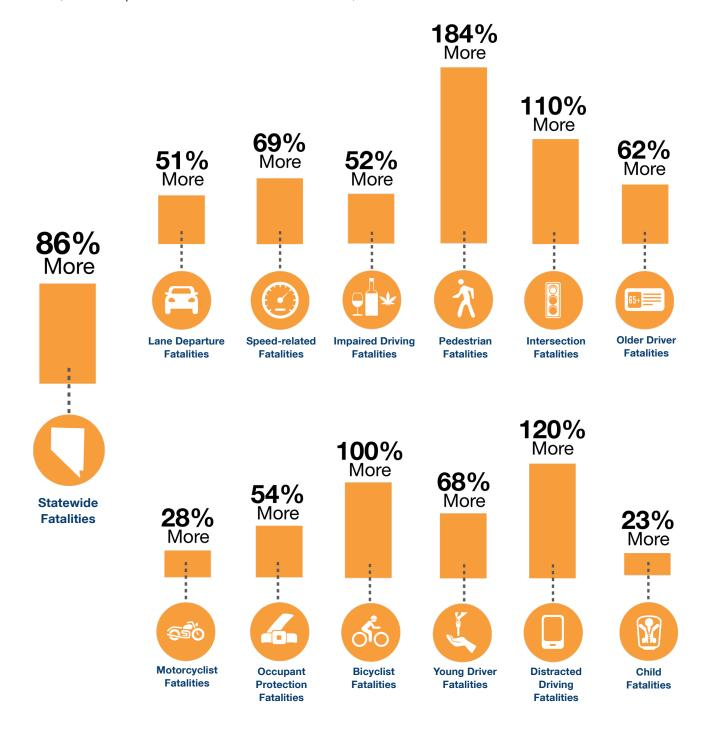


Fatality Rate by Race/Ethnicity Compared to Total Population (Comparison of Fatality Rate by Population)



Income Equity in Traffic Fatalities in Nevada

Increased Rate of Fatalities for Census Block Groups with Household Income Less than \$50,000 Compared to Income Greater than \$50,000



Data Source: American Community Survey (ACS) collected by U.S. Census Bureau, FARS

^{1.} Income data is available for the Census Block Groups where a traffic fatality occurs and not the individual (i.e. this data represents the income information of the Census Block Groups where the crash occurs and not the income of the crash victim.)

^{2.} The ACS 5-Year Estimates for 2020 were used to determine per-capita fatality rates.

Attachment E

ATTACHMENT E

CEDO COORDINATOR JOB DESCRIPTION

Steve Sisolak Governor



Office of Traffic Safety

107 Jacobsen Way Carson City, Nevada 89701 Telephone (775) 684-7470 - Fax (775) 684-7482 tsafety@dps.state.nv.us George Togliatti *Director*

Sheri Brueggemann Deputy Director

> Amy Davey Administrator

Position Description: Community Engagement and Diversity Outreach Coordinator

The Community Engagement & Diversity (CED) Outreach Coordinator will work with community partners and federal, state, and local government agencies to identify opportunities to support and implement community engaged projects to promote traffic safety, and to use statistical analysis of national and state data to identify interventions for diverse and at-risk populations.

This position seeks and facilitates equitable and inclusive engagement and partnering opportunities with diverse populations throughout the State, toward development and implementation of projects and initiatives which better target and better serve communities and populations that may have been previously absent or underrepresented in highway safety discussions, although these same populations have been overrepresented in roadway fatality statistics. Diversity outreach is to be exercised with broad application, which efforts include but are not limited to racial, ethnic, linguistic, differently abled, socioeconomically disadvantaged, and other culturally-diverse demographics. Using a variety of data, research, and demographic analysis the CED Coordinator works within all traffic safety programs to inspire and support community-based traffic safety projects.

The CED Coordinator will assist OTS Program Managers and Zero Fatalities Program Manager (PIO) with program planning for diversity outreach, promotes traffic crash victim advocacy, and local traffic safety issues with an eye toward enhancement of Nevada's Highway Safety Plan. The CED Coordinator will attend task forces meetings and community events and serve as a liaison with public organizations, community groups, and the general public to increase engagement and awareness of traffic safety issues and countermeasure initiatives.


Major Duties

- Manages grant funded projects as assigned, including review of documentation, claims for reimbursement, and project goals and activities. Reviews all subgrant applications requests for traffic safety programming related to diversity outreach; makes funding recommendations on all diversity outreach subgrant applications; researches proven strategies and countermeasures to determine if proposed projects will be effective; ensures subgrant goals and objectives are consistent with problem identification and NV OTS goals and objectives.
- Develops diversity, equity and inclusion outreach plan for NV OTS. Serves as at-risk and minority communities traffic safety outreach and education coordinator; working with culturally diverse communities, and other underserved demographics in urban and rural communities. This includes

facilitating translation services, participation at community events, and networking with services, organizations, and groups to bring awareness of traffic safety issues and encourage safe behaviors.

- Works with community partners and business to develop safety messaging and outreach throughout Nevada. Oversee, coordinate and promote community safety programs and services.
- Researches effective traffic safety programs and strategies for implementation in Nevada; coordinates with other State's Highway Safety Offices, traffic safety professionals and traffic safety advocates to determine new and emerging traffic safety problems, trends, and effective countermeasures; seeks partners and organizations to implement new traffic safety countermeasures and strategies. Develops community safety projects and assists with planning and research for the State Highway Safety Plan.
- Tracks legislation and policy initiatives at the national, state, and local level to recommend best practices in equitable traffic safety programming.

The CED Coordinator will work a flexible schedule up to 32 hours per week, as an independent contractor. This position will be hired through a staffing agency, starting salary range is \$26.00 - \$29.00 per hour depending on experience, no benefits. Successful completion of a background check is required, as is maintenance of a class C driver's license. In-state and out-of-state travel is required for training, meetings, etc., and is reimbursed according to State travel policy.





ATTACHMENT F

2022 NEVADA TRAFFIC SAFETY SUMMIT AGENDA AND LIST OF ATTENDEES

AGENDA

7:30 AM	Kick-Off Breakfast Session 7:0	00 AM — 8:00 AM		
- 100 Mill	Sondra Rosenberg, Nevada Departmen	nt of Transportation (NDOT); Monica N	lyles, Nevada Donor Network	
8:30 AM 8:30 AM 9:00 AM	Child Passenger Safety (CPS) Technician Skill-Building Workshop* Cascade 1 8:00 AM - 4:30 PM Johnean Morrison, Office of Traffic Safety (OTS); Judith Mata, OTS	Motorcycle Safety Intensive Workshop* Cascade 2 8:00 AM – 2:30 PM Justin McDonald, OTS; Erin Breen, University of Nevada, Las Vegas Transportation Research Center; Pete Vander Aa, OTS	Speed Management Panel Sierra 1 8:00 AM – 9:30 AM Moderator: Pat Gallagher, Parsons Presenters: Lacey Tisler, NDOT; Todd Hartline, OTS; Tim Burrows; Dan Gordon, Nevada State Police (NSP)	What Works and Does Not Work in Reducing Recidivisi in DUI Court Interventions Sierra 2 8:00 AM – 9:30 AM Moderator: Meg Matta, OTS Presenters: Judge Scott Pearson, Region 8 Judicial Outreach Liaison (JOL); Judge Michael Montero, Nevada State JOL
9:30 AM	Break 9:30 AM – 10:00 AM			TVCVAGA CIAIC DOL
10:00 AM 10:30 AM	-		Redefining Possible in Traffic Safety Through Community Engagement Sierra 1 10:00 AM – 11:30 AM Moderator: Tiffani May Noel, OTS	
11:00 AM	CPS Technician Skill-Building Workshop*	Motorcycle Safety Intensive Workshop*	Creating Sustainable Change Through Community Engagement Kyle Curtis, R&R Partners Community Engagement in Transportation Planning and	Anatomy of a DUI Sierra 2 10:00 AM – 11:30 AM Moderator: Meg Matta, OTS Presenters: Shannon Bryant, Nevada
	Proje Dan I Trans Wash	Project Implementation Dan Doenges, Regional Transportation Commission of Washoe County Finding Solutions for Traffic Safety	Traffic Safety Resource Prosecutor; Andrew Granata, NSP	
			in Indian County Sherry Ely-Mendes, Pyramid Lake Paiute Tribe	
11:30 AM 12:00 PM 12:30 PM	Refocusing on Active Transportation	n – Gina Espinosa-Salcedo, Regional A	pening Remarks from George Togliatti, De Administrator, National Highway Traffic Sa Baldwin, Director, Washington Traffic Sa	afety Administration
1:00 PM	Trodetive frame datety duttare impl	oneny	Dalawiii, Director, washington hame oa	, ,
1111				Law Enforcement Showcase
		Mataurala Orfoto	Planning Programs for Safer Roads Sierra 1 1:00 PM – 2:30 PM Moderator: Amanda Brandenburg, OTS	Sierra 2 1:00 PM – 2:30 PM Moderator: Todd Hartline, OTS RAID – Racing Apprehension and Intervention Detail
1:30 PM	CPS Technician Skill-Building Workshop*	Intensive Workshop*	Safer Roads Sierra 1 1:00 PM – 2:30 PM Moderator: Amanda Brandenburg, OTS Las Vegas Vision Zero – Using GIS to Improve Transportation Safety Lia Grimaldi, City of Las Vegas;	Sierra 2 1:00 PM – 2:30 PM Moderator: Todd Hartline, OTS RAID – Racing Apprehension and Intervention Detail Mike Thiele, Las Vegas Metropolitar Police Department
1:30 PM			Safer Roads Sierra 1 1:00 PM – 2:30 PM Moderator: Amanda Brandenburg, OTS Las Vegas Vision Zero – Using GIS to Improve Transportation Safety Lia Grimaldi, City of Las Vegas; Cesar Lopez, Wood Rodgers Two Programs, Six Es, One Goal!	Sierra 2 1:00 PM – 2:30 PM Moderator: Todd Hartline, OTS RAID – Racing Apprehension and Intervention Detail Mike Thiele, Las Vegas Metropolitar Police Department Washoe County School Zone Safety Initiative
1:30 PM	Workshop*	Intensive Workshop*	Safer Roads Sierra 1 1:00 PM – 2:30 PM Moderator: Amanda Brandenburg, OTS Las Vegas Vision Zero – Using GIS to Improve Transportation Safety Lia Grimaldi, City of Las Vegas; Cesar Lopez, Wood Rodgers	Sierra 2 1:00 PM – 2:30 PM Moderator: Todd Hartline, OTS RAID – Racing Apprehension and Intervention Detail Mike Thiele, Las Vegas Metropolitar Police Department Washoe County School Zone Safety Initiative Mike Browett, Reno Police Department Utah's Traffic Safety Wins Kevin Larsen, Utah Department of
1:30 PM 2:00 PM	Workshop*	Intensive Workshop*	Safer Roads Sierra 1 1:00 PM – 2:30 PM Moderator: Amanda Brandenburg, OTS Las Vegas Vision Zero – Using GIS to Improve Transportation Safety Lia Grimaldi, City of Las Vegas; Cesar Lopez, Wood Rodgers Two Programs, Six Es, One Goal! Scott Bohemier, Carson City Public Works; Jennifer Grube, Clark County	Sierra 2 1:00 PM — 2:30 PM Moderator: Todd Hartline, OTS RAID — Racing Apprehension and Intervention Detail Mike Thiele, Las Vegas Metropolitar Police Department Washoe County School Zone Safety Initiative Mike Browett, Reno Police Departme Utah's Traffic Safety Wins Kevin Larsen, Utah Department of
1:30 PM 2:00 PM 2:30 PM 3:00 PM	Workshop* Continued	Intensive Workshop*	Safer Roads Sierra 1 1:00 PM – 2:30 PM Moderator: Amanda Brandenburg, OTS Las Vegas Vision Zero – Using GIS to Improve Transportation Safety Lia Grimaldi, City of Las Vegas; Cesar Lopez, Wood Rodgers Two Programs, Six Es, One Goal! Scott Bohemier, Carson City Public Works; Jennifer Grube, Clark County	Moderator: Todd Hartline, OTS RAID – Racing Apprehension and Intervention Detail Mike Thiele, Las Vegas Metropolitan Police Department Washoe County School Zone Safety Initiative Mike Browett, Reno Police Departme Utah's Traffic Safety Wins
1:30 PM	Workshop* Continued	Intensive Workshop* Continued Bike Safety Ride*	Safer Roads Sierra 1 1:00 PM – 2:30 PM Moderator: Amanda Brandenburg, OTS Las Vegas Vision Zero – Using GIS to Improve Transportation Safety Lia Grimaldi, City of Las Vegas; Cesar Lopez, Wood Rodgers Two Programs, Six Es, One Goal! Scott Bohemier, Carson City Public Works; Jennifer Grube, Clark County School District Safer Crossings Sierra 1 3:00 PM – 4:30 PM Moderator: Carrie Krupp, OTS Animal-Vehicle Collisions in Nevada Nova Simpson, NDOT Determining Driver and Pedestrian	Sierra 2 1:00 PM – 2:30 PM Moderator: Todd Hartline, OTS RAID – Racing Apprehension and Intervention Detail Mike Thiele, Las Vegas Metropolitar Police Department Washoe County School Zone Safety Initiative Mike Browett, Reno Police Departme Utah's Traffic Safety Wins Kevin Larsen, Utah Department of Public Safety – Highway Safety Office Safe System Approach for Everyone Sierra 2 3:00 PM – 4:30 PM
1:30 PM 2:00 PM 2:30 PM 3:00 PM	Workshop* Continued Break 2:30 PM - 3:00 PM CPS Technician Skill-Building	Intensive Workshop* Continued	Safer Roads Sierra 1 1:00 PM – 2:30 PM Moderator: Amanda Brandenburg, OTS Las Vegas Vision Zero – Using GIS to Improve Transportation Safety Lia Grimaldi, City of Las Vegas; Cesar Lopez, Wood Rodgers Two Programs, Six Es, One Goal! Scott Bohemier, Carson City Public Works; Jennifer Grube, Clark County School District Safer Crossings Sierra 1 3:00 PM – 4:30 PM Moderator: Carrie Krupp, OTS Animal-Vehicle Collisions in Nevada Nova Simpson, NDOT Determining Driver and Pedestrian Actions in an Urban and Rail Environment Utilizing LiDAR Richard Gent, Nevada Operation Lifesaver Union Pacific Railroad Crossing Assessment Process (CAP)	Sierra 2 1:00 PM – 2:30 PM Moderator: Todd Hartline, OTS RAID – Racing Apprehension and Intervention Detail Mike Thiele, Las Vegas Metropolitar Police Department Washoe County School Zone Safety Initiative Mike Browett, Reno Police Department Utah's Traffic Safety Wins Kevin Larsen, Utah Department of Public Safety – Highway Safety Office Safe System Approach for Everyone
2:30 PM 2:30 PM 3:00 PM 3:30 PM	Workshop* Continued Break 2:30 PM - 3:00 PM CPS Technician Skill-Building Workshop*	Intensive Workshop* Continued Bike Safety Ride* Outside 3:00 PM - 4:30 PM	Safer Roads Sierra 1 1:00 PM – 2:30 PM Moderator: Amanda Brandenburg, OTS Las Vegas Vision Zero – Using GIS to Improve Transportation Safety Lia Grimaldi, City of Las Vegas; Cesar Lopez, Wood Rodgers Two Programs, Six Es, One Goal! Scott Bohemier, Carson City Public Works; Jennifer Grube, Clark County School District Safer Crossings Sierra 1 3:00 PM – 4:30 PM Moderator: Carrie Krupp, OTS Animal-Vehicle Collisions in Nevada Nova Simpson, NDOT Determining Driver and Pedestrian Actions in an Urban and Rail Environment Utilizing LiDAR Richard Gent, Nevada Operation Lifesaver Union Pacific Railroad Crossing	Sierra 2 1:00 PM – 2:30 PM Moderator: Todd Hartline, OTS RAID – Racing Apprehension and Intervention Detail Mike Thiele, Las Vegas Metropolita Police Department Washoe County School Zone Safety Initiative Mike Browett, Reno Police Department Utah's Traffic Safety Wins Kevin Larsen, Utah Department of Public Safety – Highway Safety Offic Safe System Approach for Everyone Sierra 2 3:00 PM – 4:30 PM Moderator: Rebecca Kapuler, NDOT Presenters: Tim Burrows; Lacey Tisler, NDOT; Susan Klekar,

		Thursday, Octobe	r 20, 2022	
7:30 AM				
8:00 AM	Traffic Safety Awards and Jo Sierra 3-5 7:30 AM – 9:00 AM	ining Forces Awards Breakfast		
8:30 AM	GIGITA S S 7.50 AIN S.50 AIN			
9:00 AM		Legislative Policy Panel Discu	ssion	
9:30 AM		Sierra 3-5 9:00 AM – 10:00 AM Moderator: Shannon Bryant, Nevada 7	Traffic Safety Resource Prosecutor	
10:00 AM		Crash Investigation and Reporting Completeness	Kaaning Vaung Drivara Cafa	
10:30 AM		Cascade 1 10:00 AM – 11:30 AM Moderator: Kevin Tice, Office of Traffic Safety (OTS)	Keeping Young Drivers Safe Sierra 1 10:00 AM – 11:30 AM Moderator: Nick Nordyke, OTS	
11:00 AM	SHRP 2 Traffic Incident	Nevada Traffic Data: Use of Secondary Datasets for Research and Visualization to Inform	Mothers Against Drunk Driving (MADD) Nevada: Future of No More Victims	Transportation Safety Equity Sierra 2 10:00 AM – 11:30 AM
	Management (TIM) Training	Stakeholders	Lindsey Valdez, MADD	Moderator: Amy Davey, OTS
	Cascade 2 8:00 AM – 12:00 PM Facilitator: Pat Gallagher, Parsons	Laura Gryder-Culver and Merika Charupoom, Kirk Kerkorian School of Medicine at UNLV	Impact Teen Drivers – Engaging, Educating, and Empowering with Evidence-Based Programs and	Oregon Statistical Transparency of Policing (STOP) Program Overview Kelly Officer and Katherine Tallan,
		Manual Work Delegation to an Al-Supported Computer	Resources Leah Sisemore, Impact Teen Drivers	Oregon Criminal Justice Commission Equity in Active Transportation
		Dr. Jay Park, UNLV	Graduated Driver Licensing (GDL) History, Procedures and	Rebecca Kapuler, Nevada Department of Transportation (NDO)
		The Seatbelt Non-Use Behavior of Unlicensed Drivers in the U.S. – Should We be Concerned?	Parent Resources	рерантен от панъронацон (мро
			Kevin Malone, Nevada Department of	
		Dr. Shashi Nambisan, UNLV Transportation Research Center; Kwaku Boakye, Arcadis US	Motor Vehicles	
11:30 AM		,	I	
12:00 PM	Keynote Lunch Presentation Opening Remarks from Julie Butler, N			
	opening nemarks from danc batter, is			
12:30 PM		ечаца Берантет от могот четогоз		
12:30 PM 1:00 PM		Effective Technologies for		
		Effective Technologies for Traffic Safety Cascade 1 1:00 PM - 2:30 PM		
1:00 PM		Effective Technologies for Traffic Safety	Safe System Approach for Motorcycles	Nuts and Bolts of Grants
1:00 PM 1:30 PM		Effective Technologies for Traffic Safety Cascade 1 1:00 PM – 2:30 PM Moderator: Mike Colety, Kimley-Horn ITS Countermeasures Mapped to Safe Systems and Strategic	for Motorcycles Sierra 1 1:00 PM – 2:30 PM Moderator: Justin McDonald, OTS	Sierra 2 1:00 PM — 2:30 PM Johnean Morrison, OTS;
1:00 PM 1:30 PM		Effective Technologies for Traffic Safety Cascade 1 1:00 PM – 2:30 PM Moderator: Mike Colety, Kimley-Horn ITS Countermeasures Mapped to Safe Systems and Strategic Highway Safety Plan Naveen Veeramisti and Ram	for Motorcycles Sierra 1 1:00 PM – 2:30 PM	Sierra 2 1:00 PM – 2:30 PM
1:00 PM		Effective Technologies for Traffic Safety Cascade 1 1:00 PM – 2:30 PM Moderator: Mike Colety, Kimley-Horn ITS Countermeasures Mapped to Safe Systems and Strategic Highway Safety Plan Naveen Veeramisti and Ram Jagannathan, Atkins	for Motorcycles Sierra 1 1:00 PM — 2:30 PM Moderator: Justin McDonald, OTS Presenter: Dr. Ray Ochs, Motorcycle	Sierra 2 1:00 PM — 2:30 PM Johnean Morrison, OTS;
1:00 PM 1:30 PM		Effective Technologies for Traffic Safety Cascade 1 1:00 PM – 2:30 PM Moderator: Mike Colety, Kimley-Horn ITS Countermeasures Mapped to Safe Systems and Strategic Highway Safety Plan Naveen Veeramisti and Ram Jagannathan, Atkins Lighting for Traffic Safety Dr. Hao Xu, University of Nevada, Reno; Jorden Kaczmarek, NDOT Wrong-Way Driver Technology	for Motorcycles Sierra 1 1:00 PM — 2:30 PM Moderator: Justin McDonald, OTS Presenter: Dr. Ray Ochs, Motorcycle	Sierra 2 1:00 PM — 2:30 PM Johnean Morrison, OTS;
1:00 PM 1:30 PM		Effective Technologies for Traffic Safety Cascade 1 1:00 PM – 2:30 PM Moderator: Mike Colety, Kimley-Horn ITS Countermeasures Mapped to Safe Systems and Strategic Highway Safety Plan Naveen Veeramisti and Ram Jagannathan, Atkins Lighting for Traffic Safety Dr. Hao Xu, University of Nevada, Reno; Jorden Kaczmarek, NDOT Wrong-Way Driver Technology Kevin Maxwell, NDOT	for Motorcycles Sierra 1 1:00 PM – 2:30 PM Moderator: Justin McDonald, OTS Presenter: Dr. Ray Ochs, Motorcycle Safety Foundation	Sierra 2 1:00 PM – 2:30 PM Johnean Morrison, OTS; Judith Mata, OTS
1:00 PM 1:30 PM 2:00 PM	Closing Session/Introduction Sierra 3-5 2:30 PM - 3:00 PM	Effective Technologies for Traffic Safety Cascade 1 1:00 PM – 2:30 PM Moderator: Mike Colety, Kimley-Horn ITS Countermeasures Mapped to Safe Systems and Strategic Highway Safety Plan Naveen Veeramisti and Ram Jagannathan, Atkins Lighting for Traffic Safety Dr. Hao Xu, University of Nevada, Reno; Jorden Kaczmarek, NDOT Wrong-Way Driver Technology	for Motorcycles Sierra 1 1:00 PM – 2:30 PM Moderator: Justin McDonald, OTS Presenter: Dr. Ray Ochs, Motorcycle Safety Foundation	Sierra 2 1:00 PM – 2:30 PM Johnean Morrison, OTS; Judith Mata, OTS
1:00 PM 1:30 PM 2:00 PM		Effective Technologies for Traffic Safety Cascade 1 1:00 PM – 2:30 PM Moderator: Mike Colety, Kimley-Horn ITS Countermeasures Mapped to Safe Systems and Strategic Highway Safety Plan Naveen Veeramisti and Ram Jagannathan, Atkins Lighting for Traffic Safety Dr. Hao Xu, University of Nevada, Reno; Jorden Kaczmarek, NDOT Wrong-Way Driver Technology Kevin Maxwell, NDOT	for Motorcycles Sierra 1 1:00 PM – 2:30 PM Moderator: Justin McDonald, OTS Presenter: Dr. Ray Ochs, Motorcycle Safety Foundation	Sierra 2 1:00 PM – 2:30 PM Johnean Morrison, OTS; Judith Mata, OTS
1:00 PM 1:30 PM	Sierra 3-5 2:30 PM – 3:00 PM Nevada TIM Responder Demo	Effective Technologies for Traffic Safety Cascade 1 1:00 PM – 2:30 PM Moderator: Mike Colety, Kimley-Horn ITS Countermeasures Mapped to Safe Systems and Strategic Highway Safety Plan Naveen Veeramisti and Ram Jagannathan, Atkins Lighting for Traffic Safety Dr. Hao Xu, University of Nevada, Reno; Jorden Kaczmarek, NDOT Wrong-Way Driver Technology Kevin Maxwell, NDOT to Nevada Traffic Incident Main Safety Inc	for Motorcycles Sierra 1 1:00 PM – 2:30 PM Moderator: Justin McDonald, OTS Presenter: Dr. Ray Ochs, Motorcycle Safety Foundation	Sierra 2 1:00 PM – 2:30 PM Johnean Morrison, OTS; Judith Mata, OTS
1:00 PM 1:30 PM 2:00 PM 2:30 PM	Sierra 3-5 2:30 PM – 3:00 PM	Effective Technologies for Traffic Safety Cascade 1 1:00 PM – 2:30 PM Moderator: Mike Colety, Kimley-Horn ITS Countermeasures Mapped to Safe Systems and Strategic Highway Safety Plan Naveen Veeramisti and Ram Jagannathan, Atkins Lighting for Traffic Safety Dr. Hao Xu, University of Nevada, Reno; Jorden Kaczmarek, NDOT Wrong-Way Driver Technology Kevin Maxwell, NDOT to Nevada Traffic Incident Main Safety Inc	for Motorcycles Sierra 1 1:00 PM – 2:30 PM Moderator: Justin McDonald, OTS Presenter: Dr. Ray Ochs, Motorcycle Safety Foundation	Sierra 2 1:00 PM – 2:30 PM Johnean Morrison, OTS; Judith Mata, OTS

No.	First Name	Last Name	Email	Company	Work City	Work State
1	Cole	Adema	cadema@washoecounty.gov	Washoe County Regional Medical Examiner's Office	Reno	NV
2	Sam	Ahiamadi	sahiamadi@dot.nv.gov	NDOT		
3	Tom	Albright		University of Nevada, Reno	Reno	NV
4	Dave	Alexander		·		
5	Adam	Anderson	aanderson@dps.state.nv.us	Nevada Dept of Public Safety - Office of Traffic Safety	Carson City	NV
6	Allison	Anderson	aanderson@i80gold.com	i-80 Gold	Reno	NV
7	Chad	Anson	chad.anson@c-agroup.com	CA Group Inc.	Reno	NV
8	Steve	Baer	sbaer@dot.nv.gov	Nevada Department of Transportation	Ely	NV
9	Kandee	Bahr Worley	kworley@dot.nv.gov	Nevada Department of Transportation	Carson City	NV
10	Juan	Balbuena-Merle	juan.balbuena@dot.gov	Federal Highway Administration	Carson City	NV
11	Kevin C	Barker, PhD	k6452b@lvmpd.com	Las Vegas Metropolitan Police Department	Las Vegas	NV
12	Timothy	Barron	trbarron@up.com	Union Pacific Railroad Co.	Roseville	CA
13	Hannah	Barti	hannah.barti@unlv.edu	UNLV - School of Public Health and Department of Surgery	Las Vegas	NV
14	Ortus	Benschop	horsedragon2000@yahoo.com	Washoe County CERT	Reno	NV
15	Rob	Benson	robert.benson@rrpartners.com	R&R Partners	Las Vegas	NV
16	Jeffrey	Bickett	jbickett@dot.nv.gov	Nevada Department of Transportation	Carson City	NV
17	Becky	Boehner	jbboehner@hotmail.com		Fernley	NV
18	Jon	Boether	jboether@dot.nv.gov	Nevada Department of Transportation	Carson City	NV
19	Scott	Bohemier	sbohemier@carson.org	Carson City	Carson City	NV
20	Greg	Bonnette	BonnetteG@reno.gov	Reno Police Department	Reno	NV
21	Matthew	Boog	mboog16@nevada.unr.edu	University of Nevada, Reno	Reno	NV
22	Kaliegh	Bowen	mnmskye1986@gmail.com	Casa De Vida	Reno	NV
23	Amanda	Brandenburg	abrandenburg@dps.state.nv.us	Nevada Dept of Public Safety - Office of Traffic Safety	Carson City	NV
24	Erin	Breen	scp.unlv@gmail.com	UNLV Transportation Research Center	Las Vegas	NV
25	Michael	Browett	BrowettM@reno.gov	Reno Police Department	Reno	NV
26	Holly	Brown	childsafety@carson-family.org	Ron Wood Family Resource Center	Carson City	NV
27	Carrie	Brown	cbrown@nijc.org	National Indian Justice Center	Reno	NV
28	Shannon	Bryant	sbryant@da.washoecounty.gov	Nevada Traffic Safety Resource Prosecutor	Reno	NV
29	Joyce	Buckingham	executive_director@carson-family.org	Ron Wood Family Resource Center	Carson City	NV
30	Tim	Burrows	timburrows1266@gmail.com	,		
31	Julie	Butler	jbutler@dmv.nv.gov	Nevada Department of Motor Vehicles	Carson City	NV
32	Matt	Cambron	mcambron@dps.state.nv.us	Nevada Dept of Public Safety - Office of Traffic Safety	Las Vegas	NV
33	Michael	Campbell	m393c@nv.ccsd.net	Clark County School District Police Department	Henderson	NV
34	Christoper	Cannon	cannonc@cityofnorthlasvegas.com	North Las Vegas Police Department	North Las Vegas	NV
35	lan	Carl	icarl@cityofsparks.us	Sparks Police Department	Sparks	NV
36	Duane	Carnahan	scarnahan@dot.nv.gov	Nevada Department of Tansportation	Fallon	NV
37	Andrew	Castaneda	acastaneda@mesquitenv.gov	Mesquite Police Department	Mesquite	NV
38	Daysha	Catchings	daysha.catchings@rrpartners.com	R&R Partners	Las Vegas	NV
39	Jim	Ceragioli	jim.ceragioli@c-agroup.com	CA Group Inc.	Reno	NV
40	Samuel	Chalupa	schalupa@dot.nv.gov	Nevada Department of Transportation	Carson City	NV
41	Merika	Charupoom	merika.charupoom@unlv.edu	UNLV Traffic Safety Research Team	Las Vegas	NV

All Michael Color JOHN CODER®POTT NV COV Nevoda Department of Transportation Las Vogas NV	42	Thomas	Clark	thomas.clark@parsons.com	Parsons Transportation Group	Richmond	VA
Michael Colety moolety? regnal com Kimley-Horn Las Vegas NV					<u> </u>		
Sparks Congdom Songdom@cttyofsparks.us Sparks Police Department Sparks NV					•	<i>J</i>	
46 Lorin Correll correlledgs state nv us Nevada State Police - Highway Patrol Reno NV 47 Jennifer Corrigan i emrifer corrigae@ins.gov Indian Health Service Reno NV 48 Courtney Couphenour courtney coughenour@unitvedu UNLV Las Vegas NV 49 Misty Canik marane@ippn.country org Lyon Countly Human Services Dayton NV 50 Cameron Crowell corowelledunitedroadtowing.com Freeway Service Patrol/Quality Towing Sparks NV 51 Mile Cullen maulenal 171 @igmail.com Culler for Storey County Sheriff Virgina City NV 52 Arry Cumnings acummings@parametrix.com Parametrix 53 Kylc Curtis Rylc-unts@impatrox.com Parametrix 54 Jordan Daker Jedaker@dot.nv.gov Nevada Department of Transportation Carson City NV 55 Sith Daniels stanics@dot.nv.gov Nevada Department of Transportation Carson City NV 57 Army Davey addrey@dps.state nv.us Nevada Department of Transportation Carson City NV 58 James Del-Aren Jedaker@dot.nv.gov Nevada Department of Transportation Carson City NV 59 Eric Dejesus edjesus@it/Jorgank.sus Sparks Police Department 59 Eric Dejesus edjesus@it/Jorgank.sus Sparks Police Department 50 Dibble Jedible@exhancecounty.gov Nevada Department of Nov Vehicles Carson City NV 50 Joe Dibble Jedible@exhancecounty.gov Nevada Department of Nov Vehicles Carson City NV 51 Jorathan Dickinson Jone@sicrnatt.com Sicrna Transportation Commission of Washoc County Health District Reno NV 52 Farian Dodds bidodds@ediot.nv.gov Nevada Department of Transportation Commission of Washoc County Reno NV 53 Graham Dollarhide gdollarhide@rickwashoc.com Regional Transportation Commission of Washoc County Reno NV 54 Dariel Doenges ddoenges@rickwashoc.com Regional Transportation Commission of Washoc County Reno NV 55 Sparks Police Department Retrice Nixon NV 56 Graham Dollarhide gdollarhide@rickwashoc.com Regional Transportation Commission of Washoc County Reno NV 57 Shrip Figna Dollarhide gdollarhide@rickwashoc.com Regional Transportation Commission of Washoc County Reno NV 58 Sparks NV 59 Eric Dejesus Sparks NV 50 Donny Figna Galery Marker Spa							
## Bennifer Corrigan Jennifer corriganeiths gov Indian Health Service Reno NV ## Bourtrey Couphenour courtney couphenoure/burkedu UNLY Las Vegas NV ## Mistry Crank marak@lyon country org Lyon Country Human Services Dayton NV ## Nistry Crank marak@lyon country org Lyon Country Human Services Dayton NV ## Cameron Crowell corrowel@unitedroadtowing.com Freeway Service Patro/Voality Towing Sparks NV ## Nistry Cummings summings@parametrix.com Cullen for Storey Country Sheriff Virginal City NV ## Nistry Cummings summings@parametrix.com RR Partners ## Jordan Daker Jedakcr@dot.nv.gov Nevada Department of Transportation Carson City NV ## Nistry Davies Salanieis@otto.nv.gov Nevada Department of Transportation Carson City NV ## Nistry Davey adavey@dot.nv.gov Nevada Department of Transportation Carson City NV ## Nistry Davey adavey@dot.nv.gov Nevada Department of Transportation Carson City NV ## Nistry Davey adavey@dot.nv.gov Nevada Department of Transportation Carson City NV ## Nistry Davey adavey@dot.nv.gov Nevada Department of Transportation Carson City NV ## Nistry Davey adavey@dot.nv.gov Nevada Department of Transportation Carson City NV ## Nistry Davey adavey@dot.nv.gov Nevada Department of Motor Vehicles Carson City NV ## Nistry Davey delegass@eticytosparks us Sparks Police Department Sparks NV ## Nistry Davey Davey						<u> </u>	
Age Courtney Coughenour Courtney.coughenour@univ.edu UNIV Las Vegas NV					<u> </u>		
Mistry Crank				, , , , , , , , , , , , , , , , , , , ,			
Cameron Crowell crowelle@unledroadrowing.com Freeway Service Patrol/Quality Towing Sparks NV							
Signate Milke Cullen moutlen3717egmal.com Cullen for Storey County Sheriff Virgina City NV						•	
53 Kyle Curtis kyle-untils@rapartners.com Parametrix Corn R&R Partners 54 Jordan Daker Jedsker@dot.nv.gov Nevada Department of Transportation Carson City NV 55 Seth Daniels sdaniels@dot.nv.gov Nevada Department of Transportation Carson City NV 56 Nicole Date ndate@dot.nv.gov Nevada Department of Transportation Carson City NV 57 Arny Davey adavey@dps.state.nv.us Nevada Department of Transportation Carson City NV 58 James DeHaven Jelehaven@dmv.nv.gov Nevada Department of Transportation Carson City NV 59 Eric Dejesus edejesus@cityofsparks.us Sparks Police Department of Motor Vehicles Carson City NV 59 Eric Dejesus edejesus@cityofsparks.us Sparks Police Department Sparks NV 60 Joe Dibble Jolbole@washoecounty.gov Washoe County Health District Reno NV 61 Jonathan Dickinson Jone@sierrat.com Sierra Transportation Technologies Sparks NV 62 Kurt Dietrich dietrichk@reno.gov City of Reno Reno NV 63 Brian Dodds bitodds@edio.nv.gov Nevada Department of Transportation Carson City NV 64 Daniel Doenges ddoenges@rt.cwashoe.com Regional Transportation Commission of Washoe County Reno NV 65 Graham Dollarhide gdollarhide=richwashoe.com Regional Transportation Commission of Washoe County Reno NV 66 Jenna Dykes Jolykes@yon.county.org Lyon.county.human Services Silver Springs NV 67 Sherry Ely.Mendes sely-mendes@pipt.nsn.us Pyramid lake Paiute Fribe Nikon NV 68 Monica Emmerich.Choi mchoiedot.nv.gov Nevada Department of Transportation Commission of Washoe County NV 69 Gina Espinous-Salcedo gina.espinous-aslacedo@dot.gov National Highway Traffic Safety Administration, Region 8 Lakewood CO 70 Ryan Espiritu RESPIRTIU-BECNV.ORG Boulder City Police Department 71 Johnny Fong fdes961536@aol.com Reno Fre Department of Transportation Carson City NV 72 LaShonn Ford Ilord@dot.nv.gov Nevada Department of Transportation Carson City NV 73 Shina Ford ericford@earthlink.net Wood Rodgers, Inc. Reno French Strond@earthlink.net Wood Rodgers, Inc. 8eno French Strond@earthlink.net Wood Rodgers, Inc. 8eno NV 77 Shealene French sfrenche@earthlink.net Wood Rod							
Sal Kyle Curtis Kyle_curtis@rpartners.com R.R.Partners						virginia orty	144
Daker jedaker@dot.nv.gov Nevada Department of Transportation Carson City NV							
55 Seth Daniels sdaniels@otn.v.gov Nevada Department of Transportation Carson City NV 56 Nicole Date ndate@dotn.v.gov Nevada Department of Transportation Carson City NV 57 Army Davey adavey@dps.state.nv.us Nevada Department of Transportation Carson City NV 58 James DeHaven jdehaven@dmv.nv.gov Nevada Department of Motor Vehicles Carson City NV 59 Eric Dejesus edjesus@cityosparks us Sparks NV 60 Joe Dibble jdibble@washoecounty.gov Washoe County Health District Reno NV 61 Jonathan Dickinson Jone@sierratt.com Siera Transportation Technologies Sparks NV 62 Kurt Dietrich dietrichk@reno.gov City of Reno Reno NV 63 Brian Dodds btdodds@dot.nv.gov Nevada Department of Transportation Carson City NV 64 Daniel Doenges ddoenges@rtcwashoe.com				•		Carson City	NV
Nicole Date ndate@dot.nv.gov Nevada Department of Transportation Carson City NV							
Section				·			
58 James DeHaven Jdehaven@dmv.mv.gov Nevada Department of Motor Vehicles Carson City NV 59 Eric Dejesus edjesus@cityofsparks.us Sparks Police Department Sparks NV 60 Joe Dibble Jdibble@washoecounty.gov Washoe County Health District Reno NV 61 Jonathan Dickinson Jon@sierratt.com Sierra Transportation Technologies Sparks NV 62 Kurt Dietrich dietrichk@reno.gov City of Reno Reno NV 63 Brian Dodds btdodds@dot.nv.gov Nevada Department of Transportation Carson City NV 64 Daniel Deenges ddoenges@rtcwashoe.com Regional Transportation Commission of Washoe County Reno NV 65 Graham Dollarhide gdollarhide@rtcwashoe.com Regional Transportation Commission of Washoe County Reno NV 66 Jenna Dykes Jdykes@lyon.county.org Lyon.County Human Services Sliver Springs NV 67 Sher					<u> </u>		
59 Eric Dejesus edejesus@cityofsparks.us Sparks Police Department Sparks NV 60 Joe Dibble jdibble@washoecounty.gov Washoe County Health District Reno NV 61 Jonathan Dickinson Jon@sieratt.com Sierra Transportation Technologies Sparks NV 62 Kurt Dietrich dietrichk@reno.gov City of Reno Reno NV 63 Brian Dodds bldodds@dot.mv.gov Nevada Department of Transportation Carson City NV 64 Daniel Doenges ddoenges@rtvashoe.com Regional Transportation Commission of Washoe County Reno NV 65 Graham Dollarhide gdollarhide@rtcwashoe.com Regional Transportation Commission of Washoe County reno NV 66 Jenna Dykes jdykes@lyon-county org Lyon County Human Services Silver Springs NV 67 Sherry Ely-Mendes sely-mendes@lipt.nsn.us Pyramid Lake Paiute Tribe Nixon NV 68 Monica Emmeri		•	J				
60 Joe Dibble jdibble@washoecounty.gov Washoe County Health District Reno NV 61 Jonathan Dickinson Jon@sierratt.com Sierra Transportation Technologies Sparks NV 62 Kurt Dietrich dietrichkereno.gov Ctly of Reno Reno NV 63 Brian Dodds btdodds@dot.nv.gov Nevada Department of Transportation Carson City NV 64 Daniel Doenges ddoenges@rtcwashoe.com Regional Transportation Commission of Washoe County Reno NV 65 Graham Dollarhide gdollarhide@rtcwashoe.com Regional Transportation Commission of Washoe County reno NV 66 Jenna Dykes jdykes@lyon-county.org Lyon County Human Services Silver Springs NV 67 Sherry Ely-Mendes sely-mendes@plpt.nsn.us Pyramid Lake Paiute Tribe Nixon NV 68 Monica Emmerich-Choi mchoi@dot.nv.gov Nevada Department of Transportation Carson City NV 69 Gina Espinosa-Salcedo gina.espinosa-salcedo@dot.gov National Highway Traffic Safety Administration, Region 8 Lakewood CO 70 Ryan Espiritu RESPIRTU@BCNV.ORG Boulder City Police Department Boulder City NV 71 Johnny Fong fdes961536@aol.com Reno Fire Department, Retired Sparks NV 72 LaShonn Ford Iford@dot.nv.gov Nevada Department of Transportation Carson City NV 73 Shina Ford ssford@dot.nv.gov Nevada Department of Transportation Carson City NV 74 Fric Ford ericford@ot.nv.gov Nevada Department of Transportation Carson City NV 75 Anthony Francone afrancone@plpt.nsn.us Pyramid Lake Paiute Tribe Nixon NV 76 Darin Franklin darin.franklin@unlv.edu University Police Department, Northern Command Reno NV 77 Shealene French sfrench@eurekacountryn.gov Verada Department of Transportation Reno NV 78 John Galicia jgalicia@police.unr.edu University Police Department, Northern Command Reno NV 79 Pat Gallagher pat.gallagher@parsons.com Parsons Transportation/Nevada TiM Las Vegas NV 79 Pat Gallagher pat.gallagher@parsons.com Parsons Transportation Commission of Washoe County Reno NV 79 Pat Gallagher pat.gallagher@parsons.com Regional Transportation Commission of Washoe County Reno NV							
61 Jonathan Dickinson Jon@sierratt.com Sierra Transportation Technologies Sparks NV 62 Kurt Dietrich dietrichk@reno.gov City of Reno Reno NV 63 Brian Dodds bidods@oton.gov Nevada Department of Transportation Carson City NV 64 Daniel Doenges ddoenges@rtcwashoe.com Regional Transportation Commission of Washoe County Reno NV 65 Graham Dollarhide gdollarhide@rtcwashoe.com Regional Transportation Commission of Washoe County reno NV 66 Jenna Dykes jdykes@lyon-county.org Lyon County Human Services Silver Springs NV 67 Sherry Ely-Mendes sely-mendes@pipt.nsn.us Pyramid Lake Paiute Tribe Nixon NV 68 Monica Emmerich-Choi mchoi@dot.nv.gov Nevada Department of Transportation Carson City NV 69 Gina Espinosa-Salcedo gina espinosa-salcedo@dot.ov National Highway Traffic Safety Administration, Region 8 Lakewood CO			•			<u> </u>	
62 Kurt Dietrich dietrichk@reno.gov City of Reno Reno NV 63 Brian Dodds btdodds@dot.nv.gov Nevada Department of Transportation Carson City NV 64 Daniel Doenges ddoenges@rtcwashoe.com Regional Transportation Commission of Washoe County Reno NV 65 Graham Dollarhide gdollarhide@rtcwashoe.com Regional Transportation Commission of Washoe County reno NV 66 Jenna Dykes jdykes@lyon-county.org Lyon County Human Services Silver Springs NV 67 Sherry Ely-Mendes sely-mendes@plpt.nsn.us Pyramid Lake Paitute Tribe Nixon NV 68 Monica Emmerich-Choi mchoi@dot.nv.gov Nevada Department of Transportation Carson City NV 69 Gina Espinosa-Salcedo gina.espinosa-salcedo@dot.gov National Highway Traffic Safety Administration, Region 8 Lakewood CO 70 Ryan Espiritu RESPIRITU@ECNV.ORG Boulder City Police Department Boulder City NV 71 Johnny Fong fdes961536@aol.com Reno Fire Department, Retired Sparks NV 72 LaShonn Ford Iford@dot.nv.gov Nevada Department of Transportation Carson City NV 73 Shina Ford ssford@dot.nv.gov Nevada Department of Transportation Carson City NV 74 Eric Ford ericford@earthlink.net Wood Rodgers, Inc. Reno NV 75 Anthony Francone afrancone@plpt.nsn.us Pyramid Lake Paitute Tribe Nixon NV 76 Darin Franklin darin.franklin@unlv.edu University Police Las Vegas NV 77 Shealene French sfrench@eurekacountynv.gov Eureka County EMS Eureka NV 78 John Galicia jgalicia@police.unr.edu University Police Department, Northern Command Reno NV 79 Pat Gallagher pat.gallagher@parsons.com Parsons Transportation Iffesaver 81 Don Gibbs donald.d.gibbs2.mil@mail.mil Nevada Army National Guard Safety Carson City NV 82 Jonathan Gleave jgleave@mesquitemv.gov Mesquite Police Department 84 Mesquite NV							
63 Brian Dodds btdodds@dot.nv.gov Nevada Department of Transportation Carson City NV 64 Daniel Doenges ddoenges@rtcwashoe.com Regional Transportation Commission of Washoe County Reno NV 65 Graham Dollarhide gdollarhide@rtcwashoe.com Regional Transportation Commission of Washoe County reno NV 66 Jenna Dykes Jdykes@lyon-county.org Lyon County Human Services Silver Springs NV 67 Sherry Ely-Mendes sely-mendes@plpt.nsn.us Pyramid Lake Paiute Tribe Nixon NV 68 Monica Emmerich-Choi mchoi@dot.nv.gov Nevada Department of Transportation Carson City NV 69 Gina Espiritu RESPIRITU@8CNV.ORG Boulder City Police Department Boulder City NV 70 Ryan Espiritu RESPIRITU@8CNV.ORG Boulder City Police Department Boulder City NV 71 Johnny Fong fdes96153@aol.com Reno Fire Department, Retired Sparks NV						•	
64DanielDoengesddoenges@rtcwashoe.comRegional Transportation Commission of Washoe CountyRenoNV65GrahamDollarhidegdollarhide@rtcwashoe.comRegional Transportation Commission of Washoe CountyrenoNV66JennaDykesjdykes@lyon-county.orgLyon County Human ServicesSilver SpringsNV67SherryEly-Mendessely-mendes@plpt.nsn.usPyramid Lake Palute TribeNixonNV68MonicaEmmerich-Choimchoi@dot.nv.govNevada Department of TransportationCarson CityNV69GinaEspinosa-Salcedogina.espinosa-salcedo@dot.govNational Highway Traffic Safety Administration, Region 8LakewoodCO70RyanEspirituRESPIRITU@BCNV.ORGBoulder City Police DepartmentBoulder CityNV71JohnnyFongfdes961536@aol.comReno Fire Department, RetiredSparksNV72LaShonnFordIford@dot.nv.govNevada Department of TransportationCarson CityNV73ShinaFordssford@dot.nv.govNevada Department of TransportationCarson CityNV74EricFordericford@earthlink.netWood Rodgers, Inc.RenoNV75AnthonyFranconeafrancone@plpt.nsn.usPyramid Lake Paiute TribeNixonNV76DarinFranklindarin.franklin@unlv.eduUniversity PoliceLas VegasNV77ShealeneFrenchsfrench@urekacount				•			
65GrahamDollarhidegdollarhide@rtcwashoe.comRegional Transportation Commission of Washoe CountyrenoNV66JennaDykesjdykes@lyon-county.orgLyon County Human ServicesSilver SpringsNV67SherryEly-Mendessely-mendes@plpt.nsn.usPyramid Lake Paiute TribeNixonNV68MonicaEmmerich-Choimchoi@dot.nv.govNevada Department of TransportationCarson CityNV69GinaEspinosa-Salcedogina.espinosa-salcedo@dot.govNational Highway Traffic Safety Administration, Region 8LakewoodCO70RyanEspirituRESPIRITU@BCNV.ORGBoulder City Police DepartmentBoulder CityNV71JohnnyFongfdes961536@aol.comReno Fire Department, RetiredSparksNV72LaShonnFondIford@dot.nv.govNevada Department of TransportationCarson CityNV73ShinaFordssford@dot.nv.govNevada Department of TransportationCarson CityNV74EricFordericford@earthlink.netWood Rodgers, Inc.RenoNV75AnthonyFranconeafrancone@plpt.nsn.usPyramid Lake Paiute TribeNixonNV76DarinFranklindarin.franklin@unlv.eduUniversity PoliceLas VegasNV78JohnGaliciajgalicia@police.unr.eduUniversity Police Department, Northern CommandRenoNV79PatGallagherpat.gallagher@parsons.com<							
66JennaDykesjdykes@lyon-county.orgLyon County Human ServicesSilver SpringsNV67SherryEly-Mendessely-mendes@plpt.nsn.usPyramid Lake Paiute TribeNixonNV68MonicaEmmerich-Choimchoi@dot.nv.govNevada Department of TransportationCarson CityNV69GinaEspinosa-Salcedogina.espinosa-salcedo@dot.govNational Highway Traffic Safety Administration, Region 8LakewoodCO70RyanEspirituRESPIRITU@BCNV.ORGBoulder City Police DepartmentBoulder CityNV71JohnnyFongfdes961536@aol.comReno Fire Department, RetiredSparksNV72LaShonnFordIford@dot.nv.govNevada Department of TransportationCarson CityNV73ShinaFordssford@dot.nv.govNevada Department of TransportationCarson CityNV74EricFordericford@earthlink.netWood Rodgers, Inc.RenoNV75AnthonyFranconeafrancone@plpt.nsn.usPyramid Lake Paiute TribeNixonNV76DarinFranklindarin.franklin@unlv.eduUniversity PoliceLas VegasNV77ShealeneFrenchsfrench@eurekacountynv.govEureka County EMSEurekaNV79PatGallagherpat.gallagher@parsons.comParsons Transportation/Nevada TIMLas VegasNV80RichardGentrich@railware.orgNevada Army National Guard Safety<							
67 Sherry Ely-Mendes sely-mendes@plpt.nsn.us Pyramid Lake Paiute Tribe Nixon NV 68 Monica Emmerich-Choi mchoi@dot.nv.gov Nevada Department of Transportation Carson City NV 69 Gina Espinosa-Salcedo gina.espinosa-salcedo@dot.gov National Highway Traffic Safety Administration, Region 8 Lakewood CO 70 Ryan Espiritu RESPIRITU@BCNV.ORG Boulder City Police Department Boulder City NV 71 Johnny Fong fdes961536@aol.com Reno Fire Department, Retired Sparks NV 72 LaShonn Ford Iford@dot.nv.gov Nevada Department of Transportation Carson City NV 73 Shina Ford ssford@dot.nv.gov Nevada Department of Transportation Carson City NV 74 Eric Ford ericford@earthlink.net Wood Rodgers, Inc. Reno NV 75 Anthony Francone afrancone@plpt.nsn.us Pyramid Lake Paiute Tribe Nixon NV 76 Darin Franklin darin.franklin@unlv.edu University Police Las Vegas NV 77 Shealene French sfrench@eurekacountynv.gov Eureka County EMS Eureka NV 78 John Galicia jgalicia@police.unr.edu University Police Department, Northern Command Reno NV 79 Pat Gallagher pat.gallagher@parsons.com Parsons Transportation/Nevada TIM Las Vegas NV 80 Richard Gent rich@railaware.org Nevada Operation Lifesaver 81 Don Gibbs donald.d.gibbs2.mil@mail.mil Nevada Army National Guard Safety Carson City NV 82 Scott Gibson sgibson@rtcwashoe.com Regional Transportation Commission of Washoe County Reno NV 83 Jonathan Gleave jgleave@mesquitenv.gov Mesquite Police Department							
68 Monica Emmerich-Choi mchoi@dot.nv.gov Nevada Department of Transportation Carson City NV 69 Gina Espinosa-Salcedo gina espinosa-salcedo@dot.gov National Highway Traffic Safety Administration, Region 8 Lakewood CO 70 Ryan Espiritu RESPIRTU@BCNV.ORG Boulder City Police Department Boulder City NV 71 Johnny Fong fdes961536@aol.com Reno Fire Department, Retired Sparks NV 72 LaShonn Ford Iford@dot.nv.gov Nevada Department of Transportation Carson City NV 73 Shina Ford ssford@dot.nv.gov Nevada Department of Transportation Carson City NV 74 Eric Ford ericford@earthlink.net Wood Rodgers, Inc. Reno NV 75 Anthony Francone afrancone@plpt.nsn.us Pyramid Lake Palute Tribe Nixon NV 76 Darin Franklin darin.franklin@unlv.edu University Police 1 Las Vegas NV 77 Shealene French sfrench@urekacountynv.gov Eureka County EMS Eureka NV 78 John Galicia jgalicia@police.unr.edu University Police Department, Northern Command Reno NV 79 Pat Gallagher pat gallagher@parsons.com Parsons Transportation/Nevada TIM Las Vegas NV 80 Richard Gent rich@railaware.org Nevada Operation Lifesaver 81 Don Gibbs donald.d.gibbs2.mil@mail.mil Nevada Army National Guard Safety Carson City NV 82 Scott Gibson sgibson@rtcwashoe.com Regional Transportation of Washoe County Reno NV 83 Jonathan Gleave jgleave@mesquitenv.gov Mesquite Police Department 8 Mesquite NV							
69 Gina Espinosa-Salcedo gina.espinosa-salcedo@dot.gov National Highway Traffic Safety Administration, Region 8 Lakewood CO 70 Ryan Espiritu RESPIRITU@BCNV.ORG Boulder City Police Department Boulder City NV 71 Johnny Fong fdes961536@aol.com Reno Fire Department, Retired Sparks NV 72 LaShonn Ford Iford@dot.nv.gov Nevada Department of Transportation Carson City NV 73 Shina Ford ssford@dot.nv.gov Nevada Department of Transportation Carson City NV 74 Eric Ford ericford@earthlink.net Wood Rodgers, Inc. Reno NV 75 Anthony Francone afrancone@plpt.nsn.us Pyramid Lake Paiute Tribe Nixon NV 76 Darin Franklin darin.franklin@unlv.edu University Police Las Vegas NV 77 Shealene French sfrench@eurekacountynv.gov Eureka County EMS Eureka NV 78 John Galicia jgalicia@police.unr.edu University Police Department, Northern Command Reno NV 79 Pat Gallagher pat.gallagher@parsons.com Parsons Transportation/Nevada TIM Las Vegas NV 80 Richard Gent rich@railaware.org Nevada Operation Lifesaver 81 Don Gibbs donald.d.gibbs2.mil@mail.mil Nevada Army National Guard Safety Carson City NV 82 Scott Gibson sgibson@rtcwashoe.com Regional Transportation Commission of Washoe County Reno NV 83 Jonathan Gleave jgleave@mesquitenv.gov Mesquite Police Department		•		• • • • • • • • • • • • • • • • • • • •			
70RyanEspirituRESPIRITU@BCNV.ORGBoulder City Police DepartmentBoulder CityNV71JohnnyFongfdes961536@aol.comReno Fire Department, RetiredSparksNV72LaShonnFordIford@dot.nv.govNevada Department of TransportationCarson CityNV73ShinaFordssford@dot.nv.govNevada Department of TransportationCarson CityNV74EricFordericford@earthlink.netWood Rodgers, Inc.RenoNV75AnthonyFranconeafrancone@plpt.nsn.usPyramid Lake Paiute TribeNixonNV76DarinFranklindarin.franklin@unlv.eduUniversity PoliceLas VegasNV77ShealeneFrenchsfrench@eurekacountynv.govEureka County EMSEurekaNV78JohnGaliciajgalicia@police.unr.eduUniversity Police Department, Northern CommandRenoNV79PatGallagherpat.gallagher@parsons.comParsons Transportation/Nevada TIMLas VegasNV80RichardGentrich@railaware.orgNevada Operation Lifesaver81DonGibbsdonald.d.gibbs2.mil@mail.milNevada Army National Guard SafetyCarson CityNV82ScottGibsonsgibson@rtcwashoe.comRegional Transportation Commission of Washoe CountyRenoNV83JonathanGleavejgleave@mesquitenv.govMesquite Police DepartmentMesquite Police DepartmentNV <td></td> <td></td> <td></td> <td></td> <td></td> <td></td> <td></td>							
71 Johnny Fong fdes961536@aol.com Reno Fire Department, Retired Sparks NV 72 LaShonn Ford Iford@dot.nv.gov Nevada Department of Transportation Carson City NV 73 Shina Ford ssford@dot.nv.gov Nevada Department of Transportation Carson City NV 74 Eric Ford ericford@earthlink.net Wood Rodgers, Inc. Reno NV 75 Anthony Francone afrancone@plpt.nsn.us Pyramid Lake Paiute Tribe Nixon NV 76 Darin Franklin darin.franklin@unlv.edu University Police Las Vegas NV 77 Shealene French sfrench@eurekacountynv.gov Eureka County EMS Eureka NV 78 John Galicia jgalicia@police.unr.edu University Police Department, Northern Command Reno NV 79 Pat Gallagher pat.gallagher@parsons.com Parsons Transportation/Nevada TIM Las Vegas NV 80 Richard Gent rich@railaware.org Nevada Operation Lifesaver 81 Don Gibbs donald.d.gibbs2.mil@mail.mil Nevada Army National Guard Safety Carson City NV 82 Scott Gibson sgibson@rtcwashoe.com Regional Transportation Commission of Washoe County Reno NV 83 Jonathan Gleave jgleave@mesquitenv.gov Mesquite Police Department			•				
72LaShonnFordIford@dot.nv.govNevada Department of TransportationCarson CityNV73ShinaFordssford@dot.nv.govNevada Department of TransportationCarson CityNV74EricFordericford@earthlink.netWood Rodgers, Inc.RenoNV75AnthonyFranconeafrancone@plpt.nsn.usPyramid Lake Paiute TribeNixonNV76DarinFranklindarin.franklin@unlv.eduUniversity PoliceLas VegasNV77ShealeneFrenchsfrench@eurekacountynv.govEureka County EMSEurekaNV78JohnGaliciajgalicia@police.unr.eduUniversity Police Department, Northern CommandRenoNV79PatGallagherpat.gallagher@parsons.comParsons Transportation/Nevada TIMLas VegasNV80RichardGentrich@railaware.orgNevada Operation Lifesaver81DonGibbsdonald.d.gibbs2.mil@mail.milNevada Army National Guard SafetyCarson CityNV82ScottGibsonsgibson@rtcwashoe.comRegional Transportation Commission of Washoe CountyRenoNV83JonathanGleavejgleave@mesquitenv.govMesquite Police DepartmentMesquiteNV			•				
Ford ssford@dot.nv.gov Nevada Department of Transportation Carson City NV Fric Ford ericford@earthlink.net Wood Rodgers, Inc. Reno NV Anthony Francone afrancone@plpt.nsn.us Pyramid Lake Paiute Tribe Nixon NV Darin Franklin darin.franklin@unlv.edu University Police Las Vegas NV French sfrench@eurekacountynv.gov Eureka County EMS Eureka NV Shealene French sfrench@eurekacountynv.gov Eureka County EMS Eureka NV Alphn Galicia jgalicia@police.unr.edu University Police Department, Northern Command Reno NV All Gallagher pat.gallagher@parsons.com Parsons Transportation/Nevada TIM Las Vegas NV Richard Gent rich@railaware.org Nevada Operation Lifesaver Bl Don Gibbs donald.d.gibbs2.mil@mail.mil Nevada Army National Guard Safety Carson City NV Scott Gibson sgibson@rtcwashoe.com Regional Transportation Commission of Washoe County Reno NV Mesquite Police Department Mesquite NV					· · · · · · · · · · · · · · · · · · ·		
74 Eric Ford ericford@earthlink.net Wood Rodgers, Inc. Reno NV 75 Anthony Francone afrancone@plpt.nsn.us Pyramid Lake Paiute Tribe Nixon NV 76 Darin Franklin darin.franklin@unlv.edu University Police Las Vegas NV 77 Shealene French sfrench@eurekacountynv.gov Eureka County EMS Eureka NV 78 John Galicia jgalicia@police.unr.edu University Police Department, Northern Command Reno NV 79 Pat Gallagher pat.gallagher@parsons.com Parsons Transportation/Nevada TIM Las Vegas NV 80 Richard Gent rich@railaware.org Nevada Operation Lifesaver 81 Don Gibbs donald.d.gibbs2.mil@mail.mil Nevada Army National Guard Safety Carson City NV 82 Scott Gibson sgibson@rtcwashoe.com Regional Transportation Commission of Washoe County Reno NV 83 Jonathan Gleave jgleave@mesquitenv.gov Mesquite Police Department Mesquite NV						<u> </u>	
75 Anthony Francone afrancone@plpt.nsn.us Pyramid Lake Paiute Tribe Nixon NV 76 Darin Franklin darin.franklin@unlv.edu University Police Las Vegas NV 77 Shealene French sfrench@eurekacountynv.gov Eureka County EMS Eureka NV 78 John Galicia jgalicia@police.unr.edu University Police Department, Northern Command Reno NV 79 Pat Gallagher pat.gallagher@parsons.com Parsons Transportation/Nevada TIM Las Vegas NV 80 Richard Gent rich@railaware.org Nevada Operation Lifesaver 81 Don Gibbs donald.d.gibbs2.mil@mail.mil Nevada Army National Guard Safety Carson City NV 82 Scott Gibson sgibson@rtcwashoe.com Regional Transportation Commission of Washoe County Reno NV 83 Jonathan Gleave jgleave@mesquitenv.gov Mesquite Police Department Mesquite NV				•	· · · · · · · · · · · · · · · · · · ·		
76DarinFranklindarin.franklin@unlv.eduUniversity PoliceLas VegasNV77ShealeneFrenchsfrench@eurekacountynv.govEureka County EMSEurekaNV78JohnGaliciajgalicia@police.unr.eduUniversity Police Department, Northern CommandRenoNV79PatGallagherpat.gallagher@parsons.comParsons Transportation/Nevada TIMLas VegasNV80RichardGentrich@railaware.orgNevada Operation Lifesaver81DonGibbsdonald.d.gibbs2.mil@mail.milNevada Army National Guard SafetyCarson CityNV82ScottGibsonsgibson@rtcwashoe.comRegional Transportation Commission of Washoe CountyRenoNV83JonathanGleavejgleave@mesquitenv.govMesquite Police DepartmentMesquiteNV							
77ShealeneFrenchsfrench@eurekacountynv.govEureka County EMSEurekaNV78JohnGaliciajgalicia@police.unr.eduUniversity Police Department, Northern CommandRenoNV79PatGallagherpat.gallagher@parsons.comParsons Transportation/Nevada TIMLas VegasNV80RichardGentrich@railaware.orgNevada Operation Lifesaver81DonGibbsdonald.d.gibbs2.mil@mail.milNevada Army National Guard SafetyCarson CityNV82ScottGibsonsgibson@rtcwashoe.comRegional Transportation Commission of Washoe CountyRenoNV83JonathanGleavejgleave@mesquitenv.govMesquite Police DepartmentMesquiteNV				• • • • • • • • • • • • • • • • • • • •			
78JohnGaliciajgalicia@police.unr.eduUniversity Police Department, Northern CommandRenoNV79PatGallagherpat.gallagher@parsons.comParsons Transportation/Nevada TIMLas VegasNV80RichardGentrich@railaware.orgNevada Operation Lifesaver81DonGibbsdonald.d.gibbs2.mil@mail.milNevada Army National Guard SafetyCarson CityNV82ScottGibsonsgibson@rtcwashoe.comRegional Transportation Commission of Washoe CountyRenoNV83JonathanGleavejgleave@mesquitenv.govMesquite Police DepartmentMesquiteNV					•		
79PatGallagherpat.gallagher@parsons.comParsons Transportation/Nevada TIMLas VegasNV80RichardGentrich@railaware.orgNevada Operation Lifesaver81DonGibbsdonald.d.gibbs2.mil@mail.milNevada Army National Guard SafetyCarson CityNV82ScottGibsonsgibson@rtcwashoe.comRegional Transportation Commission of Washoe CountyRenoNV83JonathanGleavejgleave@mesquitenv.govMesquite Police DepartmentMesquiteNV							
80RichardGentrich@railaware.orgNevada Operation Lifesaver81DonGibbsdonald.d.gibbs2.mil@mail.milNevada Army National Guard SafetyCarson CityNV82ScottGibsonsgibson@rtcwashoe.comRegional Transportation Commission of Washoe CountyRenoNV83JonathanGleavejgleave@mesquitenv.govMesquite Police DepartmentMesquiteNV							
81DonGibbsdonald.d.gibbs2.mil@mail.milNevada Army National Guard SafetyCarson CityNV82ScottGibsonsgibson@rtcwashoe.comRegional Transportation Commission of Washoe CountyRenoNV83JonathanGleavejgleave@mesquitenv.govMesquite Police DepartmentMesquiteNV						Las Vegas	NV
82ScottGibsonsgibson@rtcwashoe.comRegional Transportation Commission of Washoe CountyRenoNV83JonathanGleavejgleave@mesquitenv.govMesquite Police DepartmentMesquiteNV						0 0'1	ND/
83 Jonathan Gleave jgleave@mesquitenv.gov Mesquite Police Department Mesquite NV							
70 1 0 1							
84 Jace Gledhill jgledhill@dot.nv.gov Nevada Department of Transportation Sparks NV					•	•	
	84	Jace	Gledhill	jgledhill@dot.nv.gov	Nevada Department of Transportation	Sparks	NV

85	Dan	Gordon	dgordon@dps.state.nv.us	Nevada State Police - Highway Patrol	Reno	NV
86	Jeff	Graham	jeffrey.graham@dot.nv.gov	Nevada Department of Transportation	Reno	NV
87	Andrew	Granata	agranata@dps.state.nv.us	Nevada State Police - Highway Patrol	Reno	NV
88	David	Greif	dgreif@dot.nv.gov	Nevada Department of Transportation	Carson City	NV
89	Lia	Grimaldi	agrimaldi@lasvegasnevada.gov	City of Las Vegas	Las Vegas	NV
90	Jennifer	Grube	grubejl@nv.ccsd.net	Clark County School District Safe Routes to School	Las Vegas	NV
91	Laura	Gryder	Laura.Gryder@unlv.edu	Kirk Kerkorian School of Medicine at UNLV	Las Vegas	NV
92	Brandon	Gudmunson	bgudmunson@dot.nv.gov	Nevada Department of Transportation	Tonopah	NV
93	Leah	Guevara	leah@evfs.org	East Valley Family Services	Las Vegas	NV
94	Keith	Habig	habigkr@nv.ccsd.net	Clark County School District Police Dept	Henderson	NV
95	lan	Ham	IHAM@BCNV.ORG	Boulder City Police Department	Henderson	NV
96	Todd	Hartline	thartline@dps.state.nv.us	Nevada Dept of Public Safety - Office of Traffic Safety	Carson City	NV
97	Michelle	Hawvichorst	mgriffin@dot.nv.gov	Nevada Department of Transportation	Sparks	NV
98	David	Henry	david.s.henry9.mil@army.mil	Nevada Army National Guard	Carson City	NV
99	Juan	Hernandez	jchernandez@dot.nv.gov	Nevada Department of Transportation	Carson City	NV
100	Tanya	Hernandez	thernandez@rsic.org	Reno-Sparks Indian Colony	Reno	NV
101	Jake	Hickman	hickmanj@cityofnorthlasvegas.com	North Las Vegas Police Department	Las Vegas	NV
102	Rita	Hill	rita.hill@dot.gov	National Highway Traffic Safety Administration, Region 8	Lakewood	CO
103	Carol	Hill	chill968@aol.com	Washoe County Sheriff Rail Auxiliary Team	Reno	NV
104	Mark	Hill	mhill@washoecounty.gov	Washoe County Juvenile Services	Reno	NV
105	Alexis	Hill	ahill@washoecounty.gov	Washoe County Commissioner		
106	Matthew	Hinkel	mhinkel@dot.nv.gov	Nevada Department of Transportation	Carson City	NV
107	Alan	Hollingsworth	HollingsworthA@reno.gov	Reno Police Department-Traffic	Reno	NV
108	Robert	Honea	rhonea@dps.state.nv.us	Nevada Dept of Public Safety - Office of Traffic Safety	Las Vegas	NV
109	Hoang	Hong	hoang.hong@c-agroup.com	CA Group Inc.	Reno	NV
110	Sierra	Hooft	sierrahooft@unr.edu	University Police Department, Northern Command	Reno	NV
111	Jeff	Howell	jhowell@dps.state.nv.us	Nevada State Police - Highway Patrol	Elko	NV
112	Glen	Hughes	glen.hughes@cityofhenderson.com	Henderson Police Department	Henderson	NV
113	Frank	Hunewill	fhunewill@lyon-county.org	Lyon County Sheriff's Office	Yerington	NV
114	David	Hutchinson	hutchinsond@reno.gov	City of Reno	Reno	NV
115	Shyle	Irigoin	sirigoin@nvcourts.nv.gov	Supreme Court of Nevada- AOC	Carson City	NV
116	Arafin	Islam	islamk3@unlv.nevada.edu	University of Nevada, Las Vegas	Las Vegas	NV
117	Jennifer	Iveson	Jennifer.lveson@washoeschools.net	Washoe County School District Safe Routes to School	Reno	NV
118	Sonia	Jacinto Acosta	sjacintoacosta@dot.nv.gov	Nevada Department of Transportation	Carson City	NV
119	Rooke	Jackson	rjackson@benesch.com	Benesch	Fort Worth	TX
120	Tamrah	Jackson	tljackson@dps.state.nv.us	Nevada State Police	Reno	NV
121	Albert	Jacquez	ajacquez@dot.nv.gov	Nevada Department of Transportation	Carson City	NV
122	Ram	Jagannathan	RAMANUJAN.JAGANNATHAN@ATKINSGLO	E Atkins E Atkins	McLean	VA
123	Jorden	Kaczmarek	jkaczmarek@dot.nv.gov	Nevada Department of Transportation	Carson City	NV
124	Kassady	Kale	kassady@carson-family.org	Ron Wood Family Resource Center	Carson City	NV
125	Rebecca	Kapuler	rebecca.kapuler@dot.nv.gov	Nevada Department of Transportation	Carson City	NV
126	Shabnam	Karambakhsh	skarambakhsh@dot.nv.gov	Nevada Department of Transportation	Carson City	NV
127	Christina	Karanikolas	ckaranikolas@lasvegasnevada.gov	City of Las Vegas	Las Vegas	NV

			mikokees@gmail.com	Point of Impact	Gardnerville	NV
	Dale	Keller	dkeller@rtcwashoe.com	Regional Transportation Commission of Washoe County	Reno	NV
130 J	Jenica	Keller	jkeller@dot.nv.gov	Nevada Department of Transportation	Carson City	NV
	Kurt	Kendro	Kurt.Kendro@parsons.com	Parsons/Hawaii Freeway Service Patrol	Aiea	HI
	Susan	Kildoo	susan.kildoo@parsons.com	Parsons Transportation Group	Las Vegas	NV
	Jennifer	King	out a market of participation.	Nevada State Bank		
	Paul	Kluever	pkluever@dot.nv.gov	Nevada Department of Transportation	Reno	NV
	Lisa	Kordonowy	Imkordonowy@dot.nv.gov	Nevada Department of Transportation	Carson City	NV
	Adrea	Korthase	adreak@judges.org	National Judicial College	Reno	NV
	Carrie	Krupp	clkrupp@dps.state.nv.us	Nevada Dept of Public Safety - Office of Traffic Safety	Carson City	NV
	Deborah	Kuhls	deborah.kuhls@unlv.edu	Kirk Kerkorian School of Medicine at UNLV	Las Vegas	NV
	Nancy	Laffey	nlaffey@appliedpavement.com	Nevada Local Technical Assistance Program	Reno	NV
	Rebecca	Lara	rebecca.lara@madd.org	Mothers Against Drunk Driving	Las Vegas	NV
	Kevin	Larsen	kdlarsen@utah.gov	Utah DPS/ Highway Safety Office	Taylorsville	UT
	Michael	Lawton	LawtonM@reno.gov	Reno Police Department	Reno	NV
	Lindsey	Lee	leeli@clarkcountycourts.us	Eighth Judicial District Court	Las Vegas	NV
	Erik	Lee	elee@dps.state.nv.us	Nevada State Police - Highway Patrol	Reno	NV
	Rebeca	Lefler	rlefler@gmail.com	Nevada Department of Transportation	Las Vegas	NV
		Lewis	•		-	NV
	Teri		tlewis@dot.nv.gov	Nevada Department of Transportation	Las Vegas	
	Cesar	Lopez	clopez@woodrodgers.com	Wood Rodgers, Inc.	Las Vegas	NV
	Christopher	Lourenco	lourec@nv.ccsd.net	Clark County School District Police Department	Henderson	NV
	Kenneth	Lowell	klowell@dps.state.nv.us	Nevada State Police - Highway Patrol	Elko	NV
	Bob	Madewell	Rmadewell@dot.nv.gov	Nevada Department of Transportation	Carson City	NV
	Kevin	Malone	kmalone@dmv.nv.gov	Nevada Department of Motor Vehicles	Henderson	NV
	Diana	Maragakis	diana.maragakis@parsons.com	Parsons	Denver	CO
	Nellie	Martinez	nmartinez@remsa-cf.com	Remsa Health	Reno	NV
	Rebecca	Martinez	rmartinez@lyon-county.org	Lyon County Sheriff's Office	Yerington	NV
	Susan	Martinovich	msmartinovich@hntb.com	HNTB	Las Vegas	NV
	Judith	Mata	jmata@dps.state.nv.us	Nevada Dept of Public Safety - Office of Traffic Safety	Las Vegas	NV
	Meg	Matta	m.matta@dps.state.nv.us	Nevada Dept of Public Safety - Office of Traffic Safety	Carson City	NV
	Bertille		bertille.mavegamtango@unlv.edu	University of Nevada, Las Vegas	Las Vegas	NV
	Kevin	Maxwell	kmaxwell@dot.nv.gov	Nevada Department of Transportation	Carson City	NV
	Tiffani	May Noel	tmay@dps.state.nv.us	Nevada Dept of Public Safety - Office of Traffic Safety	Las Vegas	NV
	Rick	Mazzoni	rjmazzmgr@yahoo.com	Double R Driving School	Sparks	NV
	Justin	McDonald	jmcdonald@dps.state.nv.us	Office of Traffic Safety, Nevada Rider	Carson City	NV
	John	McFaddin				
	Sherri	McGee	smcgee@dot.nv.gov	Nevada Department of Transportation	Carson City	NV
165 F	Ryan	McInerney	rmcinerney@dot.nv.gov	Nevada Department of Transportation	Las Vegas	NV
	Taylor	Michaels	taylor.michaels@kimley-horn.com	Kimley-Horn	Seattle	WA
167 (CH	Miller				
168 [Debra	Miller	d.miller@dps.state.nv.us	Nevada Dept of Public Safety - Office of Traffic Safety	Carson City	NV
169 J	James	Mischler	james.mischler@c-agroup.com	CA Group Inc.	Las Vegas	NV
	Jorge	Montano	jorge.montano-figueroa@renown.org	Renown Health	Reno	NV

171	Michael	Montero	mikemontero@hcdcnv.com	Sixth Judicial District Court - Nevada	Winnemucca	NV
172	Matt	Moore	MooreM@reno.gov	Reno Police Department	Reno	NV
173	Paula	Morgan	paula.morgan@ihs.gov	Indian Health Service	Fort Duchesne	UT
174	Johnean	Morrison	ijmorrison@dps.state.nv.us	Nevada Dept of Public Safety - Office of Traffic Safety	Carson City	NV
175	Rhonda	Motley	RHONDA.MOTLEY@DOT.GOV	Federal Highway Administration	Carson City	NV
176	Desmond	Muir	dmuir@dot.nv.gov	Nevada Department of Transportation	Carson City	NV
177	Eric	Murphy	emurphy@co.nye.nv.us	Nye County Sheriff's office	Pahrump	NV
178	Monica	Myles	mmyles@nvdonor.org	Nevada Donor Network	Reno	NV
179	Paul	Nelson	pnelson@rtcwashoe.com	Regional Transportation Commission of Washoe County	Reno	NV
180	Bardia	Nezhati	bnezhati@parametrix.com	Parametrix	Las Vegas	NV
181	Adam	Nicholson	anicholson@pershingcountynv.gov	Pershing County Sheriff's Office	Lovelock	NV
182	Karl	Nieberlein	karl.nieberlein@tylertech.com	Tyler Technologies	Plano	TX
183	Robert	Nivarel	rnivarel@dps.state.nv.us	Nevada State Police - Highway Patrol	Reno	NV
184	Chris	Noel	Christophernoel12@gmail.com	Lockheed	Las Vegas	NV
185	Nick	Nordyke	nnordyke@dps.state.nv.us	Nevada Dept of Public Safety - Office of Traffic Safety	Carson City	NV
186	Kelly	Norman	knorman@carson.org	Carson City Public Works/CAMPO	Carson City	NV
187	Jennette	Oakes	joakes@eurekacountynv.gov	Eureka County EMS	Crescent Valley	NV
188	Molly	O'Brien	molly.obrien@kimley-horn.com	Kimley-Horn	Reno	NV
189	Kelly	Officer	kelly.j.officer@oregon.gov	Oregon Criminal Justice Commission		
190	Kelly	Orr	kelly.ttcreno@gmail.com	The Tow Truck Company	Reno	NV
191	Mallory	Otto	Mallory.otto@dot.nv.gov	Nevada Department of Transportation	Carson City	NV
192	Andy	Overson	aoverson@whitepinecountynv.gov	White Pine County Sheriff's Office	Ely	NV
193	Curtis	Palmer	cpalmer@dps.state.nv.us	Department of Public Safety, Director's Office	Carson City	NV
194	Robbie	Pape	rcpape@washoeschools.net	Washoe County School District	Reno	NV
195	Venu	Parimi	venu.parimi@atkinsglobal.com	Atkins	Henderson	NV
196	Jay	Park	jee.park@unlv.edu	University of Nevada, Las Vegas	Las Vegas	NV
197	Seri	Park	serip@unr.edu	University of Nevada, Reno	Reno	NV
198	Angela	Parsons	aparsons@dot.nv.gov	Nevada Department of Transportation	Las Vegas	NV
199	Shawn	Paterson	spaterson@dot.nv.gov	Nevada Department of Transportation	Carson City	NV
200	Tiffany	Patrick	tiffany.patrick@kimley-horn.com	Kimley-Horn	Reno	NV
201	Amanda	Pearson	amanda.pearson@clarkcountynv.gov	Las Vegas Justice Court	Las Vegas	NV
202	Scott	Pearson	region8jol@gmail.com	Region 8 Judicial Outreach Liaison	•	
203	Sheila	Perez	sperez@pershingcountynv.gov	Pershing County Sheriff's Office	Lovelock	NV
204	Kim	Peters	kim.peters@parsons.com	Parsons	Huntington Beach	CA
205	Danja	Petro	dpetro@dot.nv.gov	Nevada Department of Transportation	Las Vegas	NV
206	Catherine	Petro	cpetro@westwendovercity.com	West Wendover Police Department	West Wendover	NV
207	Robert	Plant	Robert@NetMailSlot.com	Nevada Dept of Public Safety - Office of Traffic Safety	Carson City	NV
208	Ку	Plaskon	ky@nevada.unr.edu	Truckee Meadows Bicycle Alliance	Reno	NV
209	Ricardo	Pomales	ricardo.pomales@dot.gov	Federal Highway Administration	Carson City	NV
210	Jackie	Poole	jackie.poole@madd.org	Mothers Against Drunk Driving	Las Vegas	NV
211	William	Porter	william.porter@unlv.edu	University of Nevada, Las Vegas	Las Vegas	NV
212	Marlaina	Porter	marlaina@nyecc.org	NyECC	Pahrump	NV
213	Matthew	Potts	pottsm46@gmail.com	Nevada Rider/ Renown Health	Reno	NV
			,			

214	Jenny	Price	jenny.price@dot.nv.gov	Nevada Department Of Transportation	Elko	NV
215	Jae	Pullen	jpullen@dot.nv.gov	Nevada Department of Transportation	Carson City	NV
216	Matthew	Raker	mraker@cityofsparks.us	Sparks Police Department	Sparks	NV
217	Marc	Ramirez	mramirez@dot.nv.gov	Nevada Department of Transportation	Carson City	NV
218	Julie	Redmond	jredmond@lyon-county.org		Yerington	NV
219	Barbra	Reid	BReid@dot.nv.gov	Nevada Department of Transportation/Financial Management		NV
220	Paul	Reidel	RiedelP@reno.gov	Reno Police Department	Reno	NV
221	Matt	Reudelhuber	matthew.reudelhuber@roadsafetraffic.com		Verdi	NV
222	Josh	Rhein	jrhein@parks.nv.gov	Nevada State Parks	Carson City	NV
223		Rigdon	grigdon@dps.state.nv.us	Nevada State Police - Highway Patrol	Reno	NV
224		Robinson	srobinson@lasvegasnevada.gov		Las Vegas	NV
225	Robin	Robinson	Robin@t3c.us	Tier 3 Consulting	Loveland	CO
226		Roock	philroock@sbcglobal.net	Nevada Rider	Incline Village	NV
227	Sondra	Rosenberg	srosenberg@dot.nv.gov	Nevada Department of Transportation	Carson City	NV
228	Jess	Rosner	jess@nyecc.org	·	Tonopah	NV
229	Tony	Roth	nroth@dps.state.nv.us	Nevada State Police - Highway Patrol	Reno	NV
230	Fred	Sakai	fsak@pacbell.net	Washoe County CERT	Virginia City	NV
231	Laurie	Sanders	Laurie.Sanders@csn.edu	College of Southern Nevada	Las Vegas	NV
232	Michelle	Sanders	michelle.sanders888@gmail.com	NeuroRestorative - Reno	Reno	NV
233	Lindsay	Saner	lindsay.saner@kimley-horn.com		Las Vegas	NV
234		Schilling	roschilling@dot.nv.gov	-	Carson City	NV
235	•	Schilling	Lisa.Schilling@atkinsglobal.com	Atkins	Reno	NV
236	Joshua	Schmid	jschmid@trpa.gov	Tahoe Regional Planning Agency	Stateline	NV
237	Carl	Schroeder	mschroeder-dar@att.net	REMSA	Reno	NV
238	Rusty	Scovel	rscovel@cityofsparks.us	Sparks Police Department	Sparks	NV
239	Sean	Sever	ssever@dmv.nv.gov	Nevada Department of Motor Vehicles	Carson City	NV
240	Rachael	Shaw	rshaw@trpa.gov	Tahoe Regional Planning Agency	Stateline	NV
241		Silverman	emily.silverman@parsons.com	Parsons	Denver	CO
242	Scott	Simon	msimon@dps.state.nv.us	Nevada State Police - Highway Patrol	Reno	NV
243		Simpson	nsimpson@dot.nv.gov	Nevada State Folice - Fighway Fattor Nevada Department of Transportation	Carson City	NV
243		Sinclair	sidneyesinclair@yahoo.com	Ferrari-Lund Real Estate	Reno	NV
245		Singleton	becca@communitychestnevada.net	Community Chest, Inc.	Virginia City	NV
245	Kenneth	Siri	ksiri@dot.nv.gov		Tonopah	NV
240	Leah	Sisemore	leah@impactteendrivers.org	Impact Teen Drivers	Sacramento	CA
247	Tara	Smaltz	icane impactice nurvers.org	NDOT	Jaci amento	UA
249	Matt	Smith	msmith@carson.org	Carson City Sheriff's Office	Carson City	NV
250	Casey	Smith	cjsmith@dot.nv.gov	<u> </u>	Carson City	NV
	Kailie		k.sonneville@dps.state.nv.us	Nevada Department of Transportation Nevada Dept of Public Safety - Office of Traffic Safety	Carson City	NV
251 252		Sonneville Soto	•	Humboldt General Hospital		NV
			sotog@hghospital.org	·	Winnemucca	NV
253		Stephens	martin.stephens@ihs.gov	Indian Health Service	Reno	
254	Brian	Stewart	stewartba@cdmsmith.com	CDM Smith	Reno	NV
255	David	Stoddard	d7419s@lvmpd.com	· · · · · · · · · · · · · · · · · · ·	Las Vegas	NV
256	Donna	Stoller	dstoller@washoecounty.gov	Washoe County Juvenile Traffic	Reno	NV

257	Kulo	Ctono	katana@alkaaitumu.co.	City of Ellya Fire Department	Flico	NIV/
257	Kyle	Stone	kstone@elkocitynv.gov	City of Elko Fire Department	Elko	NV
258	Jaime	Stout	jstout@mesquitenv.gov	Mesquite Police Department	Mesquite	NV
259	Robert	Stout	rstout@lyon-county.org	Lyon County Sheriff's Office	Yerington	NV
260	David	Strawn	David.Strawn@parsons.com	Parsons	Las Vegas	NV
261	Martin	Strganac	mstrganac@dot.nv.gov	Nevada Department of Transportation	Las Vegas	NV
262	Emily	Strickler	emily.strickler@unlv.edu	Kirk Kerkorian School of Medicine at UNLV	Las Vegas	NV
263	Kevin	Strozzi	kstrozzi@dot.nv.gov	Nevada Department of Transportation	Tonopah	NV
264	Jason	Stultz	jstultz@dot.nv.gov	Nevada Department of Transportation	Carson City	NV
265	Casey	Sylvester	CSylvester@dot.nv.gov	Nevada Department of Transportation	Carson City	NV
266	Christine	Sylvester	borges.christine@gmail.com	TIM Advocate	Carson City	NV
267	Shawn	Tachovsky	shawn.tachovsky@pss-innovations.com	PSS-Innovations	Cleveland	ОН
268	Belinda	Takhar	belinda@carson-family.org	Ron Wood Family Resource Center	Carson City	NV
269	Katherine	Tallan	katherine.tallan@cjc.oregon.gov	Oregon Criminal Justice Commission		
270	Glen	Taylor	gtaylor@dps.state.nv.us	Nevada Dept of Public Safety - Office of Traffic Safety	Las Vegas	NV
271	Mike	Thiele	m9199t@lvmpd.com	Las Vegas Metropolitan Police Department	Henderson	NV
272	Shara	Thiesen	sthiesen@dot.nv.gov	Nevada Department of Transportation	Carson City	NV
273	Carly	Thom	cthom@lyon-county.org	Lyon County Human Services	Silver Springs	NV
274	Bill	Thomas	bthomas@rtcwashoe.com	Regional Transportation Commission of Washoe County	Reno	NV
275	Mike	Thompson	methompson@unr.edu	University Police Department, Northern Command	Reno	NV
276	Kevin	Tice	ktice@dps.state.nv.us	Nevada Dept of Public Safety - Office of Traffic Safety	Las Vegas	NV
277	Lacey	Tisler	ltisler@dot.nv.gov	Nevada Department of Transportation	Carson City	NV
278	Robert	Tracy	rtracy@dot.nv.gov	Nevada Department of Transportation District II	Reno	NV
279	Jaime	Tuddao	jtuddao@dot.nv.gov	Nevada Department of Transportation	Carson City	NV
280	Colleen	Unterbrink	crunterbrink@dot.nv.gov	Nevada Department of Transportation	Carson City	NV
281	Lindsey	Valdez	lindsey.valdez@madd.org	Mothers Against Drunk Driving	Irving	TX
282	Natasha	Valiska	nvaliska@lyon-county.org	Lyon County Human Services	Silver Springs	NV
283	Pete	Vander Aa	pvanderaa@dps.state.nv.us	Nevada Dept of Public Safety - Office of Traffic Safety	Carson City	NV
284	Laura	Vargo	lvargo@dot.nv.gov	Nevada Department of Transportation	Carson City	NV
285	Naveen	Veeramisti	Naveen.Veeramisti@atkinsglobal.com	Atkins	Henderson	NV
	Xuan		<u> </u>			NV
286		Watsan	xwang@rtcwashoe.com	Regional Transportation Commission of Washoe County	Reno	NV
287	Heather	Watson	heather.safekids@gmail.com	CarSeatSite	Las Vegas	
288	James	Weston	jweston@rtcwashoe.com	Regional Transportation Commission of Washoe County	Reno	NV
289	Brennan	White	Brennan.White@Madd.org	Mothers Against Drunk Driving	Las Vegas	NV
290	Jeff	Wilbrecht	jwilbrecht@rtcwashoe.com	Regional Transportation Commission of Washoe County	Reno	NV
291	Loren	Wilkie	lwilkie@dot.nv.gov	Nevada Department of Transportation	Carson City	NV
292	Marquis	Williams	mwilliams@carson.org	Carson City Public Works	Carson City	NV
293	Matthew	Williams	mwilliams@dot.nv.gov	Nevada Department of Transportation	Carson City	NV
294	Stacy	Wines	swines@elkocitynv.gov	City of Elko Fire Department	Elko	NV
295	Timber	Wood	twood@dot.nv.gov	Nevada Department of Tansportation	Carson City	NV
296	JP	Woyton	JP.WOYTON@PARSONS.COM	Parsons	Las Vegas	NV
297	Нао	Xu	haox@unr.edu	University of Nevada, Reno	Reno	NV
298	Jocene	Yang	zyang@dot.nv.gov	Nevada Department of Transportation	Carson City	NV
299	Christopher	Yarrow	cyarrow@dot.nv.gov	Nevada Department of Transportation	Carson City	NV

300 Peggy	Ygbuhay	PYGBUHAY@UP.COM	Union Pacific Railroad Co.	Roseville	CA
301 Gina	Yorks	like2bike@sbcglobal.net	Nevada Rider	Sparks	NV
302 Thomas	Young-Doyle	tyoung-doyle@dot.nv.gov	Nevada Department of Transportation	Carson City	NV
303 Sami	Yousuf	syousuf@dot.nv.gov	Nevada Department of Transportation	Elko	NV
304 Karim	Yousuf	kyousuf@dot.nv.gov	Nevada Department of Transportation	Elko	NV
305 Bryan	Zink	zinkbe@nv.ccsd.net	Clark County School District Police Department	Henderson	NV
1 Peter	Aiyuk	paiyuk@dot.nv.gov	Nevada Department of Transportation	Carson City	NV
2 Delmo	Andreozzi	dandreozzi@elkocountynv.net	Elko County Comissioner		
3 Chuck	Ayers	ayerschuck55@yahoo.com	Mr. Chuck's Driving Academy	Carson City	NV
4 Jennifer	Baker	jenniferinservice@gmail.com	Performance Engagement Consulting	Sparks	NV
5 Maurice	Bascom	mbascom@dot.nv.gov	Nevada Department of Transportation	Las Vegas	NV
6 Thomas	Baumbach	tom@calnevadatowing.com	Cal-Nevada Towing & Transport, Inc.	Sparks	NV
7 Ashley	Berriochoa	ashleyb@nevadaagc.org	Nevada Chapter AGC	Reno	NV
8 Kwaku	Boakye	kwaku.boakye@arcadis.com	Arcadis, US		
9 Daniela	Botal	botald@clarkcountycourts.us	District Court-Specialty Courts	Las Vegas	NV
10 Eddie	Bowers	ebowers@dps.state.nv.us	Nevada State Police - Highway Patrol	Las Vegas	NV
11 Shane	Burton	burtos2@nv.ccsd.net	Clark County School District Police Department	Henderson	NV
12 Julian	Carmona	jcarmona@storeycounty.org	Storey County	Virginia City	NV
13 Lea	Case	lc@belzcase.com	Belz & Case Government Affairs	Reno	NV
14 SueTing	Chene	sueting@renocollective.com	Truckee Meadows Bicycle Alliance	Reno	NV
15 Shane	Chesney	schesney@ag.nv.gov	Attorney General	Carson City	NV
16 Michele	Chrystal	mchrystal@rtcwashoe.com	Regional Transportation Commission of Washoe County	Reno	NV
17 Tony	Dosen	tdosen@storeycounty.org	Storey County Sheriff's Office	Virginia City	NV
18 Zach	Flowers	zach.flowers@kimley-horn.com	Kimley-Horn	Reno	NV
19 Mark	Forgues	maforgue@up.com	Union Pacific Railroad Co.	Roseville	CA
20 Oscar	Fuentes	ofuentes@dot.nv.gov	Nevada Department of Transportation	Carson City	NV
21 Michael	Fuess	mfuess@dot.nv.gov	Nevada Department of Transportation	Sparks	NV
22 Bryan	Gant	bgant@woodrodgers.com	Wood Rodgers, Inc.	Reno	NV
23 Suvani	Gautam	sgautam@dot.nv.gov	Nevada Department of Transportation	Carson City	NV
24 Mario	Gomez	mgomez@dot.nv.gov	Nevada Department of Transportation	Las Vegas	NV
25 Diego	Gonzalez	dgonzalez@dot.nv.gov	Nevada Department of Transportation	Sparks	NV
26 David	Gordon	dgordon@nvcourts.nv.gov	Nevada Supreme Court	Carson City	NV
27 Dani	Hafeman	dhafeman@dps.state.nv.us	Nevada State Police - Highway Patrol	Carson City	NV
28 Roy	Halliburton	rhalliburton@qdconstruction.com	Q&D Condtruction	Sparks	NV
29 Kimberly	Henderson	kimberly@thetowtruckco.com	The Tow Truck Company	Reno	NV
30 Andrew	Jayankura	ajayankura@rtcwashoe.com	Regional Transportation Commission of Washoe County	Reno	NV
31 Susan	Klekar	susan.klekar@dot.gov	Federal Highway Administration	Carson City	NV
32 KG	Kristen Greenhut	kgreenhut@dot.nv.gov	Nevada Department of Transportation	Carson City	NV
33 Jules	Laprairie	jlaprairie@dps.state.nv.us	Nevada State Police - Highway Patrol	Reno	NV
34 Mayor Ed	Lawson	cboggan@cityofsparks.com	City of Sparks		
35 Jesus	Leanos	beernbikes007@gmail.com	Nevada Rider	Sparks	NV
36 David	Lebaker	dlebaker@dps.state.nv.us	Nevada State Police - Highway Patrol	Reno	NV
37 Natalie	Lieb	nlieb@dot.nv.gov	Nevada Department of Transportation	Carson City	NV

2022 NV Traffic Safety Summit Final Attendance

38 Armando	Limon	ARLimon23@att.net	College of Southern Nevada	Las Vegas	NV
39 Lou	Lorenzo	ny2nv06@hotmail.com		Las Vegas	NV
40 Eric	MacGill	emacgill@dot.nv.gov	Nevada Department of Transportation	Carson City	NV
41 Yesenia	Martinez	ymartinez@dot.nv.gov	Nevada Department of Transportation	Carson City	NV
42 Rob	McLaughlin	rob.mclaughlin@crl.com	Nevada Department of Public Safety - Nevada Rider	Reno	NV
43 Martin	Mleczko	mmleczko@dps.state.nv.us	Nevada State Police - Highway Patrol	Las Vegas	NV
44 Ericka	Mora Campos	emoracampos@nevada.unr.edu	University of Nevada, Reno	Reno	NV
45 Shashi	Nambisan	shashi@unlv.edu	University of Nevada, Las Vegas	Las Vegas	NV
46 Austin	Osborne	aosborne@storeycounty.org	Storey County	Virginia City	NV
47 Laura	Oslund	laura@pacecoalition.org	PACE Coalition	Elko, NV	NV
48 Emily	Paddock	ekgemt@gmail.com	Humboldt General hospital EMS& RESCUE	Winnemucca	NV
49 Ed	Park	epark@rtcwashoe.com	Regional Transportation Commission of Washoe County	Reno	NV
50 Joey	Paskey	jpaskey@lasvegasnevada.gov	City of Las Vegas	Las Vegas	NV
51 Shital	Patel	devonsarina@gmail.com		Las Vegas	NV
52 Cole	Peiffer	colepeiffer@altaplanning.com	Alta Planning + Design	Reno	NV
53 Blaine	Petersen	bpetersen@rtcwasho.com	Regional Transportation Commission of Washoe County	Reno	NV
54 Kenneth	Pinto	pintok@nv.ccsd.net	Clark County School District Police Department	Henderson	NV
55 David	Plisco	dplisco@alltrafficsolutions.com	Traffic Logix	State College	PA
56 Jennifer	Ramirez	Jennifer@carson-family.org	Ron Wood Family Resource Center	Carson City	NV
57 John	Rimington	jrimington@dot.nv.gov	Nevada Department of Transportation	Lund	NV
58 Gary	Smith	gsmith@dps.state.nv.us	Nevada State Police - Highway Patrol	Reno	NV
59 Dave	Solaro	dsolaro@washoecounty.gov	Washoe County	Reno	NV
60 Ramiro	Soukup	rsoukup@lyon-county.org	Lyon County Sheriff's Office	Yerington	NV
61 Candace	Stowell	cstowell@rsic.org	Reno-Sparks Indian Colony	Reno	NV
62 Donna	Trauger	agranolachic@gmail.com	DMG SF INC	Las Vegas	NV
63 Steven	Valdez	sjvaldez@dps.state.nv.us	Nevada State Police - Highway Patrol	Reno	NV
64 Kenyon	Walch	kwalch@lcso-nv.orG	Lincoln County Sheriff's Office	Pioche	NV
65 Alex	Wolfson	wolfsona@reno.gov	City of Reno	Reno	NV

Total Attended Total Did Not Attend 305

65